



20 March 2024 - 4:14PM

Track Rating: Good 4, Weather: Fine, Rail Position: +6m

Section Field Time	es						Overall 1:24.07 (0:14.37)	L1200 1:09.70 (0:11.59)	L1000 0:58.10 (0:12.10)	L800 0:46.01 (0:12.15)	L600 0:33.85 (0:11.35)	L400 0:22.50 (0:11.02)	
Position	#	Horse/Jockey	Barrier	Top Speed [km/h]	Fastest Section	First 400m							Distance Travelled From Winner [m]
1	1	HUZZAH	1	68.1	0:10.82	0:26.41	1:24.07	1:09.25 [7]	0:57.66 [5]	0:45.57 [6]	0:33.41 [6]	0:22.10 [6]	
		Maria Sanson		600-400	400-200		(0:14.82)	(0:11.59)	(0:12.09)	(0:12.16)	(0:11.31)	(0:10.82)	
2	2	LERADO	2	67.4	0:10.96	0:26.18	1:24.11	1:09.53 [4]	0:57.93 [4]	0:45.82 [4]	0:33.71 [4]	0:22.43 [4]	+4
		Joseph Doyle		600-400	400-200		(0:14.57)	(0:11.60)	(0:12.11)	(0:12.11)	(0:11.28)	(0:10.96)	
3	8	VINO VALENTINO	8	68.1	0:10.74	0:26.55	1:24.14	1:09.39 [5]	0:57.59 [7]	0:45.44 [7]	0:33.38 [7]	0:22.12 [7]	+6
		Niranjan Parmar		400-200	400-200		(0:14.75)	(0:11.80)	(0:12.15)	(0:12.06)	(0:11.26)	(0:10.74)	
4	10	LADY MAK	10	66.6	0:11.06	0:26.10	1:24.37	1:09.85 [3]	0:58.27 [3]	0:46.17 [3]	0:34.00 [3]	0:22.71 [3]	+0
		Michael McNab	1	600-400	400-200		(0:14.52)	(0:11.57)	(0:12.10)	(0:12.17)	(0:11.28)	(0:11.06)	
5	7	REGAL WARRIOR	7	66.5	0:11.02	0:25.96	1:24.45	1:10.08 [1]	0:58.49 [1]	0:46.39 [1]	0:34.24 [1]	0:22.89 [1]	-3
		Kelly Myers		400-200	400-200		(0:14.37)	(0:11.59)	(0:12.10)	(0:12.15)	(0:11.35)	(0:11.02)	
6	4	ROCHMIE RAY	4	67.4	0:10.78	0:27.11	1:24.62	1:09.04 [11]	0:57.51 [10]	0:45.49 [10]	0:33.48 [10]	0:22.17 [10]	+2
		Lynsey Satherley		400-200	400-200		(0:15.57)	(0:11.53)	(0:12.02)	(0:12.01)	(0:11.31)	(0:10.78)	
7	5	ASTERIAL	5	69.3	0:10.80	0:26.81	1:24.68	1:09.69 [8]	0:57.87 [9]	0:45.72 [9]	0:33.71 [9]	0:22.30 [9]	+5
		Matthew Cameron		600-400	400-200		(0:14.99)	(0:11.82)	(0:12.15)	(0:12.01)	(0:11.41)	(0:10.80)	
8	11	ROYAL SECRETARIAT	11	67.8	0:10.80	0:27.15	1:24.70	1:09.16 [10]	0:57.55 [11]	0:45.41 [11]	0:33.48 [11]	0:22.22 [11]	+4
		Ace Lawson-Carroll		600-400	400-200		(0:15.54)	(0:11.61)	(0:12.14)	(0:11.93)	(0:11.26)	(0:10.80)	
9	12	PURIFY	12	68.5	0:11.03	0:26.04	1:24.79	1:10.39 [2]	0:58.75 [2]	0:46.63 [2]	0:34.53 [2]	0:23.19 [2]	+3
		Tayla Mitchell		600-400	400-200		(0:14.40)	(0:11.64)	(0:12.12)	(0:12.10)	(0:11.34)	(0:11.03)	
10	3	PILLAR OF SOCIETY	3	66.8	0:11.11	0:26.42	1:24.90	1:10.13 [6]	0:58.48 [6]	0:46.45 [5]	0:34.36 [5]	0:22.93 [5]	+3
		Tegan Abel		400-200	400-200		(0:14.77)	(0:11.65)	(0:12.03)	(0:12.09)	(0:11.43)	(0:11.11)	

Scratched: Orgullo (#9)

Report Created: Wed 20 March 2024 14:59:00 GMT+11 (Note: Timing is based on positional data)

Position in running at each section and finish #

-:--- No data available at this section

Saddle cloth number Background shading for fastest section

NA No data available

[]

shading for fastest section

Page 1/15





20 March 2024 - 4:14PM

Track Rating: Good 4, Weather: Fine, Rail Position: +6m

Section Field Time	es						Overall 1:24.07 (0:14.37)	L1200 1:09.70 (0:11.59)	L1000 0:58.10 (0:12.10)	L800 0:46.01 (0:12.15)	L600 0:33.85 (0:11.35)	L400 0:22.50 (0:11.02)	
Position	#	Horse/Jockey	Barrier	Top Speed [km/h]	Fastest Section	First 400m							Distance Travelled From Winner [m]
11	6	MIRIELLA	6	67.6	0:10.95	0:26.80	1:24.99	1:09.72 [9]	0:58.19 [8]	0:46.14 [8]	0:34.13 [8]	0:22.80 [8]	+0
		Masahiro Hashizume		400-200	400-200		(0:15.27)	(0:11.53)	(0:12.05)	(0:12.01)	(0:11.33)	(0:10.95)	

Scratched: Orgullo (#9)

Report Created: Wed 20 March 2024 14:59:00 GMT+11 (Note: Timing is based on positional data)

#

[] Position in running at each section and finish

-:--- No data available at this section

NA No data available

Background shading for fastest section

Saddle cloth number



Page 2/15





20 March 2024 - 4:14PM

Track Rating: Good 4, Weather: Fine, Rail Position: +6m

Section Field Time	es						L200 0:11.48 (0:11.48)				
Position	#	Horse/Jockey	Barrier	Top Speed [km/h]	Fastest Section	First 400m		Margin			Distance Travelled From Winner [m]
1	1	HUZZAH	1	68.1	0:10.82	0:26.41	0:11.28 [6]	1:24.07			
		Maria Sanson		600-400	400-200		(0:11.28)				
2	2	LERADO	2	67.4	0:10.96	0:26.18	0:11.47 [3]	0.04L			+4
		Joseph Doyle		600-400	400-200	-	(0:11.47)				
3	8	VINO VALENTINO	8	68.1	0:10.74	0:26.55	0:11.38 [5]	0.03L			+6
		Niranjan Parmar		400-200	400-200		(0:11.38)				
4	10	LADY MAK	10	66.6	0:11.06	0:26.10	0:11.65 [4]	0.23L			+0
		Michael McNab		600-400	400-200		(0:11.65)				
5	7	REGAL WARRIOR	7	66.5	0:11.02	0:25.96	0:11.87 [1]	0.08L			-3
		Kelly Myers		400-200	400-200		(0:11.87)				
6	4	ROCHMIE RAY	4	67.4	0:10.78	0:27.11	0:11.39 [10]	0.17L			+2
		Lynsey Satherley		400-200	400-200	_	(0:11.39)				
7	5	ASTERIAL	5	69.3	0:10.80	0:26.81	0:11.50 [9]	0.06L			+5
		Matthew Cameron		600-400	400-200		(0:11.50)				
8	11	ROYAL SECRETARIAT	11	67.8	0:10.80	0:27.15	0:11.42 [11]	0.02L			+4
		Ace Lawson-Carroll		600-400	400-200		(0:11.42)				
9	12	PURIFY	12	68.5	0:11.03	0:26.04	0:12.16 [2]	0.09L			+3
		Tayla Mitchell		600-400	400-200		(0:12.16)				
10	3	PILLAR OF SOCIETY	3	66.8	0:11.11	0:26.42	0:11.82 [7]	0.11L			+3
		Tegan Abel		400-200	400-200		(0:11.82)				

Scratched: Orgullo (#9)

Report Created: Wed 20 March 2024 14:59:00 GMT+11 (Note: Timing is based on positional data)

Position in running at each section and finish #

-:--- No data available at this section

Saddle cloth numberBackground shading for fastest section

NA No data available

[]



Page 3/15





20 March 2024 - 4:14PM

Track Rating: Good 4, Weather: Fine, Rail Position: +6m

Section Field Tim	Field Times 0:11.48 (0:11.48) (0:11.48)												
Position	#	Horse/Jockey	Barrier	Top Speed [km/h]	Fastest Section	First 400m		Margin					Distance Travelled From Winner [m]
11	6	MIRIELLA	6	67.6	0:10.95	0:26.80	0:11.85 [8]	0.09L					+0
		Masahiro Hashizume		400-200	400-200		(0:11.85)						

Scratched: Orgullo (#9)

Report Created: Wed 20 March 2024 14:59:00 GMT+11 (Note: Timing is based on positional data)

#

[] Position in running at each section and finish

-:--- No data available at this section

NA No data available

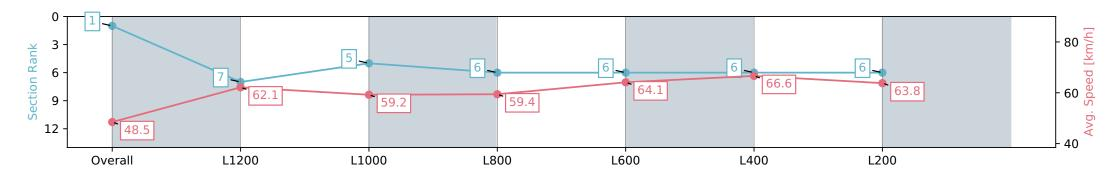
Background shading for fastest section

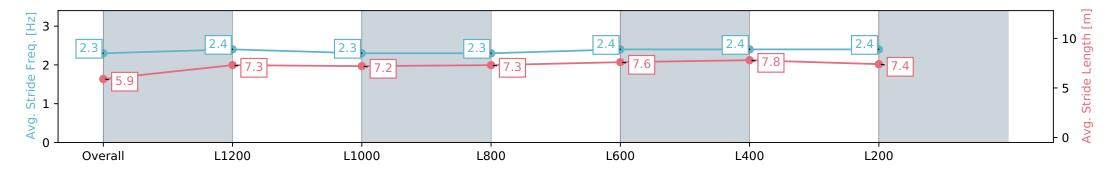
Saddle cloth number



Page 4/15

Horse/Jockey Name	н	UZZAH		Pukekohe Park NZ - Professional					
Finish Rank	1			AUCKLAND	Race 5: MAVEN BELLE & R		$\cdot \mathbf{A}^{T}\mathbf{R} \cdot$		
Fastest Section Time (Section)	0:	10.82 (L400)			GAVELHOUSE PL	US 1400 - 1400m	PUKEKOHE		
Top Speed [km/h] (Section)	68	3.1 (L600)			20 March 2024 - 4:14PM				
Race State		nished			Track Rating: Good 4, Weath	er: Fine, Rail Position: +6m			
Section	Overall	L1200	L1000	L800	L600	L400	L200		
Section Times	1:24.07 [1] (0:14.82)	1:09.25 [7] (0:11.59)	0:57.66 [5] (0:12.09)	0:45.57 [6] (0:12.16)	0:33.41 [6] (0:11.31)	0:22.10 [6] (0:10.82)	0:11.28 [6] (0:11.28)		
Average Speed [km/h]	48.5	62.1	59.2	59.4	64.1	66.6	63.8		
Top Speed [km/h]	63.9	64.2	59.9	60.1	68.1	67.9	64.5		
Avg. Dist. to Rail [m]	0.8	1.1	0.9	0.7	2.1	2.1	1.6		
Avg. Stride Freq. [Hz]	2.3	2.4	2.3	2.3	2.4	2.4	2.4		
Avg. Stride Length [m]	5.9	7.3	7.2	7.3	7.6	7.8	7.4		





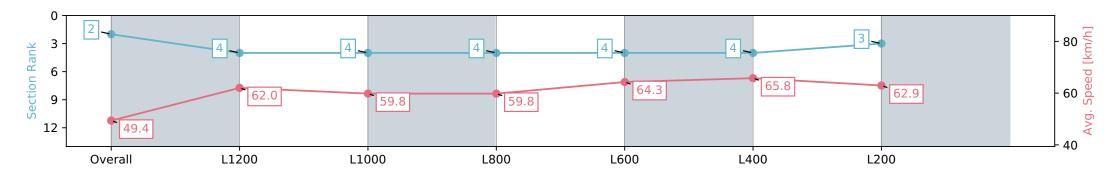
Report Created: Wed 20 March 2024 14:59:03 GMT+11 (Note: Timing is based on positional data)

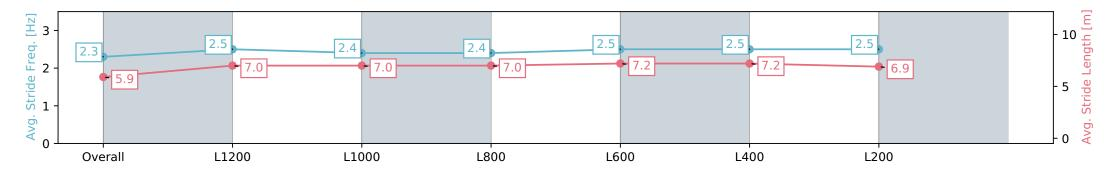
[] Ranking at each section and finish

-:--- No data available at this section



Horse/Jockey Name	orse/Jockey Name LERADO			Pukekohe Park NZ - Professional					
Finish Rank	2			AUCKLAND	Race 5: MAVEN BELLE & R	$\cdot \mathbf{A}^{T}\mathbf{R} \cdot$			
Fastest Section Time (Section)	0:	10.96 (L400)			GAVELHOUSE PL	PUKEKOHE			
Top Speed [km/h] (Section)		7.4 (L600)			20 March 2024 - 4:14PM				
Race State		nished			Track Rating: Good 4, Weath				
Section	Overall	L1200	L1000	L800	L600	L400	L200		
Section Times	1:24.11 [2] (0:14.57)	1:09.53 [4] (0:11.60)	0:57.93 [4] (0:12.11)	0:45.82 [4] (0:12.11)	0:33.71 [4] (0:11.28)	0:22.43 [4] (0:10.96)	0:11.47 [3] (0:11.47)		
Average Speed [km/h]	49.4	62.0	59.8	59.8	64.3	65.8	62.9		
Top Speed [km/h]	65.3	64.2	60.5	60.8	67.4	67.1	64.2		
Avg. Dist. to Rail [m]	4.6	0.9	0.4	1.2	3.2	5.0	5.3		
Avg. Stride Freq. [Hz]	2.3	2.5	2.4	2.4	2.5	2.5	2.5		
Avg. Stride Length [m]	5.9	7.0	7.0	7.0	7.2	7.2	6.9		





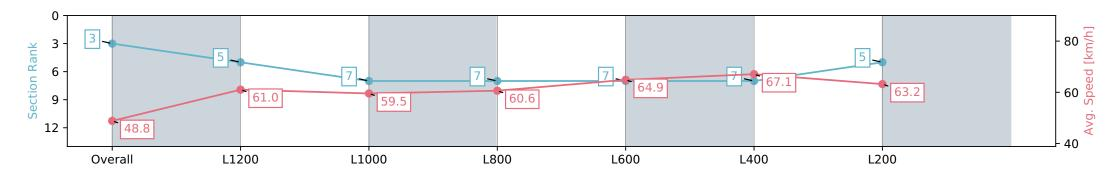
Report Created: Wed 20 March 2024 14:59:06 GMT+11 (Note: Timing is based on positional data)

[] Ranking at each section and finish

-:--- No data available at this section



Horse/Jockey Name	lorse/Jockey Name VINO VALENTINO				Pukekohe Park N	Z - Professional			
Finish Rank	3			AUCKLAND	Race 5: MAVEN BELLE & R	· A ^T R ·			
Fastest Section Time (Section)) 0::	10.74 (L400)			GAVELHOUSE PL	PUKEKOHE			
Top Speed [km/h] (Section)		.1 (L400)			20 March 202	20 March 2024 - 4:14PM			
Race State		nished			Track Rating: Good 4, Weath				
Section	Overall	L1200	L1000	L800	L600	L400	L200		
Section Times	1:24.14 [3] (0:14.75)	1:09.39 [5] (0:11.80)	0:57.59 [7] (0:12.15)	0:45.44 [7] (0:12.06)	0:33.38 [7] (0:11.26)	0:22.12 [7] (0:10.74)	0:11.38 [5] (0:11.38)		
Average Speed [km/h]	48.8	61.0	59.5	60.6	64.9	67.1	63.2		
Top Speed [km/h]	62.0	62.4	60.4	61.1	67.8	68.1	65.0		
Avg. Dist. to Rail [m]	3.0	0.7	0.9	2.2	4.8	6.9	6.8		
Avg. Stride Freq. [Hz]	2.3	2.3	2.3	2.2	2.4	2.5	2.4		
Avg. Stride Length [m]	5.9	7.4	7.4	7.5	7.6	7.6	7.3		





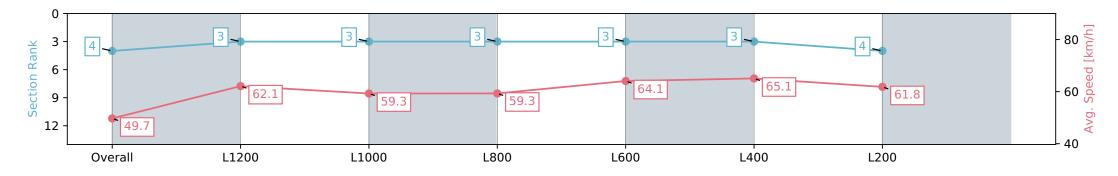
Report Created: Wed 20 March 2024 14:59:09 GMT+11 (Note: Timing is based on positional data)

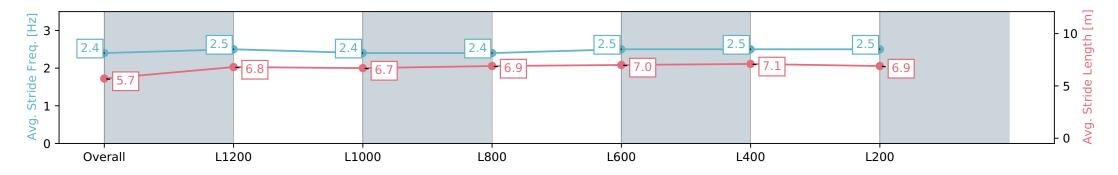
[] Ranking at each section and finish

-:--- No data available at this section



Horse/Jockey Name	L	ADY MAK			Pukekohe Park N	Z - Professional				
Finish Rank	4			AUCKLAND	Race 5: MAVEN BELLE & R		· A ^T R ·			
Fastest Section Time (Section)	C	:11.06 (L400)			GAVELHOUSE PL	PUKEKOHE				
Top Speed [km/h] (Section)		6.6 (L600)			20 March 202	PARK				
Race State		inished		Track Rating: Good 4, Weather: Fine, Rail Position: +6m						
Section	Overall	L1200	L1000	L800	L600	L400	L200			
Section Times	1:24.37 [4] (0:14.52)	1:09.85 [3] (0:11.57)	0:58.27 [3] (0:12.10)	0:46.17 [3] (0:12.17)	0:34.00 [3] (0:11.28)	0:22.71 [3] (0:11.06)	0:11.65 [4] (0:11.65)			
Average Speed [km/h]	49.7	62.1	59.3	59.3	64.1	65.1	61.8			
Top Speed [km/h]	63.3	63.3	60.8	60.4	66.6	66.6	63.7			
Avg. Dist. to Rail [m]	2.2	0.5	0.4	0.4	0.6	2.6	4.3			
Avg. Stride Freq. [Hz]	2.4	2.5	2.4	2.4	2.5	2.5	2.5			
Avg. Stride Length [m]	5.7	6.8	6.7	6.9	7.0	7.1	6.9			





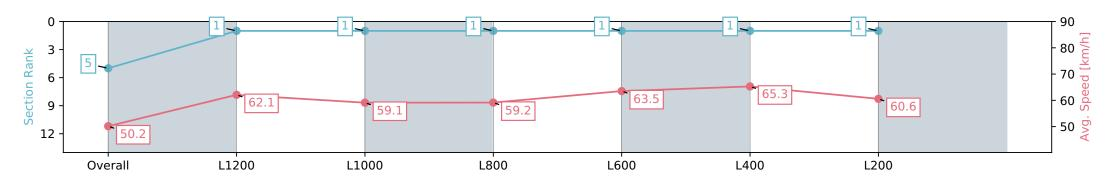
Report Created: Wed 20 March 2024 14:59:11 GMT+11 (Note: Timing is based on positional data)

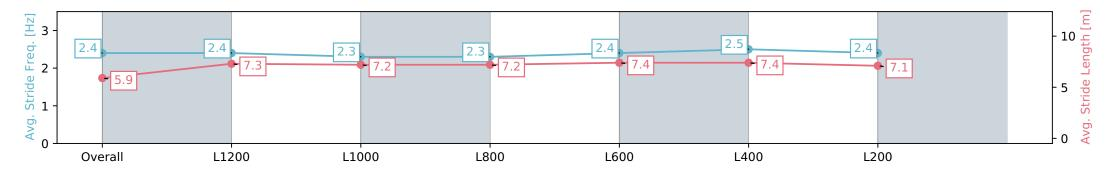
[] Ranking at each section and finish

-:--- No data available at this section



Horse/Jockey Name	R	EGAL WARRIOR		Pukekohe Park NZ - Professional				
Finish Rank	5			AUCKLAND	Race 5: MAVEN BELLE & R		$\cdot \mathbf{A}^{T} \mathbf{R} \cdot$	
Fastest Section Time (Section)	0:	11.02 (L400)			GAVELHOUSE PL	PUKEKOHE		
Top Speed [km/h] (Section)		6.5 (L400)			20 March 202	PARK		
Race State		inished			Track Rating: Good 4, Weath			
Section	Overall	L1200	L1000	L800	L600	L400	L200	
Section Times	1:24.45 [5] (0:14.37)	1:10.08 [1] (0:11.59)	0:58.49 [1] (0:12.10)	0:46.39 [1] (0:12.15)	0:34.24 [1] (0:11.35)	0:22.89 [1] (0:11.02)	0:11.87 [1] (0:11.87)	
Average Speed [km/h]	50.2	62.1	59.1	59.2	63.5	65.3	60.6	
Top Speed [km/h]	64.0	64.2	60.0	60.4	65.4	66.5	62.8	
Avg. Dist. to Rail [m]	2.3	0.8	1.3	0.6	0.7	2.3	2.0	
Avg. Stride Freq. [Hz]	2.4	2.4	2.3	2.3	2.4	2.5	2.4	
Avg. Stride Length [m]	5.9	7.3	7.2	7.2	7.4	7.4	7.1	





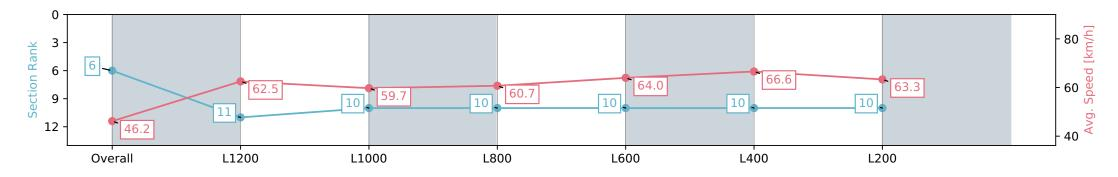
Report Created: Wed 20 March 2024 14:59:14 GMT+11 (Note: Timing is based on positional data)

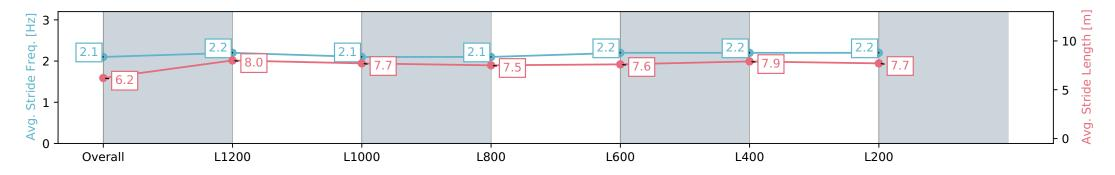
[] Ranking at each section and finish

-:--- No data available at this section



Horse/Jockey Name	R	OCHMIE RAY		Pukekohe Park NZ - Professional				
Finish Rank	6			AUCKLAND	Race 5: MAVEN BELLE & R		· A ^T R ·	
Fastest Section Time (Section)	0:	:10.78 (L400)			GAVELHOUSE PL	PUKEKOHE		
Top Speed [km/h] (Section)		7.4 (L400)			20 March 202	24 - 4:14PM	PARK	
Race State		inished			Track Rating: Good 4, Weath	er: Fine, Rail Position: +6m		
Section	Overall	L1200	L1000	L800	L600	L400	L200	
Section Times	1:24.62 [6] (0:15.57)	1:09.04 [11] (0:11.53)	0:57.51 [10] (0:12.02)	0:45.49 [10] (0:12.01)	0:33.48 [10] (0:11.31)	0:22.17 [10] (0:10.78)	0:11.39 [10] (0:11.39)	
Average Speed [km/h]	46.2	62.5	59.7	60.7	64.0	66.6	63.3	
Top Speed [km/h]	60.7	63.7	61.8	61.3	67.0	67.4	65.4	
Avg. Dist. to Rail [m]	5.4	0.3	0.7	1.2	1.8	5.8	6.8	
Avg. Stride Freq. [Hz]	2.1	2.2	2.1	2.1	2.2	2.2	2.2	
Avg. Stride Length [m]	6.2	8.0	7.7	7.5	7.6	7.9	7.7	





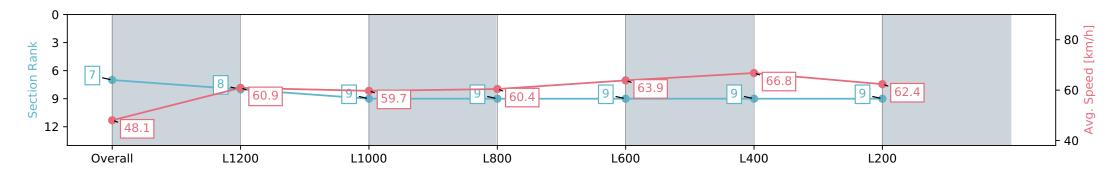
Report Created: Wed 20 March 2024 14:59:17 GMT+11 (Note: Timing is based on positional data)

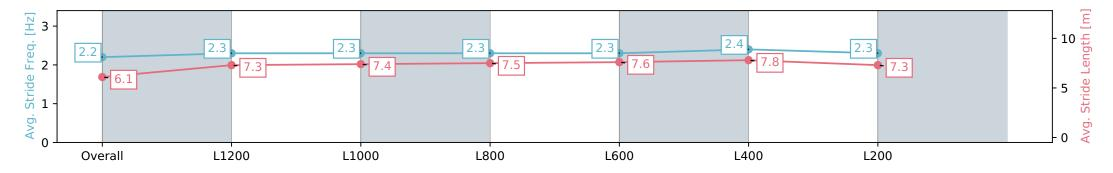
[] Ranking at each section and finish

-:--- No data available at this section



Horse/Jockey Name	AS	TERIAL		Pukekohe Park NZ - Professional				
Finish Rank	7			AUCKLAND	Race 5: MAVEN BELLE & R		$\cdot \mathbf{A}^{T}\mathbf{R} \cdot$	
Fastest Section Time (Section)) 0:1	L0.80 (L400)			GAVELHOUSE PLUS 1400 - 1400m		PUKEKOHE	
Top Speed [km/h] (Section)		.3 (L600)			20 March 2024 - 4:14PM			
Race State		nished			er: Fine, Rail Position: +6m			
Section	Overall	L1200	L1000	L800	L600	L400	L200	
Section Times	1:24.68 [7] (0:14.99)	1:09.69 [8] (0:11.82)	0:57.87 [9] (0:12.15)	0:45.72 [9] (0:12.01)	0:33.71 [9] (0:11.41)	0:22.30 [9] (0:10.80)	0:11.50 [9] (0:11.50)	
Average Speed [km/h]	48.1	60.9	59.7	60.4	63.9	66.8	62.4	
Top Speed [km/h]	61.2	63.8	61.0	61.2	69.3	69.3	65.9	
Avg. Dist. to Rail [m]	5.0	1.3	1.0	1.5	3.6	9.1	10.1	
Avg. Stride Freq. [Hz]	2.2	2.3	2.3	2.3	2.3	2.4	2.3	
Avg. Stride Length [m]	6.1	7.3	7.4	7.5	7.6	7.8	7.3	





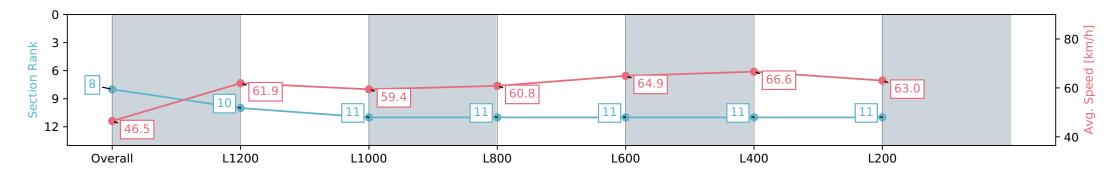
Report Created: Wed 20 March 2024 14:59:20 GMT+11 (Note: Timing is based on positional data)

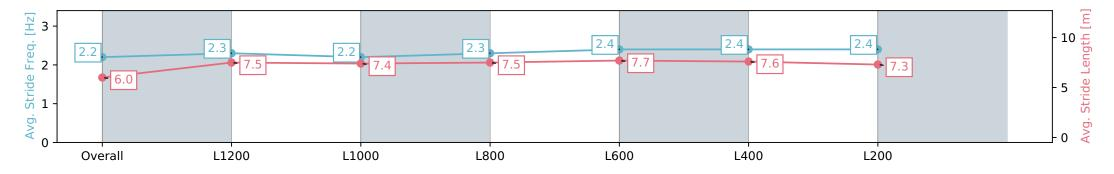
[] Ranking at each section and finish

-:--- No data available at this section



Horse/Jockey Name		ROYAL SECRETARIAT		Pukekohe Park NZ - Professional						
Finish Rank	8			AUCKLAND	Race 5: MAVEN BELLE & R		· A ^T R ·			
Fastest Section Time (Section)	0	:10.80 (L400)			GAVELHOUSE PL	PUKEKOHE				
Top Speed [km/h] (Section)		7.8 (L600)			20 March 202	24 - 4:14PM	PARK			
Race State		inished		Track Rating: Good 4, Weather: Fine, Rail Position: +6m						
Section	Overall	L1200	L1000	L800	L600	L400	L200			
Section Times	1:24.70 [8] (0:15.54)	1:09.16 [10] (0:11.61)	0:57.55 [11] (0:12.14)	0:45.41 [11] (0:11.93)	0:33.48 [11] (0:11.26)	0:22.22 [11] (0:10.80)	0:11.42 [11] (0:11.42)			
Average Speed [km/h]	46.5	61.9	59.4	60.8	64.9	66.6	63.0			
Top Speed [km/h]	60.8	63.6	60.9	62.3	67.8	67.8	65.2			
Avg. Dist. to Rail [m]	5.8	0.6	0.6	1.6	4.7	9.2	9.5			
Avg. Stride Freq. [Hz]	2.2	2.3	2.2	2.3	2.4	2.4	2.4			
Avg. Stride Length [m]	6.0	7.5	7.4	7.5	7.7	7.6	7.3			





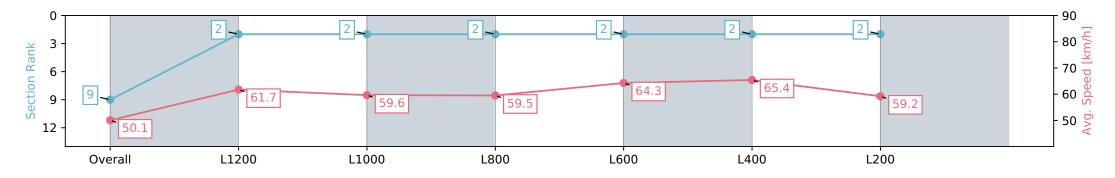
Report Created: Wed 20 March 2024 14:59:23 GMT+11 (Note: Timing is based on positional data)

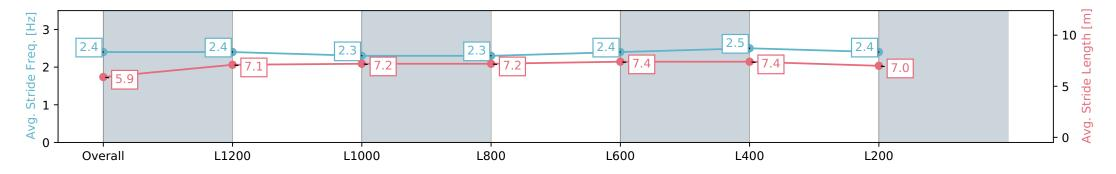
[] Ranking at each section and finish

-:--- No data available at this section



Horse/Jockey Name	URIFY		Pukekohe Park NZ - Professional				
Finish Rank		9		AUCKLAND THOROUGHBRED INC RACING 1814	Race 5: MAVEN BELLE & RHETORICAL SELLING ON GAVELHOUSE PLUS 1400 - 1400m 20 March 2024 - 4:14PM		PUKEKOHE
Fastest Section Time (Section)		0:11.03 (L400)					
Top Speed [km/h] (Section)		68.5 (L600)					
Race State		Finished			Track Rating: Good 4, Weath		
Section	Overall	L1200	L1000	L800	L600	L400	L200
Section Times	1:24.79 [9] (0:14.40)	1:10.39 [2] (0:11.64)	0:58.75 [2] (0:12.12)	0:46.63 [2] (0:12.10)	0:34.53 [2] (0:11.34)	0:23.19 [2] (0:11.03)	0:12.16 [2] (0:12.16)
Average Speed [km/h]	50.1	61.7	59.6	59.5	64.3	65.4	59.2
Top Speed [km/h]	66.0	64.7	60.3	60.8	68.5	68.3	62.2
Avg. Dist. to Rail [m]	7.4	0.8	0.3	0.8	3.3	4.9	4.3
Avg. Stride Freq. [Hz]	2.4	2.4	2.3	2.3	2.4	2.5	2.4
Avg. Stride Length [m]	5.9	7.1	7.2	7.2	7.4	7.4	7.0





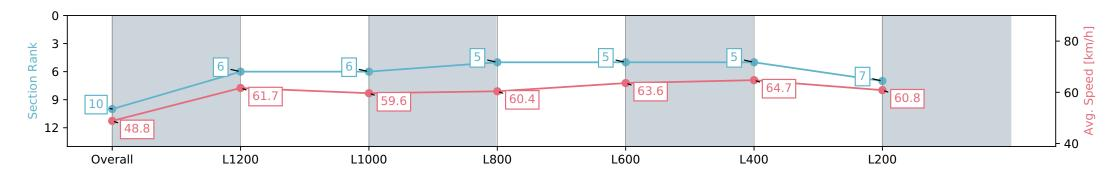
Report Created: Wed 20 March 2024 14:59:26 GMT+11 (Note: Timing is based on positional data)

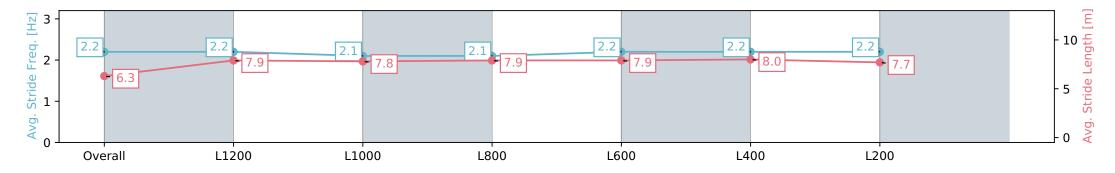
[] Ranking at each section and finish

-:--- No data available at this section



Horse/Jockey Name PILLAR OF SOCIETY			Pukekohe Park NZ - Professional				
Finish Rank		10		AUCKLAND THOROUGHBRED SMCT RACING 1044	Race 5: MAVEN BELLE & RHETORICAL SELLING ON GAVELHOUSE PLUS 1400 - 1400m		PUKEKOHE
Fastest Section Time (Section)		0:11.11 (L400)					
Top Speed [km/h] (Section)		66.8 (L400)			20 March 202		
Race State Finish		shed			Track Rating: Good 4, Weath		
Section	Overall	L1200	L1000	L800	L600	L400	L200
Section Times	1:24.90 [10] (0:14.77)	1:10.13 [6] (0:11.65)	0:58.48 [6] (0:12.03)	0:46.45 [5] (0:12.09)	0:34.36 [5] (0:11.43)	0:22.93 [5] (0:11.11)	0:11.82 [7] (0:11.82)
Average Speed [km/h]	48.8	61.7	59.6	60.4	63.6	64.7	60.8
Top Speed [km/h]	62.0	63.1	60.6	61.1	66.7	66.8	62.7
Avg. Dist. to Rail [m]	0.8	0.3	0.4	1.5	3.1	4.1	3.7
Avg. Stride Freq. [Hz]	2.2	2.2	2.1	2.1	2.2	2.2	2.2
Avg. Stride Length [m]	6.3	7.9	7.8	7.9	7.9	8.0	7.7





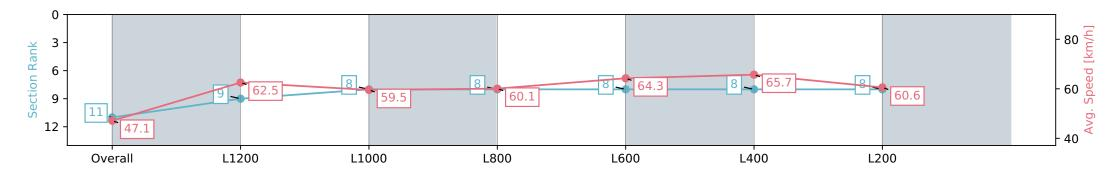
Report Created: Wed 20 March 2024 14:59:28 GMT+11 (Note: Timing is based on positional data)

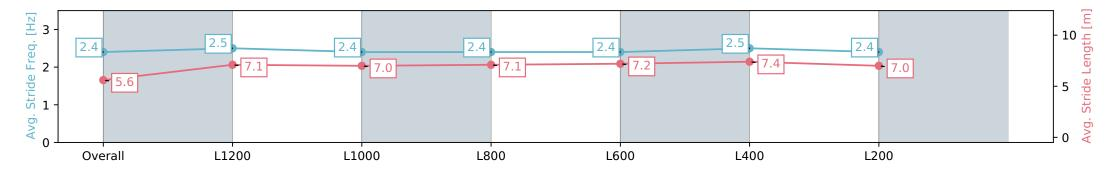
[] Ranking at each section and finish

-:--- No data available at this section



Horse/Jockey Name MIRIELLA			Pukekohe Park NZ - Professional				
Finish Rank		11		AUCKLAND THOROUGHBRED Inca RACING Inc	Race 5: MAVEN BELLE & RHETORICAL SELLING ON GAVELHOUSE PLUS 1400 - 1400m 20 March 2024 - 4:14PM Track Rating: Good 4, Weather: Fine, Rail Position: +6m		PUKEKOHE
Fastest Section Time (Section)		0:10.95 (L400)					
Top Speed [km/h] (Section)		67.6 (L400)					
Race State Fir		nished					
Section	Overall	L1200	L1000	L800	L600	L400	L200
Section Times	1:24.99 [11] (0:15.27)	1:09.72 [9] (0:11.53)	0:58.19 [8] (0:12.05)	0:46.14 [8] (0:12.01)	0:34.13 [8] (0:11.33)	0:22.80 [8] (0:10.95)	0:11.85 [8] (0:11.85)
Average Speed [km/h]	47.1	62.5	59.5	60.1	64.3	65.7	60.6
Top Speed [km/h]	62.3	63.6	61.0	61.4	67.5	67.6	64.1
Avg. Dist. to Rail [m]	4.9	0.4	0.5	0.6	2.7	4.5	3.6
Avg. Stride Freq. [Hz]	2.4	2.5	2.4	2.4	2.4	2.5	2.4
Avg. Stride Length [m]	5.6	7.1	7.0	7.1	7.2	7.4	7.0





Report Created: Wed 20 March 2024 14:59:31 GMT+11 (Note: Timing is based on positional data)

[] Ranking at each section and finish

-:--- No data available at this section

