

Pukekohe Park NZ Race 6: EL ROCA AT KARAKA 1200 - 1200m



21 January 2024 - 3:32PM

Track Rating: Good 3, Weather: Fine, Rail Position: +6m

Section Field Time	es						Overall 1:09.28 (0:13.61)	L1000 0:55.67 (0:11.14)	L800 0:44.53 (0:11.41)	L600 0:33.12 (0:10.92)	L400 0:22.20 (0:10.74)	L200 0:11.46 (0:11.46)		
Position	#	Horse/Jockey	Barrier	Top Speed [km/h]	Fastest Section	First 400m							Margin	From Winner [m]
1	4	SALONIUS	8	68.2	0:10.74	0:24.92	1:09.28	0:55.68 [1]	0:44.37 [2]	0:33.11 [2]	0:22.21 [1]	0:11.47 [1]	1:09.29	
		Kelly Myers		400-200	400-200		(0:13.61)	(0:11.31)	(0:11.26)	(0:10.90)	(0:10.74)	(0:11.47)		
2	1	MARENGO	3	67.6	0:10.80	0:25.01	1:09.35	0:55.61 [2]	0:44.34 [4]	0:33.07 [3]	0:22.17 [2]	0:11.37 [2]	0.4L	+1
		Vinnie Colgan		600-400	400-200		(0:13.74)	(0:11.27)	(0:11.27)	(0:10.90)	(0:10.80)	(0:11.37)		
3	10	CORNELIA	10	68.8	0:10.76	0:24.75	1:09.46	0:55.53 [4]	0:44.71 [1]	0:33.30 [1]	0:22.20 [3]	0:11.44 [3]	1.1L	+5
		Craig Grylls		1000-800	400-200		(0:13.93)	(0:10.82)	(0:11.41)	(0:11.10)	(0:10.76)	(0:11.44)		
4	9	MISS SOLITAIRE	6	70.9	0:10.44	0:25.41	1:09.50	0:55.15 [8]	0:44.09 [7]	0:32.71 [7]	0:21.83 [7]	0:11.39 [5]	1.4L	+2
		Niranjan Parmar		400-200	400-200		(0:14.35)	(0:11.06)	(0:11.38)	(0:10.88)	(0:10.44)	(0:11.39)		
5	5	SORELLA	5	69.6	0:10.75	0:25.25	1:09.59	0:55.54 [6]	0:44.34 [5]	0:32.95 [6]	0:22.09 [6]	0:11.34 [7]	2.0L	+8
		Ashvin Goindasamy		400-200	400-200		(0:14.05)	(0:11.20)	(0:11.39)	(0:10.86)	(0:10.75)	(0:11.34)		
6	7	GOLDEN HUE	4	69.2	0:10.72	0:24.93	1:09.68	0:55.93 [3]	0:44.75 [3]	0:33.36 [4]	0:22.21 [5]	0:11.49 [6]	2.6L	+5
		Bailey Rogerson		400-200	400-200		(0:13.75)	(0:11.18)	(0:11.39)	(0:11.15)	(0:10.72)	(0:11.49)		
7	2	SWERVE	9	69.7	0:10.44	0:25.70	1:09.68	0:55.14 [9]	0:43.98 [9]	0:32.70 [9]	0:21.69 [9]	0:11.25 [9]	2.7L	+4
		Kazuya Asano		400-200	400-200		(0:14.54)	(0:11.16)	(0:11.28)	(0:11.01)	(0:10.44)	(0:11.25)		
8	11	INTREPID GIRL	2	69.4	0:10.68	0:25.38	1:09.71	0:55.70 [5]	0:44.33 [6]	0:33.11 [5]	0:22.28 [4]	0:11.61 [4]	2.8L	+1
		Sam Weatherley		400-200	400-200		(0:14.01)	(0:11.37)	(0:11.22)	(0:10.82)	(0:10.68)	(0:11.61)		
9	8	DON'T LOOK ETHEL	7	69.7	0:10.70	0:25.46	1:09.91	0:55.79 [7]	0:44.45 [8]	0:32.98 [8]	0:22.19 [8]	0:11.49 [8]	4.2L	+6
		Jessica Allen		600-400	400-200		(0:14.12)	(0:11.34)	(0:11.47)	(0:10.79)	(0:10.70)	(0:11.49)		

Scratched: Lady Maroal (#3), Desert Island (#6)

Report Created: Sun 21 January 2024 13:55:47 GMT+11 (Note: Timing is based on positional data)

Position in running at each section and finish No data available at this section

Background shading for fastest section

Saddle cloth number



Horse/Jockey Name
SALONIUS

Finish Rank
1

Fastest Section Time (Section)

Top Speed [km/h] (Section)

Race State

SALONIUS

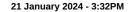
68.2 (L400)

Finished

AUCKLAND THOROUGHBRED SINCE RACING 1874

Pukekohe Park NZ - Professional

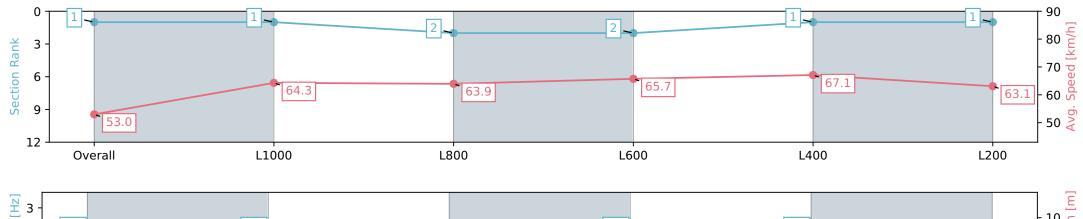
Race 6: EL ROCA AT KARAKA 1200 - 1200m

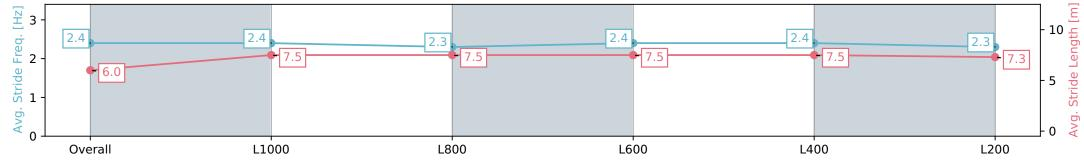


Track Rating: Good 3, Weather: Fine, Rail Position: +6m



Section	Overall	L1000	L800	L600	L400	L200
Section Times	1:09.28 [1] (0:13.61)	0:55.68 [1] (0:11.31)	0:44.37 [2] (0:11.26)	0:33.11 [2] (0:10.90)	0:22.21 [1] (0:10.74)	0:11.47 [1] (0:11.47)
Average Speed [km/h]	53.0	64.3	63.9	65.7	67.1	63.1
Top Speed [km/h]	66.1	65.1	64.7	67.9	68.2	65.3
Avg. Dist. to Rail [m]	3.7	1.2	0.5	1.0	0.4	1.2
Avg. Stride Freq. [Hz]	2.4	2.4	2.3	2.4	2.4	2.3
Avg. Stride Length [m]	6.0	7.5	7.5	7.5	7.5	7.3





Report Created: Sun 21 January 2024 13:55:50 GMT+11 (Note: Timing is based on positional data)

[] Ranking at each section and finish

-:--- No data available at this section



Horse/Jockey Name MARENGO

Finish Rank 2

Fastest Section Time (Section) 0:10.80 (L400)

Top Speed [km/h] (Section) 67.6 (L600)

Race State Finished

AUCKLAND THOROUGHBRED SINCE RACING 1874

Pukekohe Park NZ - Professional

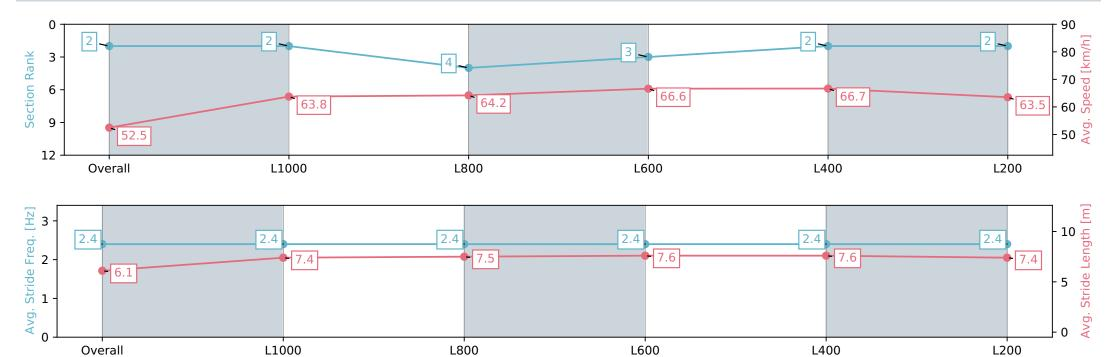
Race 6: EL ROCA AT KARAKA 1200 - 1200m



Track Rating: Good 3, Weather: Fine, Rail Position: +6m



Section Overall L1000 L800 L600 L400 L200 Section Times 1:09.35 [2] (0:13.74) 0:55.61 [2] (0:11.27) 0:44.34 [4] (0:11.27) 0:33.07 [3] (0:10.90) 0:22.17 [2] (0:10.80) 0:11.37 [2] (0:11.37) Average Speed [km/h] 52.5 63.8 64.2 66.6 66.7 63.5 Top Speed [km/h] 65.4 64.9 65.4 67.6 67.4 65.7 Avg. Dist. to Rail [m] 1.1 0.8 1.1 3.1 5.4 6.4 Avg. Stride Freq. [Hz] 2.4 2.4 2.4 2.4 2.4 2.4 Avg. Stride Length [m] 6.1 7.4 7.5 7.6 7.6 7.6							
Section Times (0:13.74) (0:11.27) (0:11.27) (0:10.90) (0:10.80) (0:11.37) Average Speed [km/h] 52.5 63.8 64.2 66.6 66.7 63.5 Top Speed [km/h] 65.4 64.9 65.4 67.6 67.4 65.7 Avg. Dist. to Rail [m] 1.1 0.8 1.1 3.1 5.4 6.4 Avg. Stride Freq. [Hz] 2.4 2.4 2.4 2.4 2.4 2.4	Section	Overall	L1000	L800	L600	L400	L200
Top Speed [km/h] 65.4 64.9 65.4 67.6 67.4 65.7 Avg. Dist. to Rail [m] 1.1 0.8 1.1 3.1 5.4 6.4 Avg. Stride Freq. [Hz] 2.4 2.4 2.4 2.4 2.4 2.4	Section Times						
Avg. Dist. to Rail [m] 1.1 0.8 1.1 3.1 5.4 6.4 Avg. Stride Freq. [Hz] 2.4 2	Average Speed [km/h]	52.5	63.8	64.2	66.6	66.7	63.5
Avg. Stride Freq. [Hz] 2.4 2.4 2.4 2.4 2.4 2.4 2.4 2.4	Top Speed [km/h]	65.4	64.9	65.4	67.6	67.4	65.7
	Avg. Dist. to Rail [m]	1.1	0.8	1.1	3.1	5.4	6.4
Avg. Stride Length [m] 6.1 7.4 7.5 7.6 7.6 7.6 7.4	Avg. Stride Freq. [Hz]	2.4	2.4	2.4	2.4	2.4	2.4
	Avg. Stride Length [m]	6.1	7.4	7.5	7.6	7.6	7.4



Report Created: Sun 21 January 2024 13:55:53 GMT+11 (Note: Timing is based on positional data)

[] Ranking at each section and finish

-:--.- No data available at this section



Horse/Jockey Name CORNELIA

Finish Rank 3

Fastest Section Time (Section) 0:10.76 (L400)

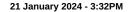
Top Speed [km/h] (Section) 68.8 (L1000)

Race State Finished

AUCKLAND THOROUGHBRED SINCE RACING 1874

Pukekohe Park NZ - Professional

Race 6: EL ROCA AT KARAKA 1200 - 1200m

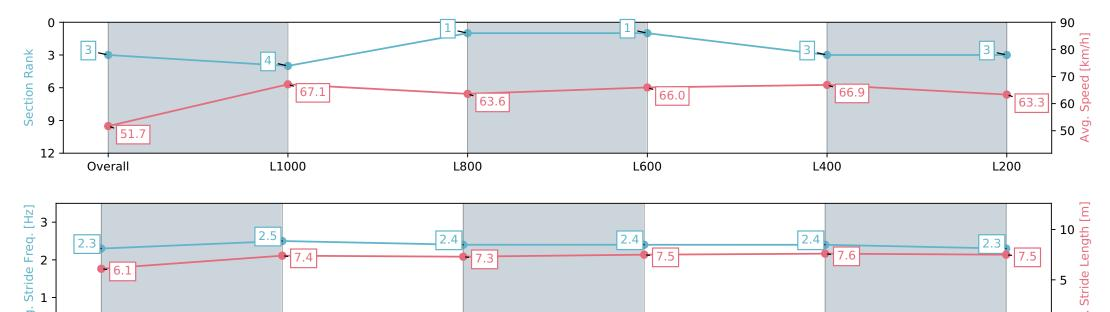




L400



Section	Overall	L1000	L800	L600	L400	L200
Section Times	1:09.46 [3] (0:13.93)	0:55.53 [4] (0:10.82)	0:44.71 [1] (0:11.41)	0:33.30 [1] (0:11.10)	0:22.20 [3] (0:10.76)	0:11.44 [3] (0:11.44)
Average Speed [km/h]	51.7	67.1	63.6	66.0	66.9	63.3
Top Speed [km/h]	68.3	68.8	64.4	66.7	67.6	65.9
Avg. Dist. to Rail [m]	5.3	1.3	1.7	4.0	5.7	6.9
Avg. Stride Freq. [Hz]	2.3	2.5	2.4	2.4	2.4	2.3
Avg. Stride Length [m]	6.1	7.4	7.3	7.5	7.6	7.5



L600

L800

Report Created: Sun 21 January 2024 13:55:56 GMT+11 (Note: Timing is based on positional data)

L1000

[] Ranking at each section and finish

-:--- No data available at this section

Overall

NA No data available

Avg.



Avg.

L200

Horse/Jockey Name MISS SOLITAIRE

Finish Rank 4

Fastest Section Time (Section) 0:10.44 (L400)

Top Speed [km/h] (Section) 70.9 (L400)

Race State Finished

AUCKLAND THOROUGHBRED SINCE RACING 1874

Pukekohe Park NZ - Professional

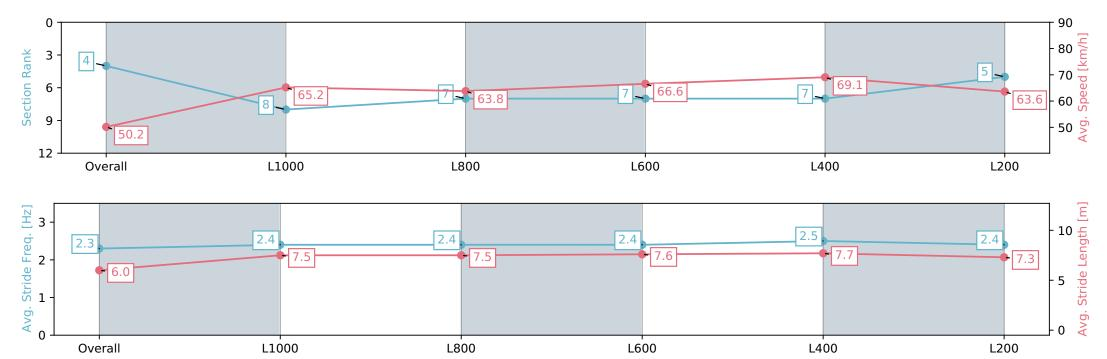
Race 6: EL ROCA AT KARAKA 1200 - 1200m



Track Rating: Good 3, Weather: Fine, Rail Position: +6m



Section	Overall	L1000	L800	L600	L400	L200
Section Times	1:09.50 [4] (0:14.35)	0:55.15 [8] (0:11.06)	0:44.09 [7] (0:11.38)	0:32.71 [7] (0:10.88)	0:21.83 [7] (0:10.44)	0:11.39 [5] (0:11.39)
Average Speed [km/h]	50.2	65.2	63.8	66.6	69.1	63.6
Top Speed [km/h]	65.8	66.2	64.9	70.1	70.9	66.6
Avg. Dist. to Rail [m]	2.1	0.5	1.2	2.2	4.6	3.6
Avg. Stride Freq. [Hz]	2.3	2.4	2.4	2.4	2.5	2.4
Avg. Stride Length [m]	6.0	7.5	7.5	7.6	7.7	7.3



Report Created: Sun 21 January 2024 13:55:58 GMT+11 (Note: Timing is based on positional data)

[] Ranking at each section and finish

:--.- No data available at this section



Horse/Jockey Name

SORELLA

Finish Rank

5

Fastest Section Time (Section)

Top Speed [km/h] (Section)

Race State

SORELLA

5

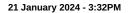
61.0.75 (L400)

Finished

AUCKLAND THOROUGHBRED SINCE RACING 1874

Pukekohe Park NZ - Professional

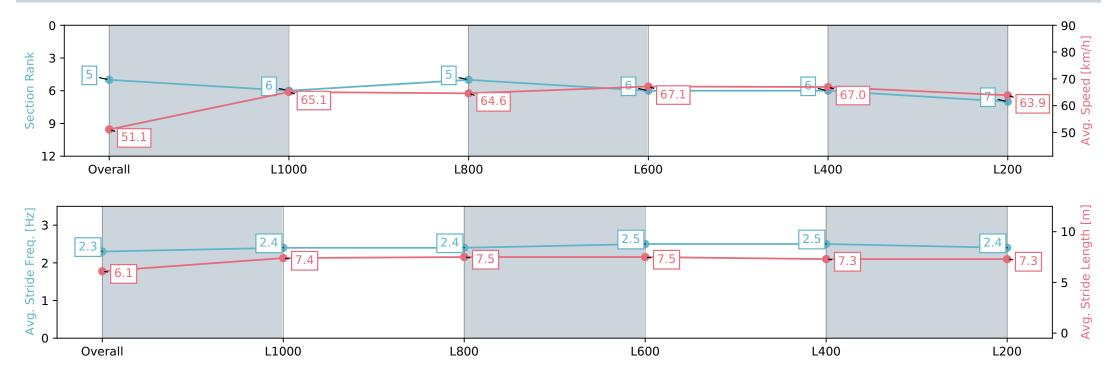
Race 6: EL ROCA AT KARAKA 1200 - 1200m



Track Rating: Good 3, Weather: Fine, Rail Position: +6m



Section	Overall	L1000	L800	L600	L400	L200
Section Times	1:09.59 [5] (0:14.05)	0:55.54 [6] (0:11.20)	0:44.34 [5] (0:11.39)	0:32.95 [6] (0:10.86)	0:22.09 [6] (0:10.75)	0:11.34 [7] (0:11.34)
Average Speed [km/h]	51.1	65.1	64.6	67.1	67.0	63.9
Top Speed [km/h]	65.6	65.9	65.4	69.0	69.6	65.4
Avg. Dist. to Rail [m]	2.1	1.7	3.9	3.9	6.9	6.1
Avg. Stride Freq. [Hz]	2.3	2.4	2.4	2.5	2.5	2.4
Avg. Stride Length [m]	6.1	7.4	7.5	7.5	7.3	7.3



Report Created: Sun 21 January 2024 13:56:01 GMT+11 (Note: Timing is based on positional data)

[] Ranking at each section and finish

:--.- No data available at this section



Horse/Jockey Name **GOLDEN HUE** Finish Rank **Fastest Section Time (Section)** 0:10.72 (L400) Top Speed [km/h] (Section) 69.2 (L400) **Finished Race State**

AUCKLAND THOROUGHBRED SINCE RACING 1874

Pukekohe Park NZ - Professional

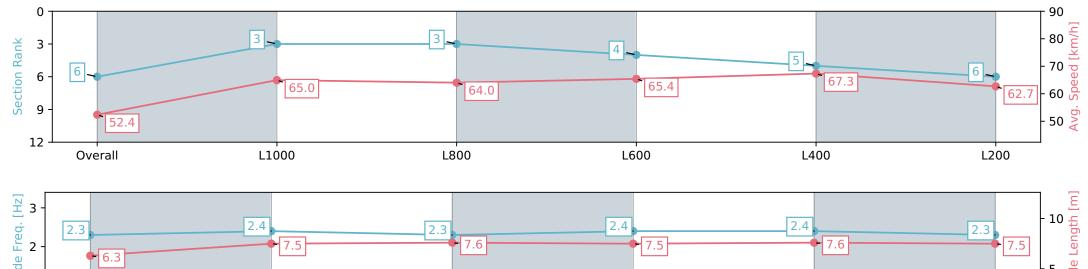
Race 6: EL ROCA AT KARAKA 1200 - 1200m

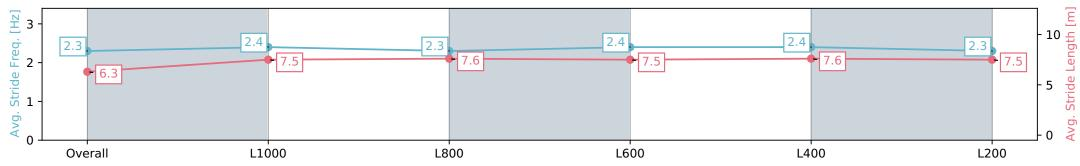
21 January 2024 - 3:32PM

Track Rating: Good 3, Weather: Fine, Rail Position: +6m



Section	Overall	L1000	L800	L600	L400	L200
Section Times	1:09.68 [6] (0:13.75)	0:55.93 [3] (0:11.18)	0:44.75 [3] (0:11.39)	0:33.36 [4] (0:11.15)	0:22.21 [5] (0:10.72)	0:11.49 [6] (0:11.49)
Average Speed [km/h]	52.4	65.0	64.0	65.4	67.3	62.7
Top Speed [km/h]	66.0	65.9	64.9	68.6	69.2	65.7
Avg. Dist. to Rail [m]	1.5	1.5	2.3	4.4	7.0	7.4
Avg. Stride Freq. [Hz]	2.3	2.4	2.3	2.4	2.4	2.3
Avg. Stride Length [m]	6.3	7.5	7.6	7.5	7.6	7.5





Report Created: Sun 21 January 2024 13:56:04 GMT+11 (Note: Timing is based on positional data)

Ranking at each section and finish

No data available at this section



Horse/Jockey Name
SWERVE
Finish Rank
7
Fastest Section Time (Section)
Top Speed [km/h] (Section)
Race State
Finished

AUCKLAND THOROUGHBRED SINCE RACING 1874

Pukekohe Park NZ - Professional

Race 6: EL ROCA AT KARAKA 1200 - 1200m

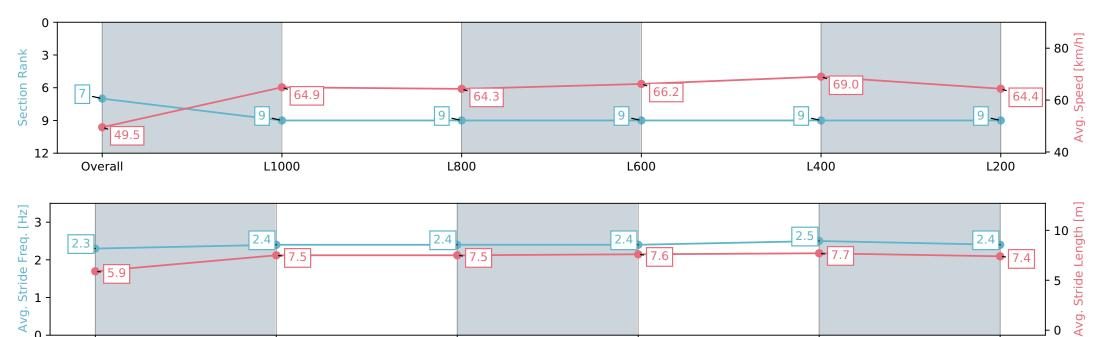
21 January 2024 - 3:32PM

Track Rating: Good 3, Weather: Fine, Rail Position: +6m

L400



Section	Overall	L1000	L800	L600	L400	L200
Section Times	1:09.68 [7] (0:14.54)	0:55.14 [9] (0:11.16)	0:43.98 [9] (0:11.28)	0:32.70 [9] (0:11.01)	0:21.69 [9] (0:10.44)	0:11.25 [9] (0:11.25)
Average Speed [km/h]	49.5	64.9	64.3	66.2	69.0	64.4
Top Speed [km/h]	64.7	65.5	64.7	69.4	69.7	67.4
Avg. Dist. to Rail [m]	4.2	1.0	1.6	3.4	4.4	2.4
Avg. Stride Freq. [Hz]	2.3	2.4	2.4	2.4	2.5	2.4
Avg. Stride Length [m]	5.9	7.5	7.5	7.6	7.7	7.4



L600

L800

Report Created: Sun 21 January 2024 13:56:06 GMT+11 (Note: Timing is based on positional data)

L1000

[] Ranking at each section and finish

-:--.- No data available at this section

Overall

NA No data available



L200

Horse/Jockey Name INTREPID GIRL

Finish Rank 8

Fastest Section Time (Section) 0:10.68 (L400)

Top Speed [km/h] (Section) 69.4 (L400)

Race State Finished

AUCKLAND THOROUGHBRED SINCE RACING 1874

Pukekohe Park NZ - Professional

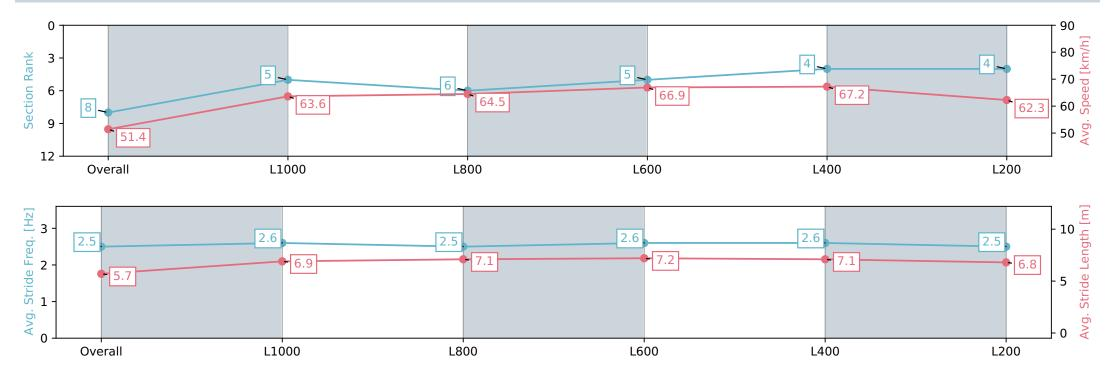
Race 6: EL ROCA AT KARAKA 1200 - 1200m

21 January 2024 - 3:32PM

Track Rating: Good 3, Weather: Fine, Rail Position: +6m



Section	Overall	L1000	L800	L600	L400	L200
Section Times	1:09.71 [8] (0:14.01)	0:55.70 [5] (0:11.37)	0:44.33 [6] (0:11.22)	0:33.11 [5] (0:10.82)	0:22.28 [4] (0:10.68)	0:11.61 [4] (0:11.61)
Average Speed [km/h]	51.4	63.6	64.5	66.9	67.2	62.3
Top Speed [km/h]	66.5	65.8	65.7	69.2	69.4	64.9
Avg. Dist. to Rail [m]	0.4	0.8	1.0	1.3	2.2	2.3
Avg. Stride Freq. [Hz]	2.5	2.6	2.5	2.6	2.6	2.5
Avg. Stride Length [m]	5.7	6.9	7.1	7.2	7.1	6.8



Report Created: Sun 21 January 2024 13:56:09 GMT+11 (Note: Timing is based on positional data)

[] Ranking at each section and finish

-:--- No data available at this section



Horse/Jockey Name

DON'T LOOK ETHEL

Finish Rank

9

Fastest Section Time (Section)

Top Speed [km/h] (Section)

Race State

DON'T LOOK ETHEL

9


69.7 (L400)

Finished

AUCKLAND THOROUGHBRED SINCE RACING 1874

Pukekohe Park NZ - Professional

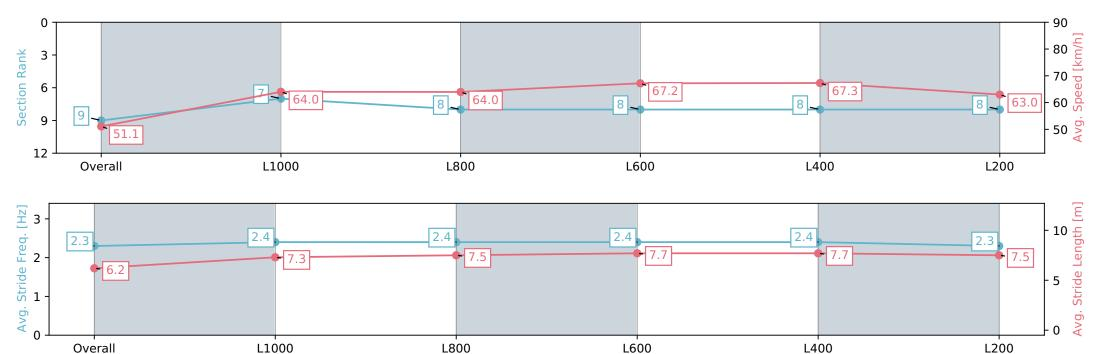
Race 6: EL ROCA AT KARAKA 1200 - 1200m



Track Rating: Good 3, Weather: Fine, Rail Position: +6m



Section	Overall	L1000	L800	L600	L400	L200
Section Times	1:09.91 [9] (0:14.12)	0:55.79 [7] (0:11.34)	0:44.45 [8] (0:11.47)	0:32.98 [8] (0:10.79)	0:22.19 [8] (0:10.70)	0:11.49 [8] (0:11.49)
Average Speed [km/h]	51.1	64.0	64.0	67.2	67.3	63.0
Top Speed [km/h]	64.9	66.5	66.9	69.7	69.6	65.2
Avg. Dist. to Rail [m]	3.1	1.6	3.0	2.6	5.0	4.1
Avg. Stride Freq. [Hz]	2.3	2.4	2.4	2.4	2.4	2.3
Avg. Stride Length [m]	6.2	7.3	7.5	7.7	7.7	7.5



Report Created: Sun 21 January 2024 13:56:11 GMT+11 (Note: Timing is based on positional data)

[] Ranking at each section and finish

-:--.- No data available at this section

