

Ellerslie NZ Race 5: SKYCITY HORIZON UNCLE REMUS STAKES - 1200m



17 February 2024 - 2:52PM

Track Rating: Good 4, Weather: Fine, Rail Position: +6m

Section Field Time	es						Overall 1:09.60 (0:13.09)	L1000 0:56.52 (0:10.55)	L800 0:45.97 (0:11.04)	L600 0:34.93 (0:11.69)	L400 0:23.24 (0:11.44)	L200 0:11.81 (0:11.81)		
Position	#	Horse/Jockey	Barrier	Top Speed [km/h]	Fastest Section	First 400m							Margin	Distance Travelled From Winner [m]
1	1	PERICLES	4	70.0	0:10.69	0:24.26	1:09.60	0:56.03 [6]	0:45.34 [6]	0:34.39 [6]	0:22.82 [5]	0:11.68 [4]	1:09.60	
		Vincent Colgan		1000-800	1000-800		(0:13.56)	(0:10.69)	(0:10.95)	(0:11.56)	(0:11.14)	(0:11.68)		
2	7	JUST A FLOOZIE	8	69.3	0:10.62	0:24.02	1:09.71	0:56.31 [4]	0:45.69 [4]	0:34.75 [3]	0:23.12 [3]	0:11.87 [2]	0.7L	-5
		Warren Kennedy		1000-800	1000-800		(0:13.40)	(0:10.62)	(0:10.94)	(0:11.63)	(0:11.25)	(0:11.87)		
3	8	NO RAIN EVER	3	69.7	0:10.67	0:25.07	1:09.76	0:55.72 [9]	0:44.69 [9]	0:34.02 [9]	0:22.57 [9]	0:11.51 [8]	1.0L	+0
		Craig Grylls		800-600	800-600		(0:14.04)	(0:11.03)	(0:10.67)	(0:11.45)	(0:11.06)	(0:11.51)		
4	9	TOSSUFORIT	5	68.8	0:10.73	0:24.56	1:09.79	0:56.11 [7]	0:45.23 [7]	0:34.50 [7]	0:22.85 [7]	0:11.63 [7]	1.2L	-1
		Courtney Barnes		800-600	800-600		(0:13.68)	(0:10.88)	(0:10.73)	(0:11.65)	(0:11.22)	(0:11.63)		
5	3	TANGANYIKA	13	69.2	0:10.57	0:25.35	1:09.79	0:55.58 [10]	0:44.44 [10]	0:33.86 [10]	0:22.38 [11]	0:11.49 [10]	1.3L	+3
		Kazuya Asano		800-600	800-600		(0:14.21)	(0:11.14)	(0:10.57)	(0:11.48)	(0:10.89)	(0:11.49)		
6	11	FOXGLOVE	11	68.9	0:10.67	0:25.39	1:09.83	0:55.54 [11]	0:44.44 [11]	0:33.77 [11]	0:22.45 [10]	0:11.56 [9]	1.5L	-1
		Masahiro Hashizume		800-600	800-600		(0:14.28)	(0:11.10)	(0:10.67)	(0:11.32)	(0:10.89)	(0:11.56)		
7	12	MOET DOWN	2	68.7	0:10.70	0:24.23	1:09.86	0:56.33 [5]	0:45.63 [5]	0:34.68 [5]	0:23.02 [6]	0:11.84 [6]	1.7L	-4
		Sam Weatherley		1000-800	1000-800		(0:13.53)	(0:10.70)	(0:10.95)	(0:11.66)	(0:11.18)	(0:11.84)		
8	10	I'MUNSTOPPABLE	9	68.6	0:10.86	0:23.94	1:09.92	0:56.84 [1]	0:45.98 [3]	0:34.89 [4]	0:23.17 [4]	0:12.06 [3]	2.1L	+3
		Samantha Spratt		1000-800	1000-800		(0:13.08)	(0:10.86)	(0:11.09)	(0:11.72)	(0:11.11)	(0:12.06)		
9	5	MERCHANT QUEEN	7	69.6	0:10.49	0:23.63	1:10.13	0:56.99 [2]	0:46.50 [1]	0:35.47 [1]	0:23.78 [1]	0:12.34 [1]	3.5L	-4
		Michael McNab		1000-800	1000-800		(0:13.14)	(0:10.49)	(0:11.03)	(0:11.69)	(0:11.44)	(0:12.34)		
10	4	STAR OF JUSTICE	1	69.4	0:10.76	0:24.90	1:10.43	0:56.57 [8]	0:45.53 [8]	0:34.77 [8]	0:23.29 [8]	0:12.09 [11]	5.5L	-2
		Matthew Cameron		800-600	800-600		(0:13.86)	(0:11.04)	(0:10.76)	(0:11.48)	(0:11.20)	(0:12.09)		

Report Created: Sat 17 February 2024 13:18:52 GMT+11 (Note: Timing is based on positional data)

[] Position in running at each section and finish

ction

Background shading for fastest section

Saddle cloth number







Ellerslie NZ

Race 5: SKYCITY HORIZON UNCLE REMUS STAKES - 1200m



17 February 2024 - 2:52PM

Track Rating: Good 4, Weather: Fine, Rail Position: +6m

Section Field Tim	ies						Overall 1:09.60 (0:13.09)	L1000 0:56.52 (0:10.55)	L800 0:45.97 (0:11.04)	L600 0:34.93 (0:11.69)	L400 0:23.24 (0:11.44)	L200 0:11.81 (0:11.81)		
Position	#	Horse/Jockey	Barrier	Top Speed [km/h]	Fastest Section	First 400m	, ,	. ,	. ,	. ,	,	, ,	Margin	Distance Travelled From Winner [m]
11	2	SALTNESSE	10	70.2	0:10.48	0:23.68	1:10.59	0:57.39 [3]	0:46.91 [2]	0:35.88 [2]	0:24.12 [2]	0:12.60 [5]	6.6L	-1
		Kelly Myers		1000-800	1000-800		(0:13.20)	(0:10.48)	(0:11.03)	(0:11.76)	(0:11.52)	(0:12.60)		

Report Created: Sat 17 February 2024 13:18:52 GMT+11 (Note: Timing is based on positional data)

Position in running at each section and finish

No data available at this section

No data available

Background shading for fastest section

Saddle cloth number



Horse/Jockey Name PERICLES Finish Rank 1 Fastest Section Time (Section) 0:10.69 (L1000) Top Speed [km/h] (Section) 70.0 (L1000)

Finished

AUCKLAND THOROUGHBRED SINCE RACING 1874

Ellerslie NZ - Professional

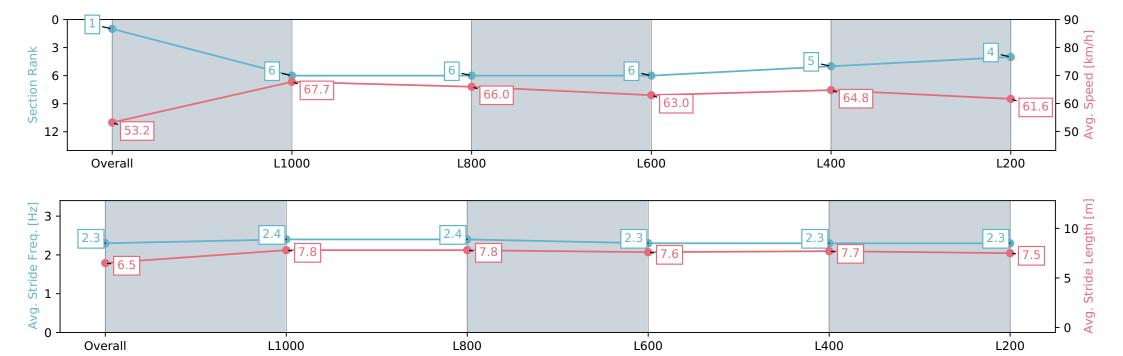
Race 5: SKYCITY HORIZON UNCLE REMUS STAKES - 1200m



17 February 2024 - 2:52PM

Track Rating: Good 4, Weather: Fine, Rail Position: +6m

Section	Overall	L1000	L800	L600	L400	L200
Section Times	1:09.60 [1] (0:13.56)	0:56.03 [6] (0:10.69)	0:45.34 [6] (0:10.95)	0:34.39 [6] (0:11.56)	0:22.82 [5] (0:11.14)	0:11.68 [4] (0:11.68)
Average Speed [km/h]	53.2	67.7	66.0	63.0	64.8	61.6
Top Speed [km/h]	63.9	70.0	69.4	64.6	65.2	64.3
Avg. Dist. to Rail [m]	2.8	1.5	0.8	1.9	4.0	4.4
Avg. Stride Freq. [Hz]	2.3	2.4	2.4	2.3	2.3	2.3
Avg. Stride Length [m]	6.5	7.8	7.8	7.6	7.7	7.5



Report Created: Sat 17 February 2024 13:18:55 GMT+11 (Note: Timing is based on positional data)

[] Ranking at each section and finish

-:--- No data available at this section

NA No data available



JUST A FLOOZIE
2

0:10.62 (L1000)

69.3 (L1000)

Finished

AUCKLAND THOROUGHBRED SINCE RACING 1874

Ellerslie NZ - Professional

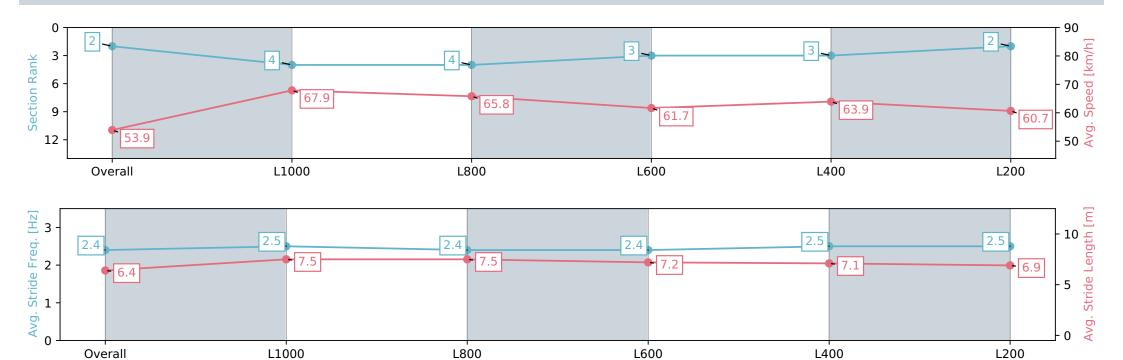
Race 5: SKYCITY HORIZON UNCLE REMUS STAKES - 1200m



17 February 2024 - 2:52PM

Track Rating: Good 4, Weather: Fine, Rail Position: +6m

Section	Overall	L1000	L800	L600	L400	L200
Section Times	1:09.71 [2] (0:13.40)	0:56.31 [4] (0:10.62)	0:45.69 [4] (0:10.94)	0:34.75 [3] (0:11.63)	0:23.12 [3] (0:11.25)	0:11.87 [2] (0:11.87)
Average Speed [km/h]	53.9	67.9	65.8	61.7	63.9	60.7
Top Speed [km/h]	66.5	69.3	68.2	62.6	64.7	64.0
Avg. Dist. to Rail [m]	5.1	0.6	0.9	0.8	0.8	2.0
Avg. Stride Freq. [Hz]	2.4	2.5	2.4	2.4	2.5	2.5
Avg. Stride Length [m]	6.4	7.5	7.5	7.2	7.1	6.9



Report Created: Sat 17 February 2024 13:18:59 GMT+11 (Note: Timing is based on positional data)

[] Ranking at each section and finish

-:--- No data available at this section

NA No data available

Horse/Jockey Name

Fastest Section Time (Section)

Top Speed [km/h] (Section)

Finish Rank



Horse/Jockey Name NO RAIN EVER Finish Rank 3 Fastest Section Time (Section) Top Speed [km/h] (Section) 69.7 (L800)

Finished

AUCKLAND THOROUGHBRED SINCE RACING 1874

Ellerslie NZ - Professional

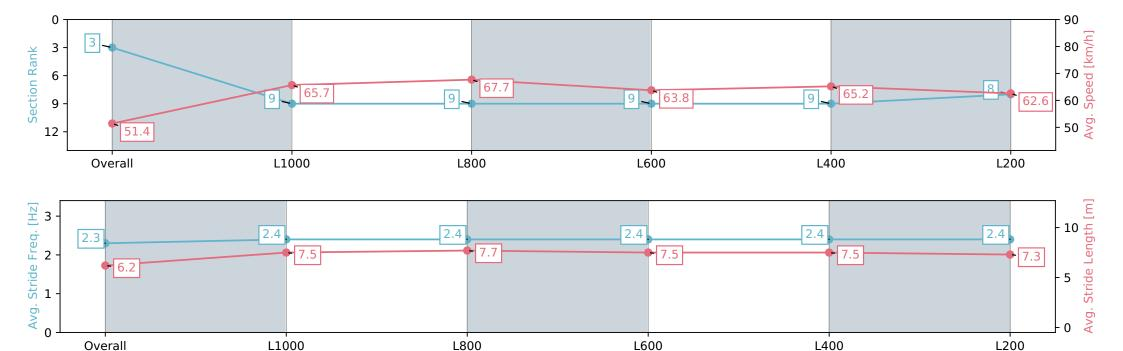
Race 5: SKYCITY HORIZON UNCLE REMUS STAKES - 1200m



17 February 2024 - 2:52PM

Track Rating: Good 4, Weather: Fine, Rail Position: +6m

Section	Overall	L1000	L800	L600	L400	L200
Section Times	1:09.76 [3] (0:14.04)	0:55.72 [9] (0:11.03)	0:44.69 [9] (0:10.67)	0:34.02 [9] (0:11.45)	0:22.57 [9] (0:11.06)	0:11.51 [8] (0:11.51)
Average Speed [km/h]	51.4	65.7	67.7	63.8	65.2	62.6
Top Speed [km/h]	63.2	67.4	69.7	65.2	66.2	64.6
Avg. Dist. to Rail [m]	2.2	1.4	0.8	2.2	5.5	7.0
Avg. Stride Freq. [Hz]	2.3	2.4	2.4	2.4	2.4	2.4
Avg. Stride Length [m]	6.2	7.5	7.7	7.5	7.5	7.3



Report Created: Sat 17 February 2024 13:19:02 GMT+11 (Note: Timing is based on positional data)

[] Ranking at each section and finish

-:--- No data available at this section

NA No data available



Horse/Jockey Name TOSSUFORIT Finish Rank 4 Fastest Section Time (Section) 0:10.73 (L800) Top Speed [km/h] (Section) 68.8 (L800)

Finished

Ellerslie NZ - Professional

Race 5: SKYCITY HORIZON UNCLE REMUS STAKES - 1200m



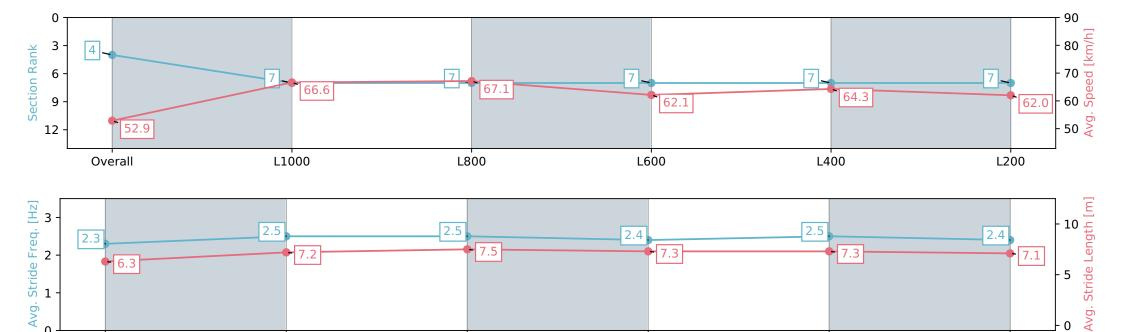
17 February 2024 - 2:52PM

Track Rating: Good 4, Weather: Fine, Rail Position: +6m

L400

Section	Overall	L1000	L800	L600	L400	L200
Section Times	1:09.79 [4] (0:13.68)	0:56.11 [7] (0:10.88)	0:45.23 [7] (0:10.73)	0:34.50 [7] (0:11.65)	0:22.85 [7] (0:11.22)	0:11.63 [7] (0:11.63)
Average Speed [km/h]	52.9	66.6	67.1	62.1	64.3	62.0
Top Speed [km/h]	63.6	68.6	68.8	63.4	65.5	64.8
Avg. Dist. to Rail [m]	3.5	1.8	0.7	1.2	3.8	6.2
Avg. Stride Freq. [Hz]	2.3	2.5	2.5	2.4	2.5	2.4
Avg. Stride Length [m]	6.3	7.2	7.5	7.3	7.3	7.1

AUCKLAND THOROUGHBRED SINCE RACING 1874



L600

L800

Report Created: Sat 17 February 2024 13:19:06 GMT+11 (Note: Timing is based on positional data)

L1000

[] Ranking at each section and finish

-:--- No data available at this section

Overall

NA No data available

Race State



L200

Horse/Jockey Name TANGANYIKA Finish Rank 5 Fastest Section Time (Section) 0:10.57 (L800) Top Speed [km/h] (Section) 69.2 (L800)

Finished

Ellerslie NZ - Professional

Race 5: SKYCITY HORIZON UNCLE REMUS STAKES - 1200m

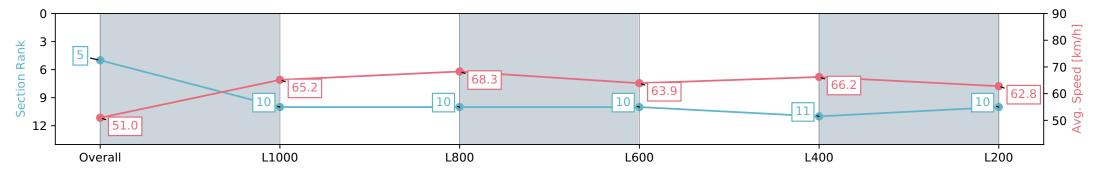


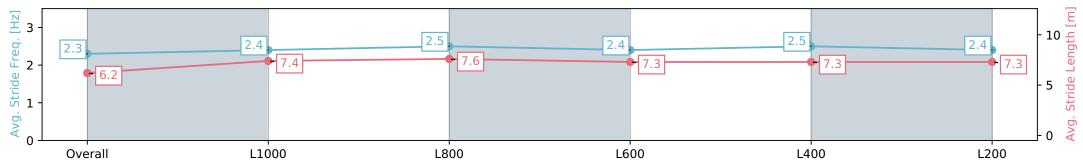
17 February 2024 - 2:52PM

Track Rating: Good 4, Weather: Fine, Rail Position: +6m

Section	Overall	L1000	L800	L600	L400	L200
Section Times	1:09.79 [5] (0:14.21)	0:55.58 [10] (0:11.14)	0:44.44 [10] (0:10.57)	0:33.86 [10] (0:11.48)	0:22.38 [11] (0:10.89)	0:11.49 [10] (0:11.49)
Average Speed [km/h]	51.0	65.2	68.3	63.9	66.2	62.8
Top Speed [km/h]	63.4	68.0	69.2	66.1	67.2	66.6
Avg. Dist. to Rail [m]	6.7	2.5	0.9	3.1	5.0	5.6
Avg. Stride Freq. [Hz]	2.3	2.4	2.5	2.4	2.5	2.4
Avg. Stride Length [m]	6.2	7.4	7.6	7.3	7.3	7.3

AUCKLAND THOROUGHBRED SINCE RACING 1874





Report Created: Sat 17 February 2024 13:19:09 GMT+11 (Note: Timing is based on positional data)

[] Ranking at each section and finish

:--.- No data available at this section

NA No data available



Horse/Jockey Name FOXGLOVE Finish Rank 6 Fastest Section Time (Section) 0:10.67 (L800) Top Speed [km/h] (Section) 68.9 (L800)

Finished

Ellerslie NZ - Professional

Race 5: SKYCITY HORIZON UNCLE REMUS STAKES - 1200m



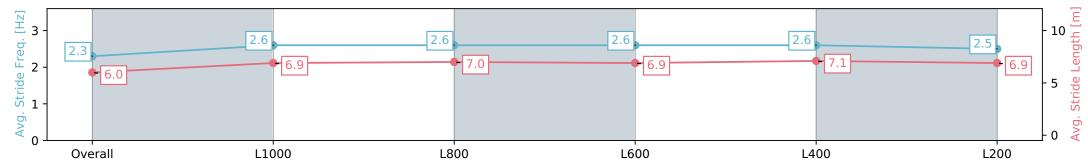
17 February 2024 - 2:52PM

Track Rating: Good 4, Weather: Fine, Rail Position: +6m

Section	Overall	L1000	L800	L600	L400	L200
Section Times	1:09.83 [6] (0:14.28)	0:55.54 [11] (0:11.10)	0:44.44 [11] (0:10.67)	0:33.77 [11] (0:11.32)	0:22.45 [10] (0:10.89)	0:11.56 [9] (0:11.56)
Average Speed [km/h]	50.5	65.2	67.7	64.1	66.2	62.2
Top Speed [km/h]	61.3	67.2	68.9	65.7	66.9	64.8
Avg. Dist. to Rail [m]	4.9	1.5	0.7	1.2	3.0	4.3
Avg. Stride Freq. [Hz]	2.3	2.6	2.6	2.6	2.6	2.5
Avg. Stride Length [m]	6.0	6.9	7.0	6.9	7.1	6.9

AUCKLAND THOROUGHBRED SINCE RACING 1874





Report Created: Sat 17 February 2024 13:19:12 GMT+11 (Note: Timing is based on positional data)

[] Ranking at each section and finish

-:--- No data available at this section

NA No data available



Horse/Jockey Name MOET DOWN Finish Rank 7 Fastest Section Time (Section) 0:10.70 (L1000) Top Speed [km/h] (Section) 68.7 (L1000)

Finished

AUCKLAND THOROUGHBRED SINCE RACING 1874

Ellerslie NZ - Professional

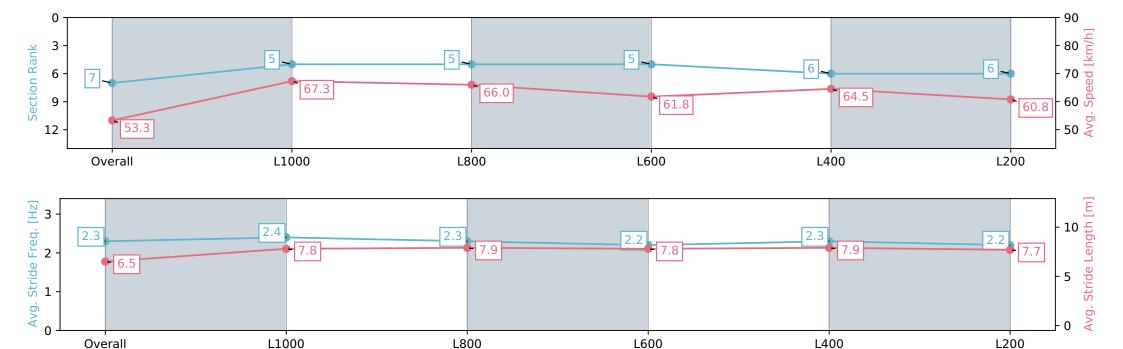
Race 5: SKYCITY HORIZON UNCLE REMUS STAKES - 1200m



17 February 2024 - 2:52PM

Track Rating: Good 4, Weather: Fine, Rail Position: +6m

Section	Overall	L1000	L800	L600	L400	L200
Section Times	1:09.86 [7] (0:13.53)	0:56.33 [5] (0:10.70)	0:45.63 [5] (0:10.95)	0:34.68 [5] (0:11.66)	0:23.02 [6] (0:11.18)	0:11.84 [6] (0:11.84)
Average Speed [km/h]	53.3	67.3	66.0	61.8	64.5	60.8
Top Speed [km/h]	64.9	68.7	68.3	63.1	65.3	63.6
Avg. Dist. to Rail [m]	0.8	0.4	0.6	0.6	0.8	1.6
Avg. Stride Freq. [Hz]	2.3	2.4	2.3	2.2	2.3	2.2
Avg. Stride Length [m]	6.5	7.8	7.9	7.8	7.9	7.7



Report Created: Sat 17 February 2024 13:19:16 GMT+11 (Note: Timing is based on positional data)

[] Ranking at each section and finish

-:--- No data available at this section

NA No data available



Horse/Jockey Name I'MUNSTOPPABLE Finish Rank 8 Fastest Section Time (Section) 0:10.86 (L1000) Top Speed [km/h] (Section) 68.6 (L1000)

Finished

Ellerslie NZ - Professional

Race 5: SKYCITY HORIZON UNCLE REMUS STAKES - 1200m



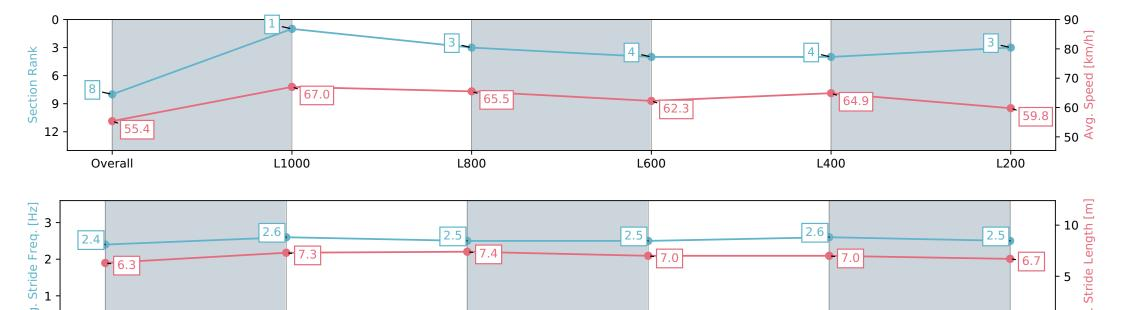
17 February 2024 - 2:52PM

Track Rating: Good 4, Weather: Fine, Rail Position: +6m

L400

Section	Overall	L1000	L800	L600	L400	L200
Section Times	1:09.92 [8] (0:13.08)	0:56.84 [1] (0:10.86)	0:45.98 [3] (0:11.09)	0:34.89 [4] (0:11.72)	0:23.17 [4] (0:11.11)	0:12.06 [3] (0:12.06)
Average Speed [km/h]	55.4	67.0	65.5	62.3	64.9	59.8
Top Speed [km/h]	66.6	68.6	68.5	63.5	66.1	63.5
Avg. Dist. to Rail [m]	5.5	2.8	2.1	2.5	3.4	2.6
Avg. Stride Freq. [Hz]	2.4	2.6	2.5	2.5	2.6	2.5
Avg. Stride Length [m]	6.3	7.3	7.4	7.0	7.0	6.7

AUCKLAND THOROUGHBRED SINCE RACING 1874



L600

L800

Report Created: Sat 17 February 2024 13:19:19 GMT+11 (Note: Timing is based on positional data)

L1000

[] Ranking at each section and finish

-:--- No data available at this section

Overall

NA No data available

Avg.

Race State



L200

Avg.

Horse/Jockey Name MERCHANT QUEEN Finish Rank 9 Fastest Section Time (Section) 0:10.49 (L1000) Top Speed [km/h] (Section) 69.6 (L1000)

Finished

Ellerslie NZ - Professional

Race 5: SKYCITY HORIZON UNCLE REMUS STAKES - 1200m

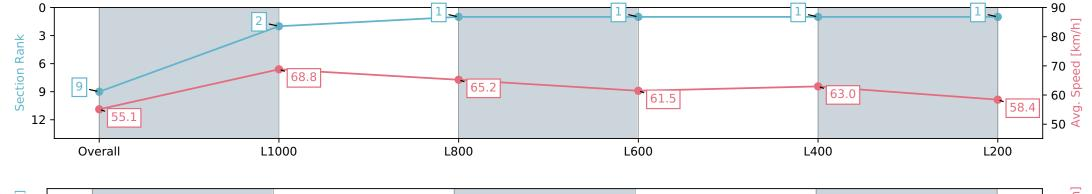


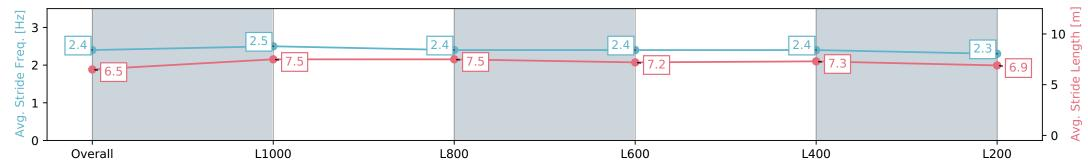
17 February 2024 - 2:52PM

Track Rating: Good 4, Weather: Fine, Rail Position: +6m

Section	Overall	L1000	L800	L600	L400	L200
	1:10.13 [9]	0:56.99 [2]	0:46.50 [1]	0:35.47 [1]	0:23.78 [1]	0:12.34 [1]
Section Times	(0:13.14)	(0:10.49)	(0:11.03)	(0:11.69)	(0:11.44)	(0:12.34)
Average Speed [km/h]	55.1	68.8	65.2	61.5	63.0	58.4
Top Speed [km/h]	67.2	69.6	67.6	62.5	64.1	62.2
Avg. Dist. to Rail [m]	4.2	1.1	0.7	0.5	0.4	0.3
Avg. Stride Freq. [Hz]	2.4	2.5	2.4	2.4	2.4	2.3
Avg. Stride Length [m]	6.5	7.5	7.5	7.2	7.3	6.9

AUCKLAND THOROUGHBRED SINCE RACING 1874





Report Created: Sat 17 February 2024 13:19:22 GMT+11 (Note: Timing is based on positional data)

[] Ranking at each section and finish

-:--- No data available at this section

NA No data available



Horse/Jockey Name STAR OF JUSTICE Finish Rank 10 Fastest Section Time (Section) 0:10.76 (L800) Top Speed [km/h] (Section) 69.4 (L800)

Finished

AUCKLAND THOROUGHBRED SINCE RACING 1874

Ellerslie NZ - Professional

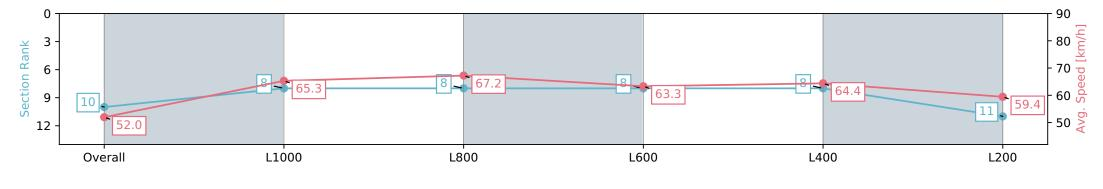
Race 5: SKYCITY HORIZON UNCLE REMUS STAKES - 1200m

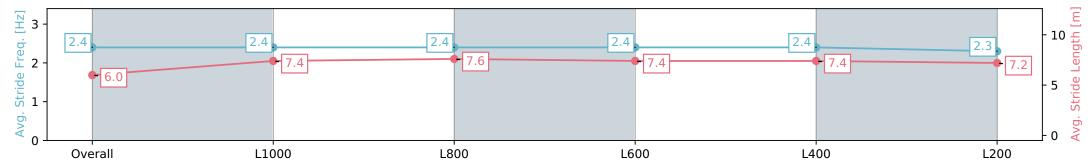


17 February 2024 - 2:52PM

Track Rating: Good 4, Weather: Fine, Rail Position: +6m

Section	Overall	L1000	L800	L600	L400	L200
Section Times	1:10.43 [10] (0:13.86)	0:56.57 [8] (0:11.04)	0:45.53 [8] (0:10.76)	0:34.77 [8] (0:11.48)	0:23.29 [8] (0:11.20)	0:12.09 [11] (0:12.09)
Average Speed [km/h]	52.0	65.3	67.2	63.3	64.4	59.4
Top Speed [km/h]	61.9	68.1	69.4	64.7	65.6	63.6
Avg. Dist. to Rail [m]	0.2	0.4	1.1	1.6	1.8	0.9
Avg. Stride Freq. [Hz]	2.4	2.4	2.4	2.4	2.4	2.3
Avg. Stride Length [m]	6.0	7.4	7.6	7.4	7.4	7.2





Report Created: Sat 17 February 2024 13:19:26 GMT+11 (Note: Timing is based on positional data)

[] Ranking at each section and finish

-:--- No data available at this section

NA No data available



Horse/Jockey Name SALTNESSE Finish Rank 11 Fastest Section Time (Section) 0:10.48 (L1000) Top Speed [km/h] (Section) 70.2 (L1000)

Finished

Ellerslie NZ - Professional

Race 5: SKYCITY HORIZON UNCLE REMUS STAKES - 1200m



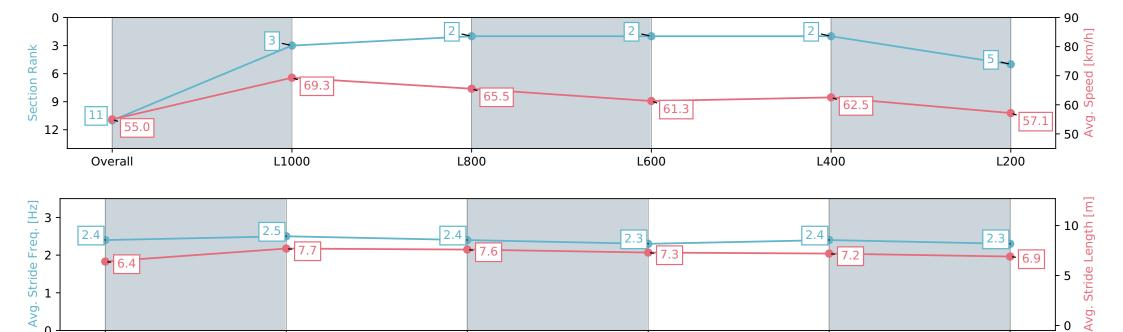
17 February 2024 - 2:52PM

Track Rating: Good 4, Weather: Fine, Rail Position: +6m

L400

Section	Overall	L1000	L800	L600	L400	L200
Section Times	1:10.59 [11] (0:13.20)	0:57.39 [3] (0:10.48)	0:46.91 [2] (0:11.03)	0:35.88 [2] (0:11.76)	0:24.12 [2] (0:11.52)	0:12.60 [5] (0:12.60)
Average Speed [km/h]	55.0	69.3	65.5	61.3	62.5	57.1
Top Speed [km/h]	67.5	70.2	68.1	62.7	63.9	61.3
Avg. Dist. to Rail [m]	6.3	2.6	0.7	0.6	2.1	2.6
Avg. Stride Freq. [Hz]	2.4	2.5	2.4	2.3	2.4	2.3
Avg. Stride Length [m]	6.4	7.7	7.6	7.3	7.2	6.9

AUCKLAND THOROUGHBRED SINCE RACING 1874



L600

L800

Report Created: Sat 17 February 2024 13:19:29 GMT+11 (Note: Timing is based on positional data)

L1000

[] Ranking at each section and finish

-:--- No data available at this section

Overall

NA No data available

Race State



L200