

Race 4: VICTORIA RACING CLUB 1500 - 1500m



17 February 2024 - 2:10PM

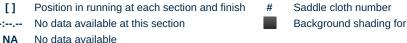
Track Rating: Good 4, Weather: Fine, Rail Position: +6m

Section Field Time	es						Overall 1:29.64 (0:07.78)	L1400 1:21.86 (0:11.26)	L1200 1:10.60 (0:12.14)	L1000 0:58.46 (0:12.25)	L800 0:46.21 (0:11.85)	L600 0:34.35 (0:11.62)	
Position	#	Horse/Jockey	Barrier	Top Speed [km/h]	Fastest Section	First 400m							Distance Travelled From Winner [m]
1	8	RUDYARD	12	66.5	0:07.78	0:25.00	1:29.64	1:21.86 [1]	1:10.60 [1]	0:58.46 [1]	0:46.19 [2]	0:34.19 [2]	
		Sam Weatherley		200-0	1400-1200		(0:07.78)	(0:11.26)	(0:12.14)	(0:12.27)	(0:12.00)	(0:11.45)	
2	1	OUR ALLEY CAT	5	66.8	0:07.81	0:25.30	1:29.87	1:22.06 [2]	1:10.52 [5]	0:58.37 [5]	0:46.03 [6]	0:34.05 [6]	+6
		Ace Lawson-Carroll		200-0	1400-1200		(0:07.81)	(0:11.54)	(0:12.15)	(0:12.34)	(0:11.98)	(0:11.44)	
3	2	AOTEA LAD	8	66.6	0:07.97	0:25.13	1:29.90	1:21.93 [6]	1:10.59 [4]	0:58.70 [2]	0:46.36 [3]	0:34.34 [3]	+13
		Jessica Allen		200-0	1400-1200		(0:07.97)	(0:11.34)	(0:11.89)	(0:12.34)	(0:12.02)	(0:11.62)	
4	11	HEART OF GOLD	3	66.5	0:07.89	0:25.19	1:29.91	1:22.02 [3]	1:10.62 [3]	0:58.54 [4]	0:46.32 [4]	0:34.32 [4]	+5
		Lynsey Satherley		200-0	1400-1200		(0:07.89)	(0:11.40)	(0:12.08)	(0:12.22)	(0:12.00)	(0:11.49)	
5	9	UDERZO	9	68.9	0:08.54	0:26.25	1:30.06	1:21.52 [12]	1:09.71 [12]	0:57.74 [12]	0:45.43 [12]	0:33.53 [12]	+7
		Masahiro Hashizume		200-0	1400-1200		(0:08.54)	(0:11.81)	(0:11.97)	(0:12.31)	(0:11.90)	(0:11.33)	
6	3	HARLECH	7	65.9	0:07.96	0:25.09	1:30.17	1:22.21 [4]	1:11.01 [2]	0:58.93 [3]	0:46.54 [5]	0:34.56 [5]	+9
		Bill Jacobson		1200-1000	1400-1200		(0:07.96)	(0:11.20)	(0:12.08)	(0:12.39)	(0:11.98)	(0:11.57)	
6	13	BELLA LUCE	11	67.1	0:08.43	0:26.23	1:30.17	1:21.74 [11]	1:09.87 [11]	0:57.93 [11]	0:45.60 [11]	0:33.71 [11]	+12
		Warren Kennedy		200-0	1400-1200		(0:08.43)	(0:11.87)	(0:11.94)	(0:12.33)	(0:11.89)	(0:11.36)	
8	12	DUBAI DIVA	10	66.5	0:08.05	0:25.99	1:30.23	1:22.18 [8]	1:10.16 [9]	0:58.22 [9]	0:45.85 [9]	0:33.94 [9]	+6
		Michael McNab		200-0	1400-1200		(0:08.05)	(0:12.02)	(0:11.94)	(0:12.37)	(0:11.91)	(0:11.37)	
9	5	AMUSEZ MOI	1	66.5	0:08.03	0:25.68	1:30.46	1:22.43 [7]	1:10.67 [7]	0:58.70 [8]	0:46.34 [7]	0:34.37 [8]	+5
		Matthew Cameron		200-0	1400-1200		(0:08.03)	(0:11.76)	(0:11.97)	(0:12.36)	(0:11.97)	(0:11.51)	
10	7	FIELD OF GOLD	2	66.3	0:08.15	0:25.95	1:30.58	1:22.43 [9]	1:10.48 [10]	0:58.47 [10]	0:46.19 [10]	0:34.21 [10]	+5
		Craig Grylls		200-0	1400-1200		(0:08.15)	(0:11.95)	(0:12.01)	(0:12.28)	(0:11.98)	(0:11.53)	

Report Created: Sat 17 February 2024 12:27:19 GMT+11 (Note: Timing is based on positional data)

Position in running at each section and finish

Background shading for fastest section





Page 1/16



Race 4: VICTORIA RACING CLUB 1500 - 1500m



17 February 2024 - 2:10PM

Track Rating: Good 4, Weather: Fine, Rail Position: +6m

Section Field Time	es						Overall 1:29.64 (0:07.78)	L1400 1:21.86 (0:11.26)	L1200 1:10.60 (0:12.14)	L1000 0:58.46 (0:12.25)	L800 0:46.21 (0:11.85)	L600 0:34.35 (0:11.62)	
Position	#	Horse/Jockey	Barrier	Top Speed [km/h]	Fastest Section	First 400m							Distance Travelled From Winner [m]
11	6	WORDSWORTH	4	64.2	0:07.96	0:25.64	1:30.88	1:22.92 [5]	1:11.13 [6]	0:59.14 [7]	0:46.75 [8]	0:34.94 [7]	+9
		Kelly Myers		200-0	1400-1200		(0:07.96)	(0:11.79)	(0:11.99)	(0:12.39)	(0:11.81)	(0:11.55)	
12	10	MASETTO	6	63.7	0:08.24	0:25.70	1:31.12	1:22.88 [10]	1:11.27 [8]	0:59.59 [6]	0:47.69 [1]	0:35.84 [1]	+12
		Per-Anders Graberg		400-200	1400-1200		(0:08.24)	(0:11.61)	(0:11.68)	(0:11.90)	(0:11.85)	(0:11.74)	





:--.- No data available at this section

No data available

Background shading for fastest section

Saddle cloth number





Race 4: VICTORIA RACING CLUB 1500 - 1500m



17 February 2024 - 2:10PM

Track Rating: Good 4, Weather: Fine, Rail Position: +6m

 Section
 L400
 L200

 Field Times
 0:22.73
 0:11.69

(0:11.04) (0:11.69)

							(0:11.04)	(0:11.69)			
Position	#	Horse/Jockey	Barrier	Top Speed [km/h]	Fastest Section	First 400m			Margin		Distance Travelled From Winner [m]
1	8	RUDYARD	12	66.5	0:07.78	0:25.00	0:22.74 [1]	0:11.70 [1]	1:29.64		
		Sam Weatherley		200-0	1400-1200		(0:11.04)	(0:11.70)			
2	1	OUR ALLEY CAT	5	66.8	0:07.81	0:25.30	0:22.61 [6]	0:11.68 [3]	1.6L		+6
		Ace Lawson-Carroll		200-0	1400-1200		(0:10.93)	(0:11.68)			
3	2	AOTEA LAD	8	66.6	0:07.97	0:25.13	0:22.72 [4]	0:11.67 [4]	1.7L		+13
		Jessica Allen		200-0	1400-1200		(0:11.05)	(0:11.67)			
4	11	HEART OF GOLD	3	66.5	0:07.89	0:25.19	0:22.83 [3]	0:11.76 [2]	1.9L		+5
		Lynsey Satherley		200-0	1400-1200		(0:11.07)	(0:11.76)			
5	9	UDERZO	9	68.9	0:08.54	0:26.25	0:22.20 [11]	0:11.49 [6]	2.8L		+7
		Masahiro Hashizume		200-0	1400-1200		(0:10.71)	(0:11.49)			
6	3	HARLECH	7	65.9	0:07.96	0:25.09	0:22.98 [5]	0:11.79 [5]	3.6L		+9
		Bill Jacobson		1200-1000	1400-1200		(0:11.19)	(0:11.79)			
6	13	BELLA LUCE	11	67.1	0:08.43	0:26.23	0:22.35 [10]	0:11.41 [10]	3.6L		+12
		Warren Kennedy		200-0	1400-1200		(0:10.94)	(0:11.41)			
8	12	DUBAI DIVA	10	66.5	0:08.05	0:25.99	0:22.57 [9]	0:11.59 [8]	4.0L		+6
		Michael McNab		200-0	1400-1200		(0:10.98)	(0:11.59)			
9	5	AMUSEZ MOI	1	66.5	0:08.03	0:25.68	0:22.86 [8]	0:11.87 [7]	5.5L		+5
		Matthew Cameron		200-0	1400-1200		(0:10.99)	(0:11.87)			
10	7	FIELD OF GOLD	2	66.3	0:08.15	0:25.95	0:22.68 [12]	0:11.60 [12]	6.3L		+5
		Craig Grylls		200-0	1400-1200		(0:11.08)	(0:11.60)			

Report Created: Sat 17 February 2024 12:27:19 GMT+11 (Note: Timing is based on positional data)

[] Position in running at each section and finish

Saddle cloth number

Background shading for fastest section

-:--.- No data available at this section

No data available





Race 4: VICTORIA RACING CLUB 1500 - 1500m



17 February 2024 - 2:10PM

Track Rating: Good 4, Weather: Fine, Rail Position: +6m

Section L400 L200 **Field Times** 0:22.73 0:11.69

> (0.11 04) (0.11 60)

							(0:11.04)	(0:11:09)		
Position	#	Horse/Jockey	Barrier	Top Speed [km/h]	Fastest Section	First 400m			Margin	Distance Travelled From Winner [m]
11	6	WORDSWORTH	4	64.2	0:07.96	0:25.64	0:23.39 [7]	0:12.00 [11]	8.3L	+9
		Kelly Myers		200-0	1400-1200		(0:11.39)	(0:12.00)		
12	10	MASETTO	6	63.7	0:08.24	0:25.70	0:24.10 [2]	0:12.47 [9]	9.9L	+12
		Per-Anders Grabera		400-200	1400-1200		(0:11.63)	(0:12.47)		





No data available at this section

No data available

NA

Saddle cloth number

Background shading for fastest section



Horse/Jockey Name RUDYARD

Finish Rank 1

Fastest Section Time (Section) 0:07.78 (Overall)

Top Speed [km/h] (Section) 66.5 (L400)

Finished

AUCKLAND THOROUGHBRED SINCE RACING 1874

Ellerslie NZ - Professional

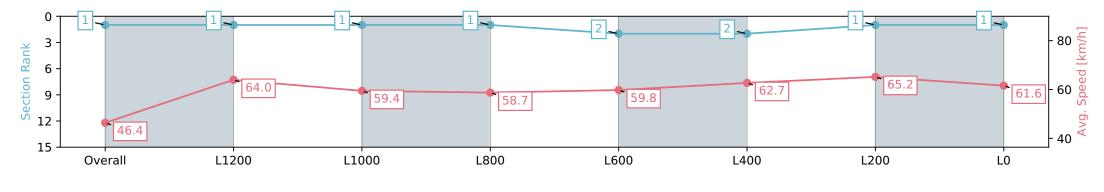
Race 4: VICTORIA RACING CLUB 1500 - 1500m

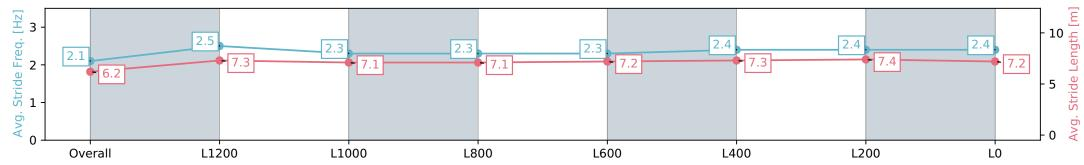


17 February 2024 - 2:10PM

Track Rating: Good 4, Weather: Fine, Rail Position: +6m

Section	Overall	L1200	L1000	L800	L600	L400	L200	L0
Section Times	1:29.64 [1] (0:07.78)	1:21.86 [1] (0:11.26)	1:10.60 [1] (0:12.14)	0:58.46 [1] (0:12.27)	0:46.19 [2] (0:12.00)	0:34.19 [2] (0:11.45)	0:22.74 [1] (0:11.04)	0:11.70 [1] (0:11.70)
Average Speed [km/h]	46.4	64.0	59.4	58.7	59.8	62.7	65.2	61.6
Top Speed [km/h]	63.5	65.0	61.6	59.3	60.8	65.5	66.5	64.5
Avg. Dist. to Rail [m]	11.0	2.4	0.3	0.2	0.3	0.5	1.2	0.4
Avg. Stride Freq. [Hz]	2.1	2.5	2.3	2.3	2.3	2.4	2.4	2.4
Avg. Stride Length [m]	6.2	7.3	7.1	7.1	7.2	7.3	7.4	7.2





Report Created: Sat 17 February 2024 12:27:23 GMT+11 (Note: Timing is based on positional data)

[] Ranking at each section and finish

:--.- No data available at this section

NA No data available



Horse/Jockey Name
OUR ALLEY CAT

Finish Rank
2

Fastest Section Time (Section)
0:07.81 (Overall)

Top Speed [km/h] (Section)
66.8 (L400)

Finished

AUCKLAND THOROUGHBRED SINCE RACING 1874

Ellerslie NZ - Professional

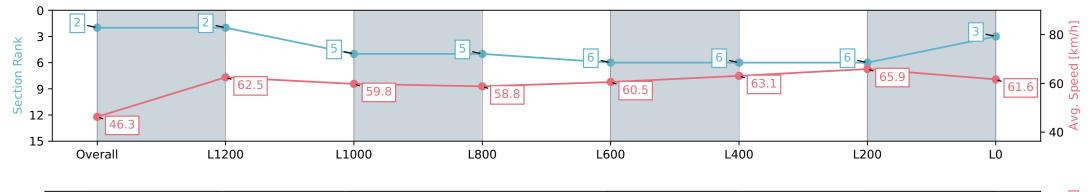
Race 4: VICTORIA RACING CLUB 1500 - 1500m

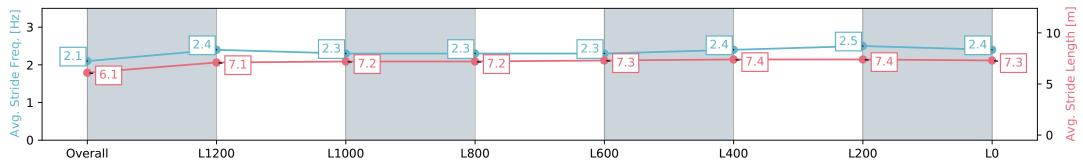


17 February 2024 - 2:10PM

Track Rating: Good 4, Weather: Fine, Rail Position: +6m

Section	Overall	L1200	L1000	L800	L600	L400	L200	L0
Section Times	1:29.87 [2] (0:07.81)	1:22.06 [2] (0:11.54)	1:10.52 [5] (0:12.15)	0:58.37 [5] (0:12.34)	0:46.03 [6] (0:11.98)	0:34.05 [6] (0:11.44)	0:22.61 [6] (0:10.93)	0:11.68 [3] (0:11.68)
Average Speed [km/h]	46.3	62.5	59.8	58.8	60.5	63.1	65.9	61.6
Top Speed [km/h]	60.1	63.9	62.4	59.7	61.3	65.8	66.8	64.9
Avg. Dist. to Rail [m]	6.6	2.8	3.2	2.8	1.4	0.5	0.6	1.5
Avg. Stride Freq. [Hz]	2.1	2.4	2.3	2.3	2.3	2.4	2.5	2.4
Avg. Stride Length [m]	6.1	7.1	7.2	7.2	7.3	7.4	7.4	7.3





Report Created: Sat 17 February 2024 12:27:26 GMT+11 (Note: Timing is based on positional data)

[] Ranking at each section and finish

-:--- No data available at this section

NA No data available



Horse/Jockey Name AOTEA LAD

Finish Rank 3

Fastest Section Time (Section) 0:07.97 (Overall)

Top Speed [km/h] (Section) 66.6 (L400)

Finished

AUCKLAND THOROUGHBRED SINCE RACING 1874

Ellerslie NZ - Professional

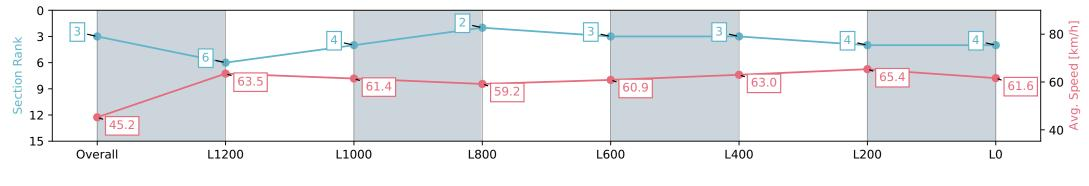
Race 4: VICTORIA RACING CLUB 1500 - 1500m

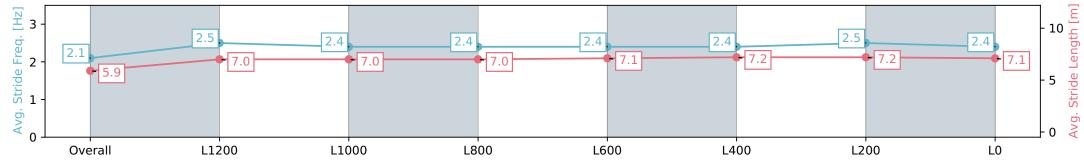


17 February 2024 - 2:10PM

Track Rating: Good 4, Weather: Fine, Rail Position: +6m

Section	Overall	L1200	L1000	L800	L600	L400	L200	L0
Section Times	1:29.90 [3] (0:07.97)	1:21.93 [6] (0:11.34)	1:10.59 [4] (0:11.89)	0:58.70 [2] (0:12.34)	0:46.36 [3] (0:12.02)	0:34.34 [3] (0:11.62)	0:22.72 [4] (0:11.05)	0:11.67 [4] (0:11.67)
Average Speed [km/h]	45.2	63.5	61.4	59.2	60.9	63.0	65.4	61.6
Top Speed [km/h]	60.0	66.4	64.5	61.1	62.0	64.5	66.6	64.7
Avg. Dist. to Rail [m]	8.7	4.4	5.1	4.2	3.4	3.0	4.4	5.1
Avg. Stride Freq. [Hz]	2.1	2.5	2.4	2.4	2.4	2.4	2.5	2.4
Avg. Stride Length [m]	5.9	7.0	7.0	7.0	7.1	7.2	7.2	7.1





Report Created: Sat 17 February 2024 12:27:29 GMT+11 (Note: Timing is based on positional data)

[] Ranking at each section and finish

:--.- No data available at this section

NA No data available



Horse/Jockey Name HEART OF GOLD

Finish Rank 4

Fastest Section Time (Section) 0:07.89 (Overall)

Top Speed [km/h] (Section) 66.5 (L400)

Finished

AUCKLAND THOROUGHBRED SINCE RACING 1874

Ellerslie NZ - Professional

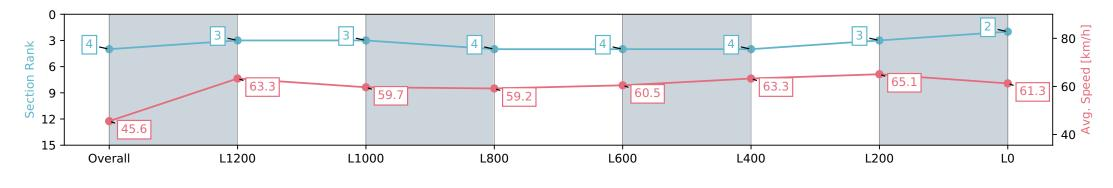
Race 4: VICTORIA RACING CLUB 1500 - 1500m

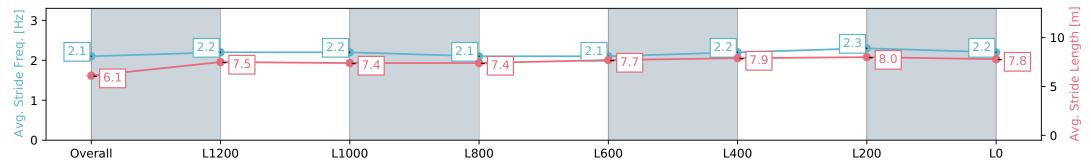


17 February 2024 - 2:10PM

Track Rating: Good 4, Weather: Fine, Rail Position: +6m

Section	Overall	L1200	L1000	L800	L600	L400	L200	L0
Section Times	1:29.91 [4] (0:07.89)	1:22.02 [3] (0:11.40)	1:10.62 [3] (0:12.08)	0:58.54 [4] (0:12.22)	0:46.32 [4] (0:12.00)	0:34.32 [4] (0:11.49)	0:22.83 [3] (0:11.07)	0:11.76 [2] (0:11.76)
Average Speed [km/h]	45.6	63.3	59.7	59.2	60.5	63.3	65.1	61.3
Top Speed [km/h]	62.6	63.8	63.4	59.6	61.8	64.7	66.5	64.1
Avg. Dist. to Rail [m]	3.7	0.8	1.3	1.2	1.3	1.6	2.3	3.9
Avg. Stride Freq. [Hz]	2.1	2.2	2.2	2.1	2.1	2.2	2.3	2.2
Avg. Stride Length [m]	6.1	7.5	7.4	7.4	7.7	7.9	8.0	7.8





Report Created: Sat 17 February 2024 12:27:32 GMT+11 (Note: Timing is based on positional data)

[] Ranking at each section and finish

:--.- No data available at this section

NA No data available



Horse/Jockey Name
UDERZO
Finish Rank
5
Fastest Section Time (Section)
0:08.54 (Overall)
Top Speed [km/h] (Section)
68.9 (L400)

Finished

AUCKLAND THOROUGHBRED SINCE RACING 1874

Ellerslie NZ - Professional

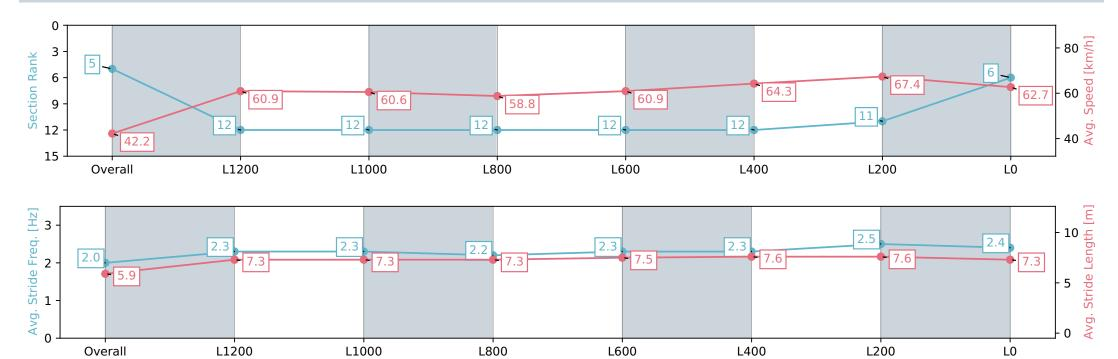
Race 4: VICTORIA RACING CLUB 1500 - 1500m



17 February 2024 - 2:10PM

Track Rating: Good 4, Weather: Fine, Rail Position: +6m

Section	Overall	L1200	L1000	L800	L600	L400	L200	L0
Section Times	1:30.06 [5] (0:08.54)	1:21.52 [12] (0:11.81)	1:09.71 [12] (0:11.97)	0:57.74 [12] (0:12.31)	0:45.43 [12] (0:11.90)	0:33.53 [12] (0:11.33)	0:22.20 [11] (0:10.71)	0:11.49 [6] (0:11.49)
Average Speed [km/h]	42.2	60.9	60.6	58.8	60.9	64.3	67.4	62.7
Top Speed [km/h]	60.9	62.3	62.5	59.5	63.5	65.7	68.9	65.6
Avg. Dist. to Rail [m]	8.3	1.3	1.9	1.7	1.6	1.9	4.7	6.0
Avg. Stride Freq. [Hz]	2.0	2.3	2.3	2.2	2.3	2.3	2.5	2.4
Avg. Stride Length [m]	5.9	7.3	7.3	7.3	7.5	7.6	7.6	7.3



Report Created: Sat 17 February 2024 12:27:35 GMT+11 (Note: Timing is based on positional data)

[] Ranking at each section and finish

-:--.- No data available at this section

NA No data available



Horse/Jockey Name HARLECH

Finish Rank 6

Fastest Section Time (Section) 0:07.96 (Overall)

Top Speed [km/h] (Section) 65.9 (L1400)

Finished

AUCKLAND THOROUGHBRED SINCE RACING 1874

Ellerslie NZ - Professional

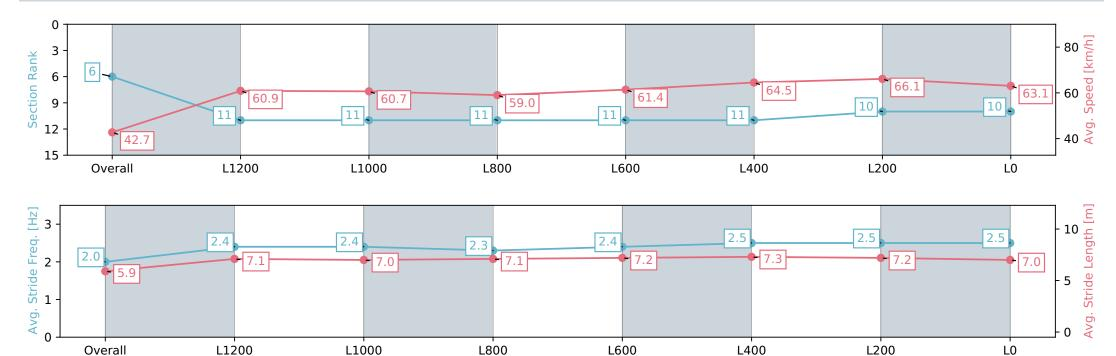
Race 4: VICTORIA RACING CLUB 1500 - 1500m



17 February 2024 - 2:10PM

Track Rating: Good 4, Weather: Fine, Rail Position: +6m

Section Overall L1200 L1000 L800 L600 L400 L200 L0 Section Times 1:30.17 [6] (0:07.96) 1:22.21 [4] (0:11.20) 1:11.01 [2] (0:12.08) 0:58.93 [3] (0:12.39) 0:46.54 [5] (0:11.57) 0:34.56 [5] (0:11.19) 0:22.98 [5] (0:11.79) Average Speed [km/h] 45.2 64.4 59.9 58.6 60.8 62.9 64.4 61.2 Top Speed [km/h] 62.2 65.9 62.9 59.8 62.9 64.2 65.6 64.0 Avg. Dist. to Rail [m] 7.4 2.8 2.3 2.4 1.9 2.3 4.6 7.6 Avg. Stride Freq. [Hz] 2.2 2.4 2.3 2.3 2.3 2.3 2.3 2.3 2.3 2.3 2.3 2.3 2.3 3.6 7.5 7.5 7.3									
Section Times (0:07.96) (0:11.20) (0:12.08) (0:12.39) (0:11.98) (0:11.57) (0:11.19) (0:11.79) Average Speed [km/h] 45.2 64.4 59.9 58.6 60.8 62.9 64.4 61.2 Top Speed [km/h] 62.2 65.9 62.9 59.8 62.9 64.2 65.6 64.0 Avg. Dist. to Rail [m] 7.4 2.8 2.3 2.4 1.9 2.3 4.6 7.6 Avg. Stride Freq. [Hz] 2.2 2.4 2.3 2.3 2.3 2.3 2.3 2.3 2.3 2.3	Section	Overall	L1200	L1000	L800	L600	L400	L200	L0
Top Speed [km/h] 62.2 65.9 62.9 59.8 62.9 64.2 65.6 64.0 Avg. Dist. to Rail [m] 7.4 2.8 2.3 2.4 1.9 2.3 4.6 7.6 Avg. Stride Freq. [Hz] 2.2 2.4 2.3 2.3 2.3 2.3 2.3 2.3 2.3 2.3	Section Times								
Avg. Dist. to Rail [m] 7.4 2.8 2.3 2.4 1.9 2.3 4.6 7.6 Avg. Stride Freq. [Hz] 2.2 2.4 2.3 2.3 2.3 2.3 2.4 2.3	Average Speed [km/h]	45.2	64.4	59.9	58.6	60.8	62.9	64.4	61.2
Avg. Stride Freq. [Hz] 2.2 2.4 2.3 2.3 2.3 2.3 2.3 2.4 2.3	Top Speed [km/h]	62.2	65.9	62.9	59.8	62.9	64.2	65.6	64.0
	Avg. Dist. to Rail [m]	7.4	2.8	2.3	2.4	1.9	2.3	4.6	7.6
Avg. Stride Length [m] 5.8 7.3 7.1 7.1 7.3 7.5 7.5 7.5	Avg. Stride Freq. [Hz]	2.2	2.4	2.3	2.3	2.3	2.3	2.4	2.3
	Avg. Stride Length [m]	5.8	7.3	7.1	7.1	7.3	7.5	7.5	7.3



Report Created: Sat 17 February 2024 12:27:39 GMT+11 (Note: Timing is based on positional data)

[] Ranking at each section and finish

-:--- No data available at this section

NA No data available



Horse/Jockey Name

BELLA LUCE

Finish Rank

6

Fastest Section Time (Section)

Top Speed [km/h] (Section)

67.1 (L400)

Finished

AUCKLAND THOROUGHBRED SINCE RACING 1874

Ellerslie NZ - Professional

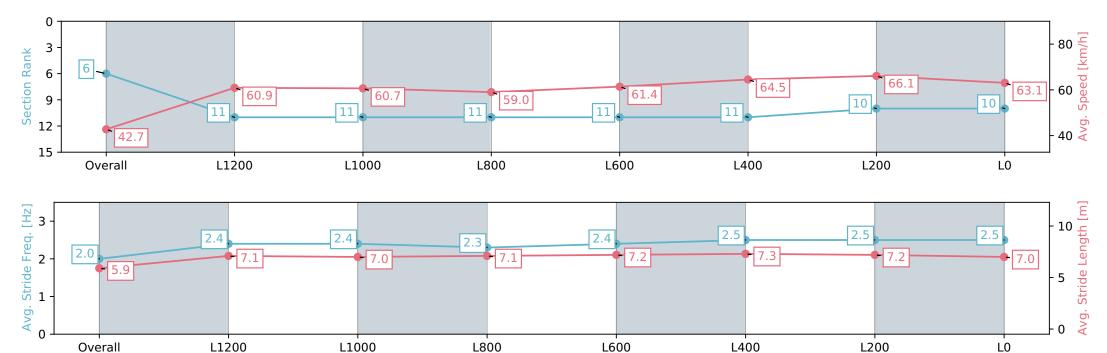
Race 4: VICTORIA RACING CLUB 1500 - 1500m



17 February 2024 - 2:10PM

Track Rating: Good 4, Weather: Fine, Rail Position: +6m

Section	Overall	L1200	L1000	L800	L600	L400	L200	L0
Section Times	1:30.17 [6] (0:08.43)	1:21.74 [11] (0:11.87)	1:09.87 [11] (0:11.94)	0:57.93 [11] (0:12.33)	0:45.60 [11] (0:11.89)	0:33.71 [11] (0:11.36)	0:22.35 [10] (0:10.94)	0:11.41 [10] (0:11.41)
Average Speed [km/h]	42.7	60.9	60.7	59.0	61.4	64.5	66.1	63.1
Top Speed [km/h]	59.5	62.3	62.1	60.5	63.2	65.9	67.1	65.0
Avg. Dist. to Rail [m]	9.8	2.1	2.9	2.9	2.9	3.1	9.1	11.2
Avg. Stride Freq. [Hz]	2.0	2.4	2.4	2.3	2.4	2.5	2.5	2.5
Avg. Stride Length [m]	5.9	7.1	7.0	7.1	7.2	7.3	7.2	7.0



Report Created: Sat 17 February 2024 12:27:42 GMT+11 (Note: Timing is based on positional data)

[] Ranking at each section and finish

-:--- No data available at this section

NA No data available



Horse/Jockey Name

DUBAI DIVA

Finish Rank

8

Fastest Section Time (Section)

Top Speed [km/h] (Section)

66.5 (L400)

Finished

AUCKLAND THOROUGHBRED SINCE RACING 1874

Ellerslie NZ - Professional

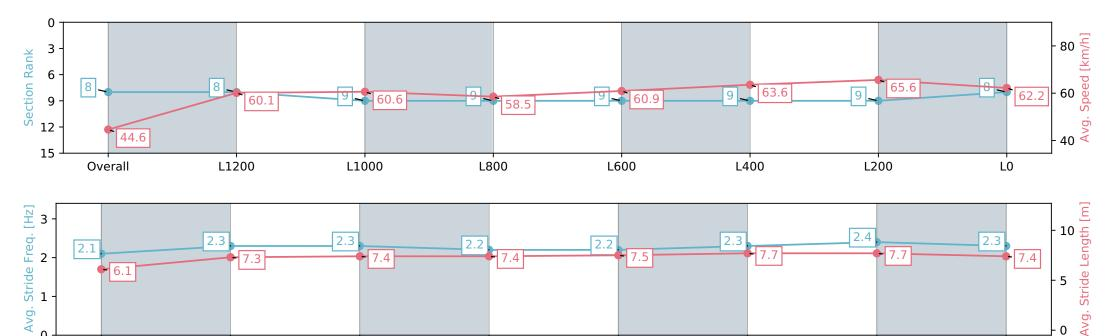
Race 4: VICTORIA RACING CLUB 1500 - 1500m



17 February 2024 - 2:10PM

Track Rating: Good 4, Weather: Fine, Rail Position: +6m

Overall	L1200	L1000	L800	L600	L400	L200	L0
1:30.23 [8] (0:08.05)	1:22.18 [8] (0:12.02)	1:10.16 [9] (0:11.94)	0:58.22 [9] (0:12.37)	0:45.85 [9] (0:11.91)	0:33.94 [9] (0:11.37)	0:22.57 [9] (0:10.98)	0:11.59 [8] (0:11.59)
44.6	60.1	60.6	58.5	60.9	63.6	65.6	62.2
59.5	60.4	62.8	59.7	62.6	65.9	66.5	65.4
9.6	4.3	2.4	1.8	1.7	0.8	4.1	7.5
2.1	2.3	2.3	2.2	2.2	2.3	2.4	2.3
6.1	7.3	7.4	7.4	7.5	7.7	7.7	7.4
	1:30.23 [8] (0:08.05) 44.6 59.5 9.6 2.1	1:30.23 [8] 1:22.18 [8] (0:08.05) (0:12.02) 44.6 60.1 59.5 60.4 9.6 4.3 2.1 2.3	1:30.23 [8] 1:22.18 [8] 1:10.16 [9] (0:08.05) (0:12.02) (0:11.94) 44.6 60.1 60.6 59.5 60.4 62.8 9.6 4.3 2.4 2.1 2.3 2.3	1:30.23 [8] 1:22.18 [8] 1:10.16 [9] 0:58.22 [9] (0:08.05) (0:12.02) (0:11.94) (0:12.37) 44.6 60.1 60.6 58.5 59.5 60.4 62.8 59.7 9.6 4.3 2.4 1.8 2.1 2.3 2.3 2.2	1:30.23 [8] (0:08.05) 1:22.18 [8] (0:11.94) 1:10.16 [9] (0:12.37) 0:45.85 [9] (0:11.91) 44.6 60.1 60.6 58.5 60.9 59.5 60.4 62.8 59.7 62.6 9.6 4.3 2.4 1.8 1.7 2.1 2.3 2.3 2.2 2.2	1:30.23 [8] (0:08.05) 1:22.18 [8] (0:11.94) 1:10.16 [9] (0:12.37) 0:45.85 [9] (0:11.91) 0:33.94 [9] (0:11.37) 44.6 60.1 60.6 58.5 60.9 63.6 59.5 60.4 62.8 59.7 62.6 65.9 9.6 4.3 2.4 1.8 1.7 0.8 2.1 2.3 2.3 2.2 2.2 2.3	1:30.23 [8] (0:08.05) 1:22.18 [8] (0:12.02) 1:10.16 [9] (0:12.37) 0:58.22 [9] (0:12.37) 0:45.85 [9] (0:11.91) 0:33.94 [9] (0:11.37) 0:22.57 [9] (0:10.98) 44.6 60.1 60.6 58.5 60.9 63.6 65.6 59.5 60.4 62.8 59.7 62.6 65.9 66.5 9.6 4.3 2.4 1.8 1.7 0.8 4.1 2.1 2.3 2.3 2.2 2.2 2.3 2.4



L600

L400

L800

Report Created: Sat 17 February 2024 12:27:45 GMT+11 (Note: Timing is based on positional data)

L1000

L1200

[] Ranking at each section and finish

-:--- No data available at this section

Overall

NA No data available

Race State



L0

L200

Horse/Jockey Name AMUSEZ MOI

Finish Rank 9

Fastest Section Time (Section) 0:08.03 (Overall)

Top Speed [km/h] (Section) 66.5 (L400)

Finished

AUCKLAND THOROUGHBRED SINCE RACING 1874

Ellerslie NZ - Professional

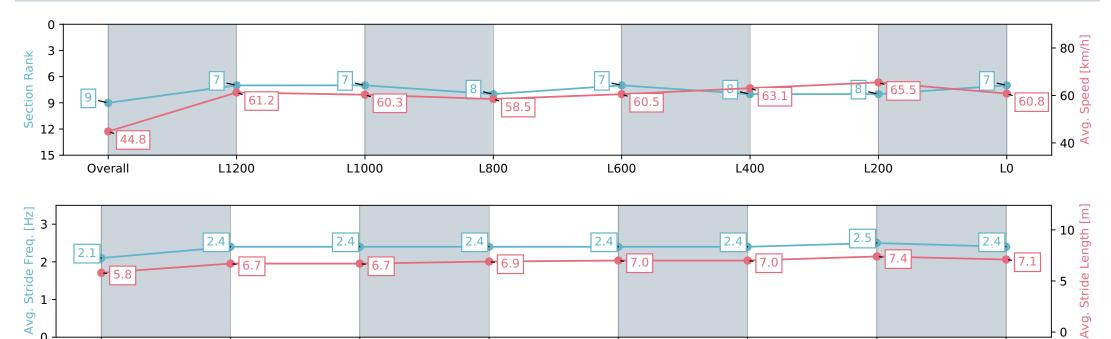
Race 4: VICTORIA RACING CLUB 1500 - 1500m



17 February 2024 - 2:10PM

Track Rating: Good 4, Weather: Fine, Rail Position: +6m

Section	Overall	L1200	L1000	L800	L600	L400	L200	L0
Section Times	1:30.46 [9] (0:08.03)	1:22.43 [7] (0:11.76)	1:10.67 [7] (0:11.97)	0:58.70 [8] (0:12.36)	0:46.34 [7] (0:11.97)	0:34.37 [8] (0:11.51)	0:22.86 [8] (0:10.99)	0:11.87 [7] (0:11.87)
Average Speed [km/h]	44.8	61.2	60.3	58.5	60.5	63.1	65.5	60.8
Top Speed [km/h]	58.8	62.9	62.7	59.3	61.5	65.2	66.5	64.5
Avg. Dist. to Rail [m]	1.3	0.5	1.2	1.1	1.3	1.6	2.4	3.4
Avg. Stride Freq. [Hz]	2.1	2.4	2.4	2.4	2.4	2.4	2.5	2.4
Avg. Stride Length [m]	5.8	6.7	6.7	6.9	7.0	7.0	7.4	7.1



L600

L400

L800

Report Created: Sat 17 February 2024 12:27:49 GMT+11 (Note: Timing is based on positional data)

L1000

L1200

[] Ranking at each section and finish

-:--- No data available at this section

Overall

NA No data available

Race State



L200

L0

Horse/Jockey Name FIELD OF GOLD

Finish Rank 10

Fastest Section Time (Section) 0:08.15 (Overall)

Top Speed [km/h] (Section) 66.3 (L400)

Finished

AUCKLAND THOROUGHBRED SINCE RACING 1874

Ellerslie NZ - Professional

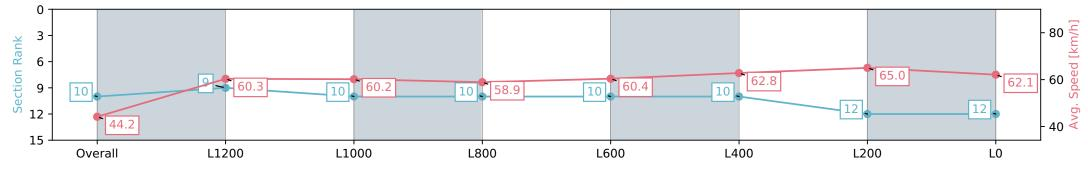
Race 4: VICTORIA RACING CLUB 1500 - 1500m

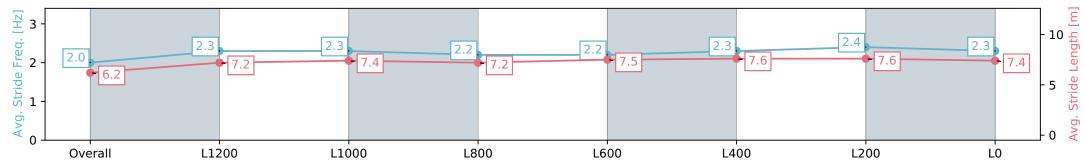


17 February 2024 - 2:10PM

Track Rating: Good 4, Weather: Fine, Rail Position: +6m

Overall	L1200	L1000	L800	L600	L400	L200	L0
1:30.58 [10] (0:08.15)	1:22.43 [9] (0:11.95)	1:10.48 [10] (0:12.01)	0:58.47 [10] (0:12.28)	0:46.19 [10] (0:11.98)	0:34.21 [10] (0:11.53)	0:22.68 [12] (0:11.08)	0:11.60 [12] (0:11.60)
44.2	60.3	60.2	58.9	60.4	62.8	65.0	62.1
59.8	62.4	62.5	60.5	61.1	64.6	66.3	64.2
2.6	1.5	1.6	1.2	1.3	1.1	1.0	0.4
2.0	2.3	2.3	2.2	2.2	2.3	2.4	2.3
6.2	7.2	7.4	7.2	7.5	7.6	7.6	7.4
	1:30.58 [10] (0:08.15) 44.2 59.8 2.6 2.0	1:30.58 [10] 1:22.43 [9] (0:08.15) (0:11.95) 44.2 60.3 59.8 62.4 2.6 1.5 2.0 2.3	1:30.58 [10] 1:22.43 [9] 1:10.48 [10] (0:08.15) (0:11.95) (0:12.01) 44.2 60.3 60.2 59.8 62.4 62.5 2.6 1.5 1.6 2.0 2.3 2.3	1:30.58 [10] 1:22.43 [9] 1:10.48 [10] 0:58.47 [10] (0:08.15) (0:11.95) (0:12.01) (0:12.28) 44.2 60.3 60.2 58.9 59.8 62.4 62.5 60.5 2.6 1.5 1.6 1.2 2.0 2.3 2.3 2.2	1:30.58 [10] 1:22.43 [9] 1:10.48 [10] 0:58.47 [10] 0:46.19 [10] (0:08.15) (0:11.95) (0:12.01) (0:12.28) (0:11.98) 44.2 60.3 60.2 58.9 60.4 59.8 62.4 62.5 60.5 61.1 2.6 1.5 1.6 1.2 1.3 2.0 2.3 2.3 2.2 2.2	1:30.58 [10] 1:22.43 [9] 1:10.48 [10] 0:58.47 [10] 0:46.19 [10] 0:34.21 [10] (0:08.15) (0:11.95) (0:12.01) (0:12.28) (0:11.98) (0:11.53) 44.2 60.3 60.2 58.9 60.4 62.8 59.8 62.4 62.5 60.5 61.1 64.6 2.6 1.5 1.6 1.2 1.3 1.1 2.0 2.3 2.3 2.2 2.2 2.3	1:30.58 [10] 1:22.43 [9] 1:10.48 [10] 0:58.47 [10] 0:46.19 [10] 0:34.21 [10] 0:22.68 [12] (0:08.15) (0:11.95) (0:12.01) (0:12.28) (0:11.98) (0:11.53) (0:11.08) 44.2 60.3 60.2 58.9 60.4 62.8 65.0 59.8 62.4 62.5 60.5 61.1 64.6 66.3 2.6 1.5 1.6 1.2 1.3 1.1 1.0 2.0 2.3 2.3 2.2 2.2 2.3 2.4





Report Created: Sat 17 February 2024 12:27:52 GMT+11 (Note: Timing is based on positional data)

[] Ranking at each section and finish

-:--- No data available at this section

NA No data available



Horse/Jockey Name WORDSWORTH

Finish Rank 11

Fastest Section Time (Section) 0:07.96 (Overall)

Top Speed [km/h] (Section) 64.2 (L400)

Finished

AUCKLAND THOROUGHBRED SINCE RACING 1874

Ellerslie NZ - Professional

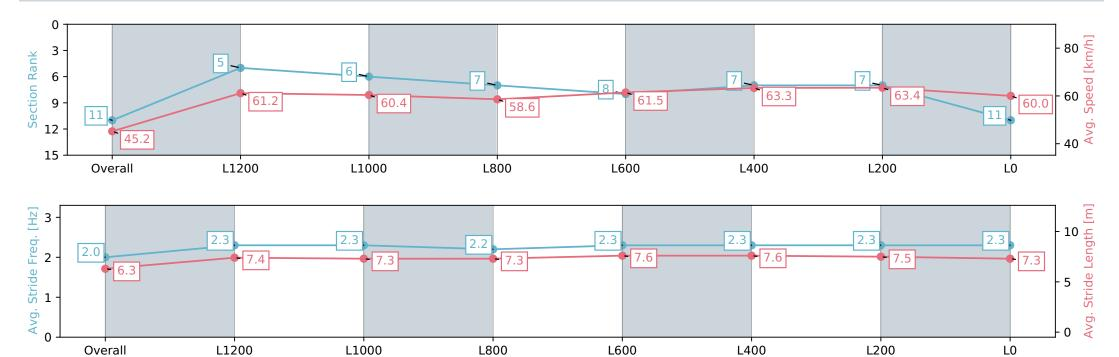
Race 4: VICTORIA RACING CLUB 1500 - 1500m



17 February 2024 - 2:10PM

Track Rating: Good 4, Weather: Fine, Rail Position: +6m

Section times									
Section Times (0:07.96) (0:11.79) (0:11.99) (0:12.39) (0:11.81) (0:11.55) (0:11.39) (0:12.00) Average Speed [km/h] 45.2 61.2 60.4 58.6 61.5 63.3 63.4 60.0 Top Speed [km/h] 59.6 62.6 62.5 59.3 62.6 64.1 64.2 62.1 Avg. Dist. to Rail [m] 5.2 2.2 2.4 2.0 1.9 2.8 6.4 8.1 Avg. Stride Freq. [Hz] 2.0 2.3 2.3 2.2 2.3 2.3 2.3 2.3 2.3	Section	Overall	L1200	L1000	L800	L600	L400	L200	L0
Top Speed [km/h] 59.6 62.6 62.5 59.3 62.6 64.1 64.2 62.1 Avg. Dist. to Rail [m] 5.2 2.2 2.4 2.0 1.9 2.8 6.4 8.1 Avg. Stride Freq. [Hz] 2.0 2.3 2.3 2.2 2.3 2.3 2.3 2.3	Section Times								0:12.00 [11] (0:12.00)
Avg. Dist. to Rail [m] 5.2 2.2 2.4 2.0 1.9 2.8 6.4 8.1 Avg. Stride Freq. [Hz] 2.0 2.3 2.3 2.2 2.3 2.3 2.3 2.3 2.3 2.3	Average Speed [km/h]	45.2	61.2	60.4	58.6	61.5	63.3	63.4	60.0
Avg. Stride Freq. [Hz] 2.0 2.3 2.3 2.2 2.3 2.3 2.3 2.3	Top Speed [km/h]	59.6	62.6	62.5	59.3	62.6	64.1	64.2	62.1
	Avg. Dist. to Rail [m]	5.2	2.2	2.4	2.0	1.9	2.8	6.4	8.1
Avg. Stride Length [m] 6.3 7.4 7.3 7.3 7.6 7.6 7.5 7.5	Avg. Stride Freq. [Hz]	2.0	2.3	2.3	2.2	2.3	2.3	2.3	2.3
	Avg. Stride Length [m]	6.3	7.4	7.3	7.3	7.6	7.6	7.5	7.3



Report Created: Sat 17 February 2024 12:27:56 GMT+11 (Note: Timing is based on positional data)

[] Ranking at each section and finish

-:--- No data available at this section

NA No data available



Horse/Jockey Name **MASETTO Finish Rank** 12 0:08.24 (Overall) **Fastest Section Time (Section)** Top Speed [km/h] (Section) 63.7 (L600)

Finished

AUCKLAND THOROUGHBRED SINCE RACING 1874

Ellerslie NZ - Professional

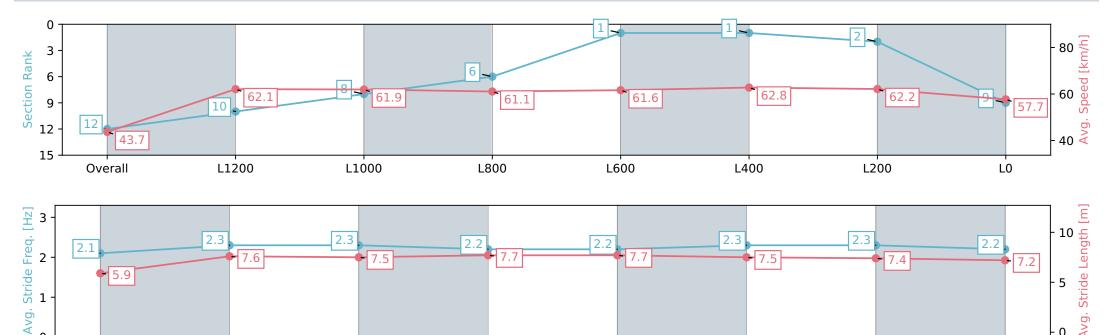
Race 4: VICTORIA RACING CLUB 1500 - 1500m



17 February 2024 - 2:10PM

Track Rating: Good 4, Weather: Fine, Rail Position: +6m

Section	Overall	L1200	L1000	L800	L600	L400	L200	L0
Section Times	1:31.12 [12] (0:08.24)	1:22.88 [10] (0:11.61)	1:11.27 [8] (0:11.68)	0:59.59 [6] (0:11.90)	0:47.69 [1] (0:11.85)	0:35.84 [1] (0:11.74)	0:24.10 [2] (0:11.63)	0:12.47 [9] (0:12.47)
Average Speed [km/h]	43.7	62.1	61.9	61.1	61.6	62.8	62.2	57.7
Top Speed [km/h]	60.3	62.5	63.5	61.7	61.8	63.7	63.6	59.8
Avg. Dist. to Rail [m]	5.4	1.3	2.0	2.7	3.0	4.0	8.0	8.8
Avg. Stride Freq. [Hz]	2.1	2.3	2.3	2.2	2.2	2.3	2.3	2.2
Avg. Stride Length [m]	5.9	7.6	7.5	7.7	7.7	7.5	7.4	7.2



L600

L400

L800

Report Created: Sat 17 February 2024 12:27:59 GMT+11 (Note: Timing is based on positional data)

L1000

L1200

Ranking at each section and finish

No data available at this section

Overall

NA No data available

Race State



L200

L0

Avg.