Pukekohe Park NZ

Race 5: SIR PATRICK HOGAN STAKES - 2050m



Track Rating: Heavy 8, Weather: Overcast, Rail Position: +3m



Section Field Time	es						Overall 2:08.98 (0:17.86)	L1800 1:51.12 (0:12.13)	L1600 1:38.99 (0:12.40)	L1400 1:26.59 (0:12.53)	L1200 1:14.06 (0:12.72)	L1000 1:01.34 (0:13.02)	
Position	#	Horse/Jockey	Barrier	Top Speed [km/h]	Fastest Section	First 400m							From Winner [m]
1	4	ABOUT TIME	4	67.3	0:11.35	0:27.94	2:08.98	1:50.34 [5]	1:37.95 [6]	1:25.59 [5]	1:13.22 [6]	1:00.68 [6]	
		Warren Kennedy		400-200	400-200		(0:18.64)	(0:12.39)	(0:12.36)	(0:12.37)	(0:12.54)	(0:12.88)	
2	1	STILL BANGON	8	66.5	0:11.18	0:28.19	2:09.08	1:49.91 [7]	1:37.68 [7]	1:25.02 [7]	1:12.95 [7]	1:00.24 [7]	+10
		Samantha Spratt		600-400	400-200		(0:19.17)	(0:12.23)	(0:12.66)	(0:12.07)	(0:12.71)	(0:13.01)	
3	2	LIVID SKY	3	66.7	0:11.18	0:27.85	2:09.10	1:50.44 [6]	1:38.18 [5]	1:25.64 [6]	1:13.41 [5]	1:00.90 [5]	+6
		Sam Weatherley		400-200	400-200		(0:18.66)	(0:12.26)	(0:12.54)	(0:12.23)	(0:12.51)	(0:12.93)	
4	7	SAXS 'N' SILKS	2	63.6	0:11.56	0:27.42	2:09.62	1:51.36 [4]	1:39.13 [3]	1:26.67 [3]	1:14.32 [3]	1:01.63 [3]	-7
		Craig Grylls		600-400	400-200		(0:18.26)	(0:12.23)	(0:12.46)	(0:12.35)	(0:12.69)	(0:12.97)	
5	3	MY LIPS ARE SEALED	5	64.2	0:11.54	0:27.39	2:09.66	1:51.57 [3]	1:39.17 [4]	1:26.61 [4]	1:14.27 [4]	1:01.46 [4]	+2
		Owen Bosson		600-400	400-200		(0:18.08)	(0:12.41)	(0:12.56)	(0:12.34)	(0:12.81)	(0:12.89)	
6	5	HARLOW ROCKS	6	64.1	0:11.60	0:26.98	2:09.94	1:51.99 [2]	1:39.80 [2]	1:27.25 [2]	1:14.76 [2]	1:02.19 [2]	+4
		Michael McNab		400-200	400-200		(0:17.95)	(0:12.19)	(0:12.55)	(0:12.49)	(0:12.56)	(0:13.00)	
7	6	COURT OF APPEAL	1	62.5	0:11.99	0:26.86	2:10.70	1:52.84 [1]	1:40.71 [1]	1:28.31 [1]	1:15.78 [1]	1:03.06 [1]	-4
		Jason Collett		2000-1800	600-400		(0:17.86)	(0:12.13)	(0:12.40)	(0:12.53)	(0:12.72)	(0:13.02)	

Scratched: Gaios (#8)

AUCKLAND

THOROUGHBRED

SINCE RACING 1874

Report Created: Mon 01 January 2024 12:46:15 GMT+11 (Note: Timing is based on positional data)

[] Position in running at each section and finish SCN

No data available at this section

No data available

DNF Did not finishDNT Did not track

Saddle cloth number

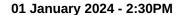




Page 1/9

Pukekohe Park NZ

Race 5: SIR PATRICK HOGAN STAKES - 2050m



Track Rating: Heavy 8, Weather: Overcast, Rail Position: +3m



Section Field Time	es						L800 0:48.32 (0:12.71)	L600 0:35.61 (0:11.99)	L400 0:23.62 (0:11.52)	L200 0:12.10 (0:12.10)		
Position	#	Horse/Jockey	Barrier	Top Speed [km/h]	Fastest Section	First 400m					Margin	From Winner [m]
1	4	ABOUT TIME	4	67.3	0:11.35	0:27.94	0:47.80 [6]	0:35.12 [5]	0:23.36 [5]	0:12.01 [2]	2:08.98	
		Warren Kennedy		400-200	400-200		(0:12.68)	(0:11.76)	(0:11.35)	(0:12.01)		
2	1	STILL BANGON	8	66.5	0:11.18	0:28.19	0:47.23 [7]	0:34.74 [7]	0:23.06 [7]	0:11.88 [6]	0.7L	+10
		Samantha Spratt		600-400	400-200		(0:12.49)	(0:11.68)	(0:11.18)	(0:11.88)		
3	2	LIVID SKY	3	66.7	0:11.18	0:27.85	0:47.97 [5]	0:35.22 [6]	0:23.40 [6]	0:12.22 [1]	0.9L	+6
		Sam Weatherley		400-200	400-200		(0:12.75)	(0:11.82)	(0:11.18)	(0:12.22)		
4	7	SAXS 'N' SILKS	2	63.6	0:11.56	0:27.42	0:48.66 [3]	0:36.00 [3]	0:24.16 [2]	0:12.59 [3]	4.3L	-7
		Craig Grylls		600-400	400-200		(0:12.66)	(0:11.84)	(0:11.56)	(0:12.59)		
5	3	MY LIPS ARE SEALED	5	64.2	0:11.54	0:27.39	0:48.56 [4]	0:35.93 [4]	0:24.06 [4]	0:12.52 [4]	4.6L	+2
		Owen Bosson		600-400	400-200		(0:12.64)	(0:11.87)	(0:11.54)	(0:12.52)		
6	5	HARLOW ROCKS	6	64.1	0:11.60	0:26.98	0:49.19 [2]	0:36.52 [2]	0:24.37 [3]	0:12.77 [5]	6.4L	+4
		Michael McNab		400-200	400-200		(0:12.67)	(0:12.15)	(0:11.60)	(0:12.77)		
7	6	COURT OF APPEAL	1	62.5	0:11.99	0:26.86	0:50.04 [1]	0:37.33 [1]	0:25.34 [1]	0:13.14 [7]	11.5L	-4
		Jason Collett		2000-1800	600-400		(0:12.71)	(0:11.99)	(0:12.20)	(0:13.14)		

Scratched: Gaios (#8)

AUCKLAND

THOROUGHBRED

SINCE RACING 1874

Report Created: Mon 01 January 2024 12:46:15 GMT+11 (Note: Timing is based on positional data)

[] Position in running at each section and finish SCN

No data available at this section

No data available

SCN Saddle cloth number
DNF Did not finish
DNT Did not track





Horse/Jockey Name	ABOUT TIME
Finish Rank	1
Fastest Section	0:11.35 (L400)
Top Speed [km/h] (Section)	67.3 (L400)
Race State	Finished

No data available

AUCKLAND THOROUGHBRED SINCE RACING 1874

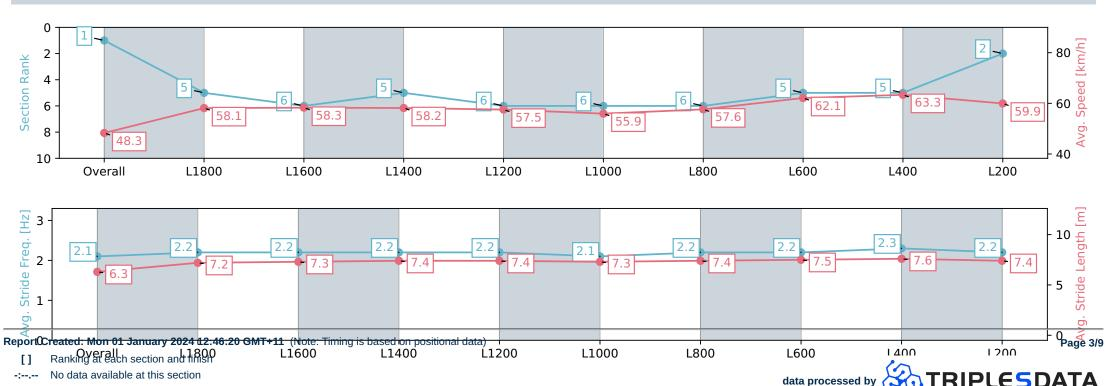
Pukekohe Park NZ - Professional

Race 5: SIR PATRICK HOGAN STAKES - 2050m

01 January 2024 - 2:30PM



Section	Overall	L1800	L1600	L1400	L1200	L1000	L800	L600	L400	L200
Section Times	2:08.98 [1] (0:18.64)	1:50.34 [5] (0:12.39)	1:37.95 [6] (0:12.36)	1:25.59 [5] (0:12.37)	1:13.22 [6] (0:12.54)	1:00.68 [6] (0:12.88)	0:47.80 [6] (0:12.68)	0:35.12 [5] (0:11.76)	0:23.36 [5] (0:11.35)	0:12.01 [2] (0:12.01)
Average Speed [km/h]	48.3	58.1	58.3	58.2	57.5	55.9	57.6	62.1	63.3	59.9
Top Speed [km/h]	59.7	59.8	59.1	59.1	58.5	57.5	58.7	66.3	67.3	61.7
Avg. Dist. to Rail [m]	3.0	0.5	0.3	1.1	2.2	1.2	3.1	3.4	2.4	2.8
Avg. Stride Freq. [Hz]	2.1	2.2	2.2	2.2	2.2	2.1	2.2	2.2	2.3	2.2
Avg. Stride Length [m]	6.3	7.2	7.3	7.4	7.4	7.3	7.4	7.5	7.6	7.4



Horse/Jockey Name	STILL BANGON
Finish Rank	2
Fastest Section	0:11.18 (L400)
Top Speed [km/h] (Section)	66.5 (L600)
Race State	Finished

No data available

AUCKLAND THOROUGHBRED SINCE RACING 1874

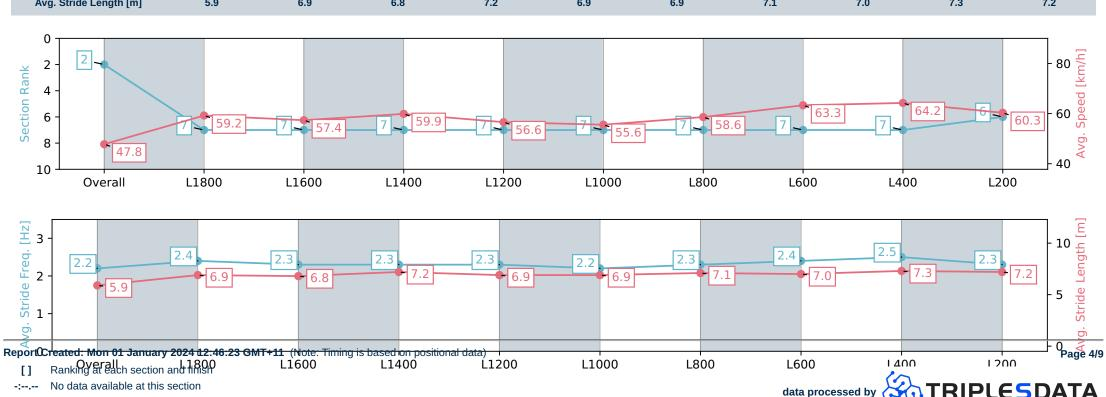
Pukekohe Park NZ - Professional

Race 5: SIR PATRICK HOGAN STAKES - 2050m

01 January 2024 - 2:30PM



Section	Overall	L1800	L1600	L1400	L1200	L1000	L800	L600	L400	L200
Section Times	2:09.08 [2] (0:19.17)	1:49.91 [7] (0:12.23)	1:37.68 [7] (0:12.66)	1:25.02 [7] (0:12.07)	1:12.95 [7] (0:12.71)	1:00.24 [7] (0:13.01)	0:47.23 [7] (0:12.49)	0:34.74 [7] (0:11.68)	0:23.06 [7] (0:11.18)	0:11.88 [6] (0:11.88)
Average Speed [km/h]	47.8	59.2	57.4	59.9	56.6	55.6	58.6	63.3	64.2	60.3
Top Speed [km/h]	61.5	61.3	60.0	62.0	59.4	57.0	61.1	66.5	66.2	62.3
Avg. Dist. to Rail [m]	6.7	1.4	2.0	0.6	1.3	1.1	2.9	6.8	6.7	6.7
Avg. Stride Freq. [Hz]	2.2	2.4	2.3	2.3	2.3	2.2	2.3	2.4	2.5	2.3
Avg. Stride Length [m]	5.9	6.9	6.8	7.2	6.9	6.9	7.1	7.0	7.3	7.2



Horse/Jockey Name	LIVID SKY
Finish Rank	3
Fastest Section	0:11.18 (L400)
Top Speed [km/h] (Section)	66.7 (L400)
Race State	Finished

AUCKLAND THOROUGHBRED SINCE RACING 1874

Pukekohe Park NZ - Professional

Race 5: SIR PATRICK HOGAN STAKES - 2050m

01 January 2024 - 2:30PM



Section	Overall	L1800	L1600	L1400	L1200	L1000	L800	L600	L400	L200
Section Times	2:09.10 [3] (0:18.66)	1:50.44 [6] (0:12.26)	1:38.18 [5] (0:12.54)	1:25.64 [6] (0:12.23)	1:13.41 [5] (0:12.51)	1:00.90 [5] (0:12.93)	0:47.97 [5] (0:12.75)	0:35.22 [6] (0:11.82)	0:23.40 [6] (0:11.18)	0:12.22 [1] (0:12.22)
Average Speed [km/h]	48.4	59.0	57.4	58.6	57.8	56.3	58.0	62.2	64.2	58.9
Top Speed [km/h]	61.7	60.0	60.4	60.5	58.7	59.1	59.3	65.4	66.7	62.6
Avg. Dist. to Rail [m]	3.4	0.5	0.6	0.6	0.5	2.1	5.0	5.2	6.3	6.6
Avg. Stride Freq. [Hz]	2.3	2.4	2.4	2.4	2.3	2.3	2.3	2.4	2.5	2.4
Avg. Stride Length [m]	5.8	6.8	6.7	6.9	6.9	6.8	7.0	7.1	7.2	6.8



Horse/Jockey Name	SAXS 'N' SILKS
Finish Rank	4
Fastest Section	0:11.56 (L400)
Top Speed [km/h] (Section)	63.6 (L600)
Race State	Finished

No data available

AUCKLAND THOROUGHBRED SINCE RACING 1874

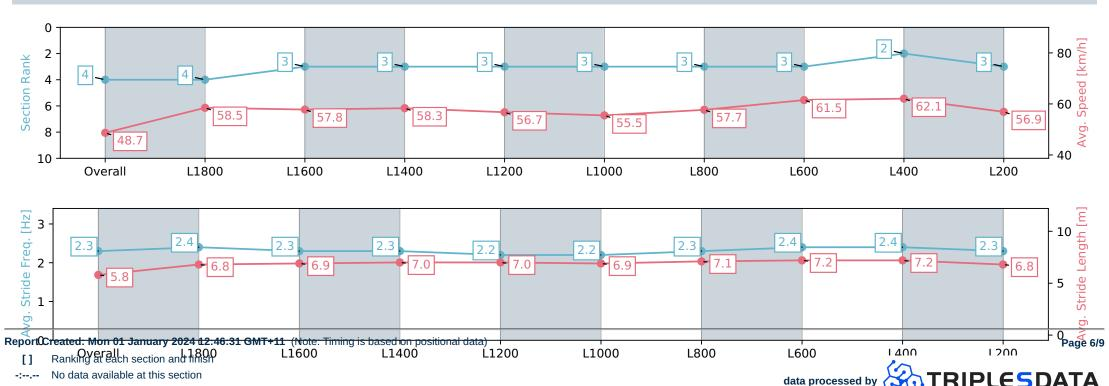
Pukekohe Park NZ - Professional

Race 5: SIR PATRICK HOGAN STAKES - 2050m

01 January 2024 - 2:30PM



Section	Overall	L1800	L1600	L1400	L1200	L1000	L800	L600	L400	L200
Section Times	2:09.62 [4] (0:18.26)	1:51.36 [4] (0:12.23)	1:39.13 [3] (0:12.46)	1:26.67 [3] (0:12.35)	1:14.32 [3] (0:12.69)	1:01.63 [3] (0:12.97)	0:48.66 [3] (0:12.66)	0:36.00 [3] (0:11.84)	0:24.16 [2] (0:11.56)	0:12.59 [3] (0:12.59)
Average Speed [km/h]	48.7	58.5	57.8	58.3	56.7	55.5	57.7	61.5	62.1	56.9
Top Speed [km/h]	60.2	60.1	58.7	59.4	57.9	56.3	58.8	63.6	63.5	59.0
Avg. Dist. to Rail [m]	2.5	1.7	0.7	0.2	0.3	0.6	2.4	2.4	1.2	2.9
Avg. Stride Freq. [Hz]	2.3	2.4	2.3	2.3	2.2	2.2	2.3	2.4	2.4	2.3
Avg. Stride Length [m]	5.8	6.8	6.9	7.0	7.0	6.9	7.1	7.2	7.2	6.8



Horse/Jockey Name	MY LIPS ARE SEALED
Finish Rank	5
Fastest Section	0:11.54 (L400)
Top Speed [km/h] (Section)	64.2 (L600)
Race State	Finished

No data available

AUCKLAND THOROUGHBRED SINCE RACING 1874

Pukekohe Park NZ - Professional

Race 5: SIR PATRICK HOGAN STAKES - 2050m

01 January 2024 - 2:30PM

Track Rating: Heavy 8, Weather: Overcast, Rail Position: +3m

data processed by



Section	Overall	L1800	L1600	L1400	L1200	L1000	L800	L600	L400	L200
Section Times	2:09.66 [5] (0:18.08)	1:51.57 [3] (0:12.41)	1:39.17 [4] (0:12.56)	1:26.61 [4] (0:12.34)	1:14.27 [4] (0:12.81)	1:01.46 [4] (0:12.89)	0:48.56 [4] (0:12.64)	0:35.93 [4] (0:11.87)	0:24.06 [4] (0:11.54)	0:12.52 [4] (0:12.52)
Average Speed [km/h]	49.9	58.3	57.6	58.1	56.2	56.0	58.0	61.6	62.2	57.4
Top Speed [km/h]	61.0	59.9	58.7	59.9	58.5	58.3	59.7	64.2	64.2	60.1
Avg. Dist. to Rail [m]	3.4	0.3	1.2	0.9	1.4	1.0	3.2	4.2	4.8	4.8
Avg. Stride Freq. [Hz]	2.2	2.3	2.3	2.3	2.2	2.2	2.2	2.3	2.4	2.3
Avg. Stride Length [m]	6.3	7.1	7.1	7.1	7.1	7.1	7.3	7.4	7.3	7.0



Horse/Jockey Name	HARLOW ROCKS
Finish Rank	6
Fastest Section	0:11.60 (L400)
Top Speed [km/h] (Section)	64.1 (L400)
Race State	Finished

No data available

AUCKLAND THOROUGHBRED SINCE RACING 1874

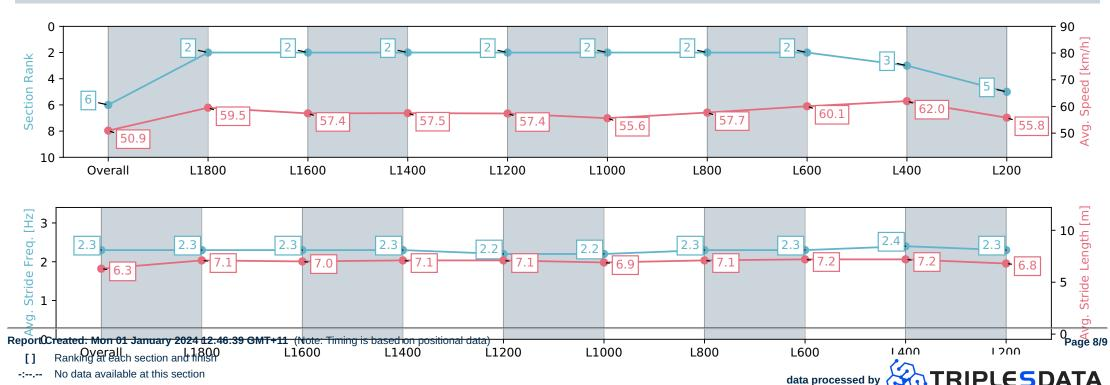
Pukekohe Park NZ - Professional

Race 5: SIR PATRICK HOGAN STAKES - 2050m

01 January 2024 - 2:30PM



Section	Overall	L1800	L1600	L1400	L1200	L1000	L800	L600	L400	L200
Section Times	2:09.94 [6] (0:17.95)	1:51.99 [2] (0:12.19)	1:39.80 [2] (0:12.55)	1:27.25 [2] (0:12.49)	1:14.76 [2] (0:12.56)	1:02.19 [2] (0:13.00)	0:49.19 [2] (0:12.67)	0:36.52 [2] (0:12.15)	0:24.37 [3] (0:11.60)	0:12.77 [5] (0:12.77)
Average Speed [km/h]	50.9	59.5	57.4	57.5	57.4	55.6	57.7	60.1	62.0	55.8
Top Speed [km/h]	62.4	61.1	58.5	59.0	58.1	57.2	58.6	62.7	64.1	60.0
Avg. Dist. to Rail [m]	5.6	1.0	0.2	0.6	1.2	0.8	3.0	3.0	3.6	2.5
Avg. Stride Freq. [Hz]	2.3	2.3	2.3	2.3	2.2	2.2	2.3	2.3	2.4	2.3
Avg. Stride Length [m]	6.3	7.1	7.0	7.1	7.1	6.9	7.1	7.2	7.2	6.8



Horse/Jockey Name	COURT OF APPEAL
Finish Rank	7
Fastest Section	0:11.99 (L600)
Top Speed [km/h] (Section)	62.5 (Overall)
Race State	Finished

No data available

AUCKLAND THOROUGHBRED SINCE RACING 1874

Pukekohe Park NZ - Professional

Race 5: SIR PATRICK HOGAN STAKES - 2050m

01 January 2024 - 2:30PM



Section	Overall	L1800	L1600	L1400	L1200	L1000	L800	L600	L400	L200
Section Times	2:10.70 [7] (0:17.86)	1:52.84 [1] (0:12.13)	1:40.71 [1] (0:12.40)	1:28.31 [1] (0:12.53)	1:15.78 [1] (0:12.72)	1:03.06 [1] (0:13.02)	0:50.04 [1] (0:12.71)	0:37.33 [1] (0:11.99)	0:25.34 [1] (0:12.20)	0:13.14 [7] (0:13.14)
Average Speed [km/h]	50.2	58.9	58.1	57.3	56.5	55.6	57.8	60.5	59.0	54.3
Top Speed [km/h]	62.5	60.6	58.7	58.7	58.2	57.0	59.7	61.9	61.2	57.1
Avg. Dist. to Rail [m]	1.2	0.8	0.3	1.1	1.9	1.1	3.5	1.9	1.0	2.2
Avg. Stride Freq. [Hz]	2.3	2.3	2.3	2.3	2.2	2.2	2.2	2.3	2.3	2.2
Avg. Stride Length [m]	6.1	7.1	7.1	7.1	7.2	7.1	7.2	7.2	7.1	6.8

