

Race 7: STELLA ARTOIS CHAMPIONSHIP FINAL - 1500m



26 December 2023 - 4:14PM

Track Rating: Soft 5, Weather: Overcast, Rail Position: True

Section Field Tim	ies						Overall 1:29.41 (0:08.50)	L1400 1:20.91 (0:10.71)	L1200 1:10.20 (0:11.21)	L1000 0:58.99 (0:11.72)	L800 0:47.27 (0:11.89)	L600 0:35.38 (0:11.74)	
Position	#	Horse/Jockey	Barrier	Top Speed [km/h]	Fastest Section	First 400m							From Winner [m]
1	11	SNAZZYTAVI	5	68.8	0:09.04	0:25.32	1:29.40	1:20.36 [10]	1:09.56 [9]	0:58.36 [9]	0:46.48 [8]	0:34.56 [8]	
		Vincent Colgan		1200-1000	1400-1200		(0:09.04)	(0:10.79)	(0:11.21)	(0:11.88)	(0:11.91)	(0:11.39)	
2	2	RUDYARD	7	67.6	0:09.00	0:25.57	1:29.62	1:20.62 [9]	1:09.60 [10]	0:58.30 [11]	0:46.48 [11]	0:34.68 [11]	+2
		Sam Weatherley		1200-1000	1400-1200		(0:09.00)	(0:11.02)	(0:11.30)	(0:11.82)	(0:11.80)	(0:11.53)	
3	1	SINDACATO	14	68.5	0:09.19	0:25.69	1:29.64	1:20.45 [14]	1:09.42 [12]	0:58.36 [10]	0:46.60 [10]	0:34.77 [9]	+5
		Owen Bosson		1200-1000	1400-1200		(0:09.19)	(0:11.03)	(0:11.06)	(0:11.76)	(0:11.83)	(0:11.46)	
4	6	SLIPPER ISLAND	9	67.9	0:08.74	0:25.24	1:29.71	1:20.97 [5]	1:09.94 [7]	0:58.83 [7]	0:46.98 [6]	0:35.07 [7]	+11
		Blake Shinn		1200-1000	1400-1200		(0:08.74)	(0:11.03)	(0:11.11)	(0:11.85)	(0:11.91)	(0:11.59)	
5	7	IMPRESA	8	68.6	0:08.79	0:25.19	1:29.83	1:21.04 [7]	1:10.24 [4]	0:59.06 [5]	0:47.62 [2]	0:35.78 [2]	+3
		Samantha Spratt		1200-1000	1400-1200		(0:08.79)	(0:10.80)	(0:11.18)	(0:11.44)	(0:11.84)	(0:11.72)	
6	4	REVERBERATIONS	12	68.9	0:08.54	0:24.84	1:29.89	1:21.35 [2]	1:10.59 [2]	0:59.32 [3]	0:47.47 [3]	0:35.54 [4]	+4
		Triston Moodley		1200-1000	1400-1200		(0:08.54)	(0:10.76)	(0:11.27)	(0:11.85)	(0:11.93)	(0:11.56)	
7	10	BELLA LUCE	4	67.5	0:09.18	0:25.79	1:29.92	1:20.74 [12]	1:09.70 [13]	0:58.43 [14]	0:46.50 [14]	0:34.63 [14]	+5
		Ace Lawson-Carroll		1200-1000	1400-1200		(0:09.18)	(0:11.04)	(0:11.27)	(0:11.93)	(0:11.87)	(0:11.49)	
8	12	DUNEAGLE	6	67.8	0:08.61	0:25.00	1:29.95	1:21.34 [3]	1:10.51 [3]	0:59.21 [4]	0:47.25 [5]	0:35.35 [5]	+2
		Matthew Cameron		1200-1000	1400-1200		(0:08.61)	(0:10.83)	(0:11.30)	(0:11.96)	(0:11.90)	(0:11.56)	
9	16	BADGERINGDAWITNESS	10	69.4	0:08.92	0:24.98	1:30.13	1:21.21 [8]	1:10.49 [6]	0:59.72 [1]	0:48.01 [1]	0:36.11 [1]	+0
		Niranjan Parmar		1000-800	1400-1200		(0:08.92)	(0:10.72)	(0:10.77)	(0:11.71)	(0:11.90)	(0:11.74)	
10	14	ME LIBEREZ	2	67.4	0:09.18	0:25.69	1:30.28	1:21.10 [13]	1:10.02 [14]	0:58.91 [13]	0:46.91 [13]	0:35.10 [13]	-3
		Kazuya Asano		1200-1000	1400-1200		(0:09.18)	(0:11.08)	(0:11.11)	(0:12.00)	(0:11.81)	(0:11.60)	

Scratched: Cimarron (#109), Fabulous Gal (#110), Delorean (#111), Urban Myth (#112), Ciambella (#113), Lookseasy (#114)

Report Created: Tue 26 December 2023 14:26:47 GMT+11 (Note: Timing is based on positional data)

Position in running at each section and finish **SCN** [] No data available at this section

DNF Did not finish

No data available NA

-0----

DNT Did not track

Saddle cloth number

Background shading for fastest section

Page 1/18





Race 7: STELLA ARTOIS CHAMPIONSHIP FINAL - 1500m



26 December 2023 - 4:14PM

Track Rating: Soft 5, Weather: Overcast, Rail Position: True

Section Field Time	es						Overall 1:29.41 (0:08.50)	L1400 1:20.91 (0:10.71)	L1200 1:10.20 (0:11.21)	L1000 0:58.99 (0:11.72)	L800 0:47.27 (0:11.89)	L600 0:35.38 (0:11.74)	
Position	#	Horse/Jockey	Barrier	Top Speed [km/h]	Fastest Section	First 400m							From Winner [m]
11	9	MOERAKI	11	68.4	0:09.10	0:25.70	1:30.30	1:21.20 [11]	1:10.10 [11]	0:58.93 [12]	0:47.00 [12]	0:35.33 [12]	+9
		Ryan Elliot		1200-1000	1400-1200		(0:09.10)	(0:11.10)	(0:11.17)	(0:11.93)	(0:11.67)	(0:11.60)	
12	5	BUTTERFIELD	1	67.7	0:08.79	0:25.23	1:30.32	1:21.53 [6]	1:10.54 [8]	0:59.37 [8]	0:47.31 [9]	0:35.45 [10]	-3
		James Doyle		1000-800	1400-1200		(0:08.79)	(0:10.99)	(0:11.17)	(0:12.06)	(0:11.86)	(0:11.38)	
13	8	LHASA	3	67.3	0:08.62	0:25.03	1:30.40	1:21.78 [4]	1:10.79 [5]	0:59.54 [6]	0:47.53 [7]	0:35.77 [6]	-2
		Craig Grylls		1000-800	1400-1200		(0:08.62)	(0:10.99)	(0:11.25)	(0:12.01)	(0:11.76)	(0:11.46)	
14	3	GWEN'S DAUGHTER	13	69.1	0:08.49	0:24.81	1:30.55	1:22.06 [1]	1:11.35 [1]	1:00.04 [2]	0:48.12 [4]	0:36.28 [3]	-3
		Ashvin Goindasamy		1200-1000	1400-1200		(0:08.49)	(0:10.71)	(0:11.31)	(0:11.92)	(0:11.84)	(0:11.54)	

Scratched: Cimarron (#109), Fabulous Gal (#110), Delorean (#111), Urban Myth (#112), Ciambella (#113), Lookseasy (#114)

Report Created: Tue 26 December 2023 14:26:47 GMT+11 (Note: Timing is based on positional data)

Position in running at each section and finish **SCN** [] No data available at this section

Saddle cloth number DNF Did not finish

No data available NA

-0----

DNT Did not track

Background shading for fastest section

TRIPLESDATA data processed by

Page 2/18



Race 7: STELLA ARTOIS CHAMPIONSHIP FINAL - 1500m



26 December 2023 - 4:14PM

Track Rating: Soft 5, Weather: Overcast, Rail Position: True

Section Field Tim	es						L400 0:23.64 (0:11.54)	L200 0:12.10 (0:12.10)					
Position	#	Horse/Jockey	Barrier	Top Speed [km/h]	Fastest Section	First 400m			Margin				From Winner [m]
1	11	SNAZZYTAVI	5	68.8	0:09.04	0:25.32	0:23.18 [7]	0:12.03 [3]	1:29.40				
		Vincent Colgan		1200-1000	1400-1200		(0:11.15)	(0:12.03)					
2	2	RUDYARD	7	67.6	0:09.00	0:25.57	0:23.15 [11]	0:11.99 [9]	1.4L				+2
		Sam Weatherley		1200-1000	1400-1200		(0:11.16)	(0:11.99)		1	 _	_	
3	1	SINDACATO	14	68.5	0:09.19	0:25.69	0:23.31 [10]	0:12.01 [8]	1.6L				+5
		Owen Bosson		1200-1000	1400-1200		(0:11.30)	(0:12.01)					
4	6	SLIPPER ISLAND	9	67.9	0:08.74	0:25.24	0:23.48 [8]	0:12.21 [5]	2.1L				+11
		Blake Shinn		1200-1000	1400-1200		(0:11.27)	(0:12.21)					
5	7	IMPRESA	8	68.6	0:08.79	0:25.19	0:24.06 [2]	0:12.48 [2]	2.8L				+3
		Samantha Spratt		1200-1000	1400-1200		(0:11.57)	(0:12.48)					
6	4	REVERBERATIONS	12	68.9	0:08.54	0:24.84	0:23.98 [4]	0:12.60 [1]	3.3L				+4
		Triston Moodley		1200-1000	1400-1200		(0:11.38)	(0:12.60)					
7	10	BELLA LUCE	4	67.5	0:09.18	0:25.79	0:23.14 [13]	0:11.98 [13]	3.5L				+5
		Ace Lawson-Carroll		1200-1000	1400-1200		(0:11.16)	(0:11.98)					
8	12	DUNEAGLE	6	67.8	0:08.61	0:25.00	0:23.78 [6]	0:12.34 [7]	3.7L				+2
		Matthew Cameron		1200-1000	1400-1200		(0:11.44)	(0:12.34)					
9	16	BADGERINGDAWITNESS	10	69.4	0:08.92	0:24.98	0:24.37 [1]	0:12.70 [4]	4.9L				+0
		Niranjan Parmar		1000-800	1400-1200		(0:11.67)	(0:12.70)					
10	14	ME LIBEREZ	2	67.4	0:09.18	0:25.69	0:23.50 [13]	0:12.28 [14]	5.9L				-3
		Kazuya Asano		1200-1000	1400-1200		(0:11.22)	(0:12.28)					

Scratched: Cimarron (#109), Fabulous Gal (#110), Delorean (#111), Urban Myth (#112), Ciambella (#113), Lookseasy (#114)

Report Created: Tue 26 December 2023 14:26:47 GMT+11 (Note: Timing is based on positional data)

[] Position in running at each section and finish **SCN** Saddle cloth number

No data available at this section

DNF Did not finish

NA No data available

-0----

DNT Did not track

Background shading for fastest section





Race 7: STELLA ARTOIS CHAMPIONSHIP FINAL - 1500m



26 December 2023 - 4:14PM

Track Rating: Soft 5, Weather: Overcast, Rail Position: True

Section Field Time	es						L400 0:23.64 (0:11.54)	L200 0:12.10 (0:12.10)			
Position	#	Horse/Jockey	Barrier	Top Speed [km/h]	Fastest Section	First 400m			Margin		From Winner [m]
11	9	MOERAKI	11	68.4	0:09.10	0:25.70	0:23.73 [12]	0:12.43 [12]	6.0L		+9
		Ryan Elliot		1200-1000	1400-1200		(0:11.30)	(0:12.43)			
12	5	BUTTERFIELD	1	67.7	0:08.79	0:25.23	0:24.07 [9]	0:12.56 [11]	6.1L		-3
		James Doyle		1000-800	1400-1200		(0:11.50)	(0:12.56)			
13	8	LHASA	3	67.3	0:08.62	0:25.03	0:24.31 [5]	0:12.74 [10]	6.7L		-2
		Craig Grylls		1000-800	1400-1200		(0:11.56)	(0:12.74)			
14	3	GWEN'S DAUGHTER	13	69.1	0:08.49	0:24.81	0:24.74 [3]	0:13.01 [6]	7.7L		-3
		Ashvin Goindasamy		1200-1000	1400-1200		(0:11.73)	(0:13.01)			

Scratched: Cimarron (#109), Fabulous Gal (#110), Delorean (#111), Urban Myth (#112), Ciambella (#113), Lookseasy (#114)

Report Created: Tue 26 December 2023 14:26:47 GMT+11 (Note: Timing is based on positional data)

Position in running at each section and finish **SCN** [] No data available at this section

Saddle cloth number DNF Did not finish

No data available NA

-0----

DNT Did not track

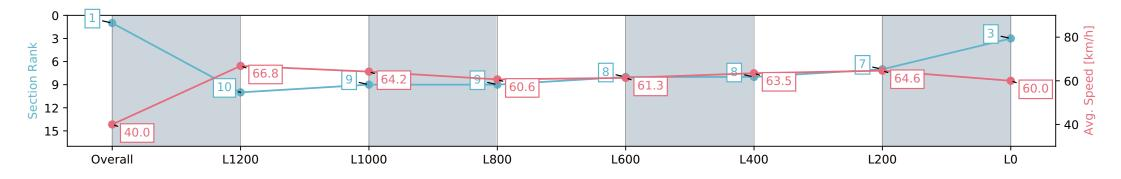
Background shading for fastest section

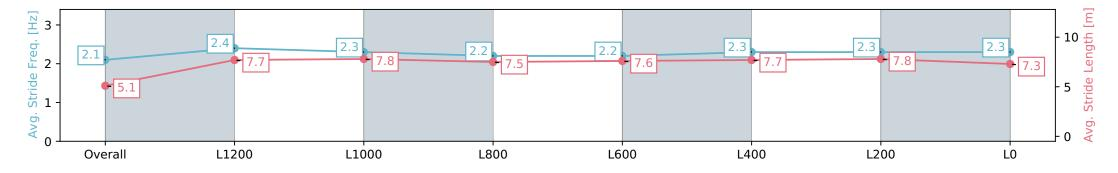
data processed by

Page 4/18



Horse/Jockey Name Finish Rank Fastest Section Top Speed [km/h] (Section) Race State		SNAZZYTAVI 1 0:09.04 (Overall) 68.8 (L1400) Finished	AUCKLAND THOROUGHBRED SINCE RACING 1874	רע Race 7: STE Track Ratin	PUKEKOHE			
Section	Overall	L1200	L1000	L800	L600	L400	L200	LO
Section Times	1:29.40 [1] (0:09.04)	1:20.36 [10] (0:10.79)	1:09.56 [9] (0:11.21)	0:58.36 [9] (0:11.88)	0:46.48 [8] (0:11.91)	0:34.56 [8] (0:11.39)	0:23.18 [7] (0:11.15)	0:12.03 [3] (0:12.03)
Average Speed [km/h]	40.0	66.8	64.2	60.6	61.3	63.5	64.6	60.0
Top Speed [km/h]	62.4	68.8	66.5	62.9	62.1	67.0	66.7	61.4
Avg. Dist. to Rail [m]	4.2	1.0	0.3	0.8	1.9	2.4	4.8	7.5
Avg. Stride Freq. [Hz]	2.1	2.4	2.3	2.2	2.2	2.3	2.3	2.3
Avg. Stride Length [m]	5.1	7.7	7.8	7.5	7.6	7.7	7.8	7.3





Report Created: Tue 26 December 2023 14:26:50 GMT+11 (Note: Timing is based on positional data)

[] Ranking at each section and finish

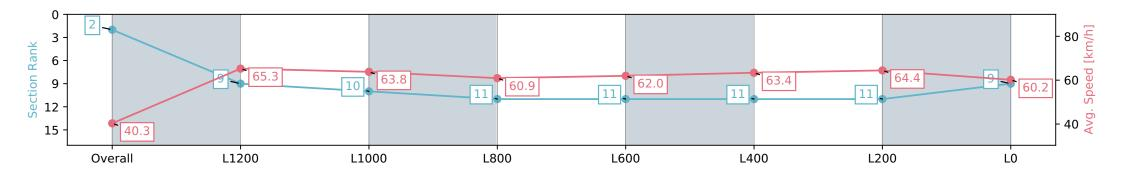
-:--- No data available at this section

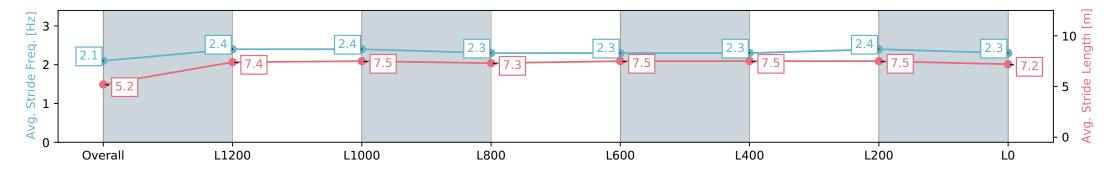
NA No data available



Page 5/18

Horse/Jockey Name Finish Rank Fastest Section Top Speed [km/h] (Section) Race State		RUDYARD 2 0:09.00 (Overall) 67.6 (L1400) Finished		AUCKLAND THOROUGHBRED SINCE RACING 1874	Race 7: STE	fessional SHIP FINAL - 1500m 4PM t, Rail Position: True	PUKEKOHE	
Section	Overall	L1200	L1000	L800	L600	L400	L200	LO
Section Times	1:29.62 [2] (0:09.00)	1:20.62 [9] (0:11.02)	1:09.60 [10] (0:11.30)	0:58.30 [11] (0:11.82)	0:46.48 [11] (0:11.80)	0:34.68 [11] (0:11.53)	0:23.15 [11] (0:11.16)	0:11.99 [9] (0:11.99)
Average Speed [km/h]	40.3	65.3	63.8	60.9	62.0	63.4	64.4	60.2
Top Speed [km/h]	60.9	67.6	65.6	63.4	63.7	65.7	66.6	61.5
Avg. Dist. to Rail [m]	5.8	0.6	0.5	0.4	2.6	4.8	7.1	9.2
Avg. Stride Freq. [Hz]	2.1	2.4	2.4	2.3	2.3	2.3	2.4	2.3
Avg. Stride Length [m]	5.2	7.4	7.5	7.3	7.5	7.5	7.5	7.2





Report Created: Tue 26 December 2023 14:26:54 GMT+11 (Note: Timing is based on positional data)

[] Ranking at each section and finish

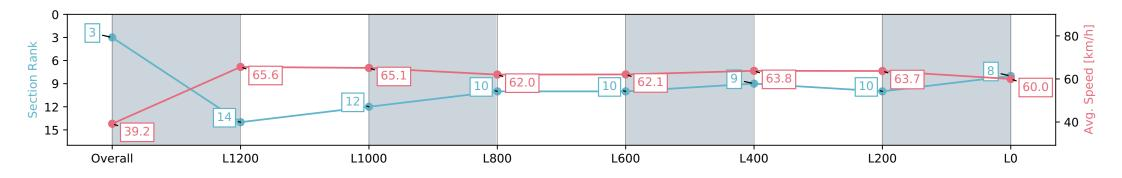
-:--- No data available at this section

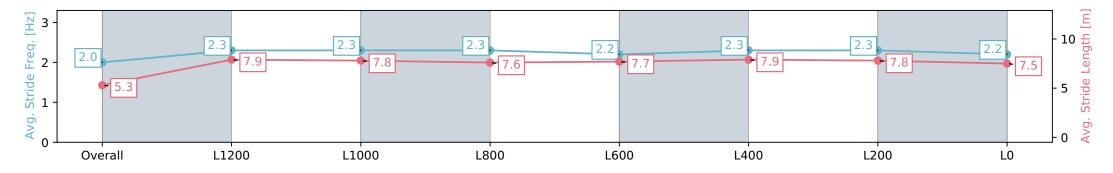
NA No data available



Page 6/18

Horse/Jockey Name Finish Rank Fastest Section Top Speed [km/h] (Section) Race State		SINDACATO 3 0:09.19 (Overall) 68.5 (L1400) Finished		AUCKLAND THOROUGHBRED SINCE RACING 1874	Pu Race 7: STE Track Ratin	PUKEKOHE		
Section	Overall	L1200	L1000	L800	L600	L400	L200	LO
Section Times	1:29.64 [3] (0:09.19)	1:20.45 [14] (0:11.03)	1:09.42 [12] (0:11.06)	0:58.36 [10] (0:11.76)	0:46.60 [10] (0:11.83)	0:34.77 [9] (0:11.46)	0:23.31 [10] (0:11.30)	0:12.01 [8] (0:12.01)
Average Speed [km/h]	39.2	65.6	65.1	62.0	62.1	63.8	63.7	60.0
Top Speed [km/h]	60.6	68.5	68.0	63.4	63.2	65.9	65.9	61.9
Avg. Dist. to Rail [m]	13.7	3.5	3.0	2.5	3.4	4.2	7.6	11.0
Avg. Stride Freq. [Hz]	2.0	2.3	2.3	2.3	2.2	2.3	2.3	2.2
Avg. Stride Length [m]	5.3	7.9	7.8	7.6	7.7	7.9	7.8	7.5





Report Created: Tue 26 December 2023 14:26:57 GMT+11 (Note: Timing is based on positional data)

[] Ranking at each section and finish

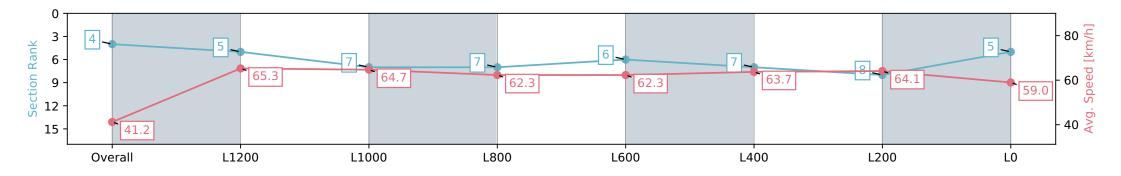
-:--- No data available at this section

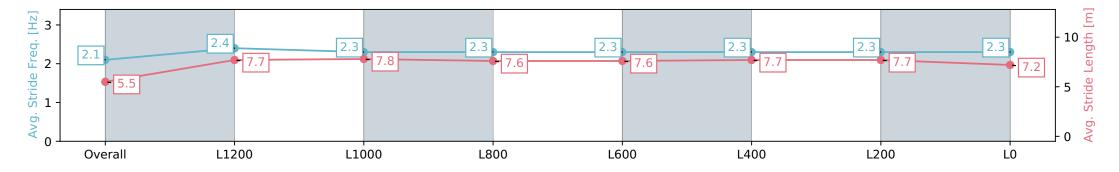
NA No data available



Page 7/18

Horse/Jockey Name Finish Rank Fastest Section Top Speed [km/h] (Section) Race State		SLIPPER ISLAND 4 0:08.74 (Overall) 67.9 (L1400) Finished		AUCKLAND THOROUGHBRED SINCE RACING 1874	Race 7: STE	fessional SHIP FINAL - 1500m 4PM t, Rail Position: True	PUKEKOHE	
Section	Overall	L1200	L1000	L800	L600	L400	L200	LO
Section Times	1:29.71 [4] (0:08.74)	1:20.97 [5] (0:11.03)	1:09.94 [7] (0:11.11)	0:58.83 [7] (0:11.85)	0:46.98 [6] (0:11.91)	0:35.07 [7] (0:11.59)	0:23.48 [8] (0:11.27)	0:12.21 [5] (0:12.21)
Average Speed [km/h]	41.2	65.3	64.7	62.3	62.3	63.7	64.1	59.0
Top Speed [km/h]	61.3	67.9	66.2	64.3	64.0	67.0	67.7	60.8
Avg. Dist. to Rail [m]	9.1	3.0	1.7	4.1	5.3	6.6	8.8	12.2
Avg. Stride Freq. [Hz]	2.1	2.4	2.3	2.3	2.3	2.3	2.3	2.3
Avg. Stride Length [m]	5.5	7.7	7.8	7.6	7.6	7.7	7.7	7.2





Report Created: Tue 26 December 2023 14:27:01 GMT+11 (Note: Timing is based on positional data)

[] Ranking at each section and finish

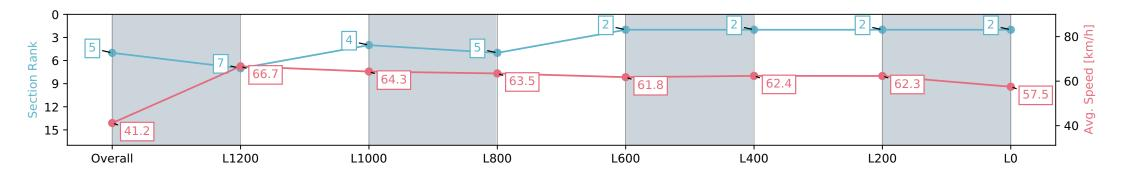
-:--- No data available at this section

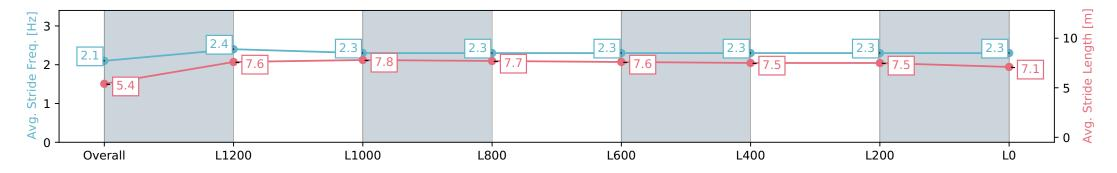
NA No data available



Page 8/18

Horse/Jockey Name Finish Rank Fastest Section Top Speed [km/h] (Section) Race State		IMPRESA 5 0:08.79 (Overall) 68.6 (L1400) Finished		AUCKLAND THOROUGHBRED SINCE RACING 1874	Pi Race 7: STE Track Ratir	PUKEKOHE		
Section	Overall	L1200	L1000	L800	L600	L400	L200	LO
Section Times	1:29.83 [5] (0:08.79)	1:21.04 [7] (0:10.80)	1:10.24 [4] (0:11.18)	0:59.06 [5] (0:11.44)	0:47.62 [2] (0:11.84)	0:35.78 [2] (0:11.72)	0:24.06 [2] (0:11.57)	0:12.48 [2] (0:12.48)
Average Speed [km/h]	41.2	66.7	64.3	63.5	61.8	62.4	62.3	57.5
Top Speed [km/h]	63.2	68.6	65.2	64.8	62.9	63.4	63.8	59.7
Avg. Dist. to Rail [m]	7.7	1.4	1.4	1.3	2.5	4.5	6.6	7.9
Avg. Stride Freq. [Hz]	2.1	2.4	2.3	2.3	2.3	2.3	2.3	2.3
Avg. Stride Length [m]	5.4	7.6	7.8	7.7	7.6	7.5	7.5	7.1





Report Created: Tue 26 December 2023 14:27:05 GMT+11 (Note: Timing is based on positional data)

[] Ranking at each section and finish

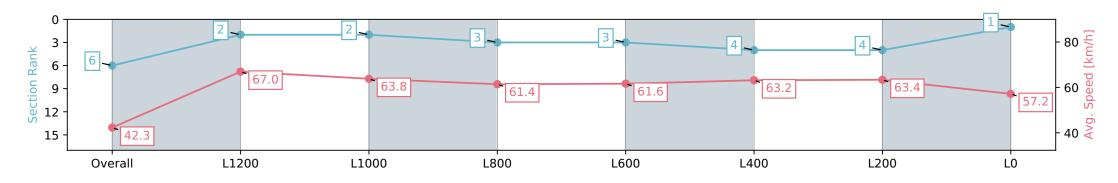
-:--- No data available at this section

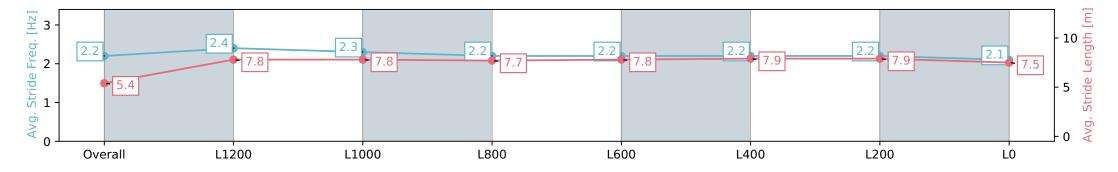
NA No data available



Page 9/18

Horse/Jockey Name Finish Rank Fastest Section Top Speed [km/h] (Section) Race State		REVERBERATIONS 6 0:08.54 (Overall) 68.9 (L1400) Finished		AUCKLAND THOROUGHBRED SINCE RACING 1874	Pi Race 7: STE Track Ratir	PUKEKOHE		
Section	Overall	L1200	L1000	L800	L600	L400	L200	L0
Section Times	1:29.89 [6] (0:08.54)	1:21.35 [2] (0:10.76)	1:10.59 [2] (0:11.27)	0:59.32 [3] (0:11.85)	0:47.47 [3] (0:11.93)	0:35.54 [4] (0:11.56)	0:23.98 [4] (0:11.38)	0:12.60 [1] (0:12.60)
Average Speed [km/h]	42.3	67.0	63.8	61.4	61.6	63.2	63.4	57.2
Top Speed [km/h]	64.9	68.9	66.0	63.4	62.1	66.0	65.4	60.6
Avg. Dist. to Rail [m]	11.2	3.6	1.2	2.0	3.2	3.7	4.8	5.5
Avg. Stride Freq. [Hz]	2.2	2.4	2.3	2.2	2.2	2.2	2.2	2.1
Avg. Stride Length [m]	5.4	7.8	7.8	7.7	7.8	7.9	7.9	7.5





Report Created: Tue 26 December 2023 14:27:08 GMT+11 (Note: Timing is based on positional data)

[] Ranking at each section and finish

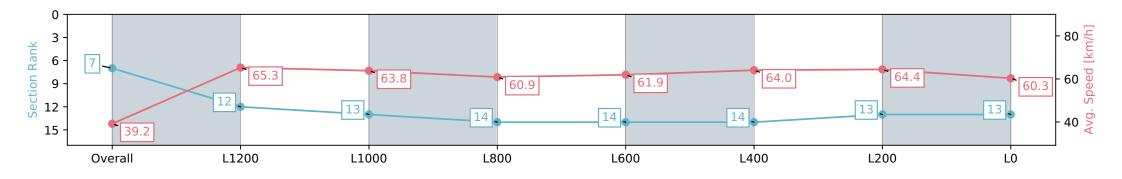
-:--- No data available at this section

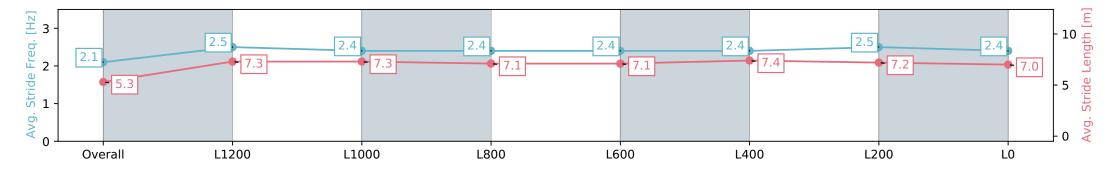
NA No data available



Page 10/18

Horse/Jockey Name Finish Rank Fastest Section Top Speed [km/h] (Section) Race State		BELLA LUCE 7 0:09.18 (Overall) 67.5 (L1400) Finished	AUCKLAND THOROUGHBRED SINCE RACING 1874	Pu Race 7: STEI Track Ratin	PUKEKOHE			
Section	Overall	L1200	L1000	L800	L600	L400	L200	LO
Section Times	1:29.92 [7] (0:09.18)	1:20.74 [12] (0:11.04)	1:09.70 [13] (0:11.27)	0:58.43 [14] (0:11.93)	0:46.50 [14] (0:11.87)	0:34.63 [14] (0:11.49)	0:23.14 [13] (0:11.16)	0:11.98 [13] (0:11.98)
Average Speed [km/h]	39.2	65.3	63.8	60.9	61.9	64.0	64.4	60.3
Top Speed [km/h]	60.1	67.5	66.7	63.0	63.7	66.4	66.4	62.9
Avg. Dist. to Rail [m]	4.3	1.7	0.3	1.6	3.7	5.4	8.1	10.5
Avg. Stride Freq. [Hz]	2.1	2.5	2.4	2.4	2.4	2.4	2.5	2.4
Avg. Stride Length [m]	5.3	7.3	7.3	7.1	7.1	7.4	7.2	7.0





Report Created: Tue 26 December 2023 14:27:12 GMT+11 (Note: Timing is based on positional data)

[] Ranking at each section and finish

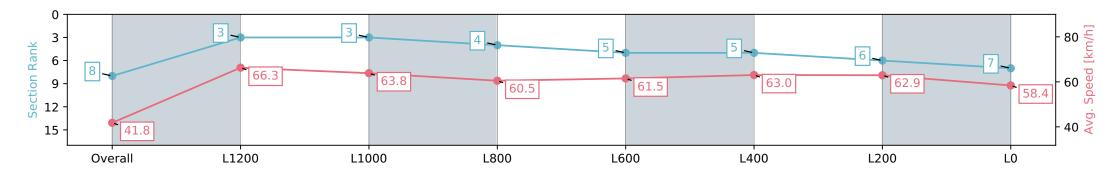
-:--- No data available at this section

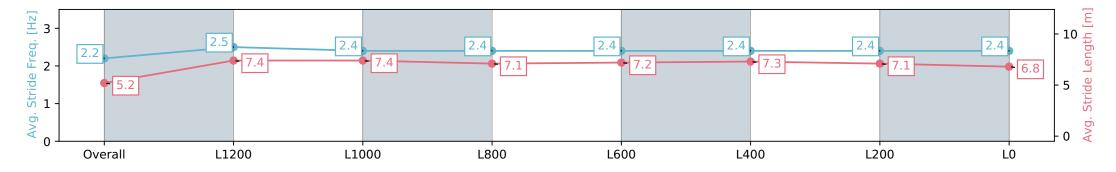
NA No data available



Page 11/18

Horse/Jockey Name Finish Rank Fastest Section Top Speed [km/h] (Section) Race State		DUNEAGLE 8 0:08.61 (Overall) 67.8 (L1400) Finished		AUCKLAND THOROUGHBRED SINCE RACING 1874	Race 7: STE	LIKEKOHE PARK NZ - Pro LLA ARTOIS CHAMPION 26 December 2023 - 4:1 ng: Soft 5, Weather: Overcast	SHIP FINAL - 1500m 4PM	PUKEKOHE
Section	Overall	L1200	L1000	L800	L600	L400	L200	LO
Section Times	1:29.95 [8] (0:08.61)	1:21.34 [3] (0:10.83)	1:10.51 [3] (0:11.30)	0:59.21 [4] (0:11.96)	0:47.25 [5] (0:11.90)	0:35.35 [5] (0:11.56)	0:23.78 [6] (0:11.44)	0:12.34 [7] (0:12.34)
Average Speed [km/h]	41.8	66.3	63.8	60.5	61.5	63.0	62.9	58.4
Top Speed [km/h]	64.1	67.8	65.8	62.3	62.5	64.5	65.2	61.0
Avg. Dist. to Rail [m]	5.4	1.0	0.3	1.0	2.8	3.4	3.3	4.2
Avg. Stride Freq. [Hz]	2.2	2.5	2.4	2.4	2.4	2.4	2.4	2.4
Avg. Stride Length [m]	5.2	7.4	7.4	7.1	7.2	7.3	7.1	6.8





Report Created: Tue 26 December 2023 14:27:15 GMT+11 (Note: Timing is based on positional data)

[] Ranking at each section and finish

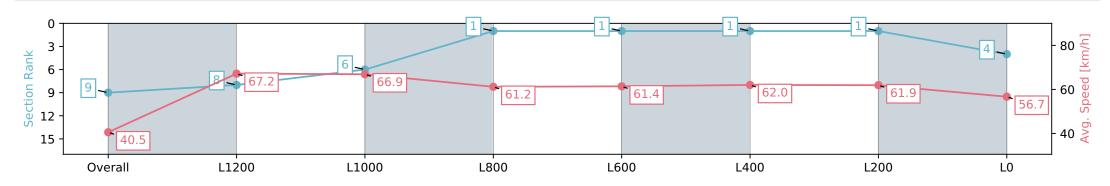
-:--- No data available at this section

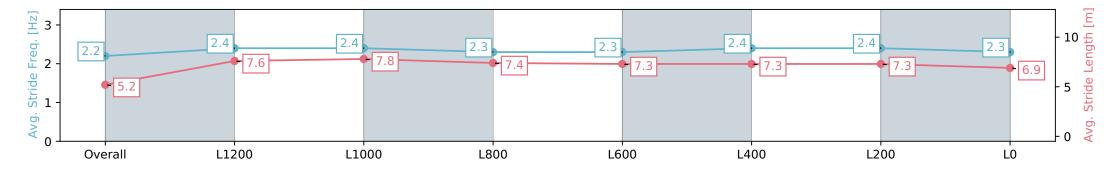
NA No data available



Page 12/18

Horse/Jockey Name Finish Rank Fastest Section Top Speed [km/h] (Section) Race State	Section 9 Section 0:08.92 (Overall) ced [km/h] (Section) 69.4 (L1200)			AUCKLAND THOROUGHBRED SINCE RACING 1874	Race 7: STE	Ikekohe Park NZ - Pro LLA ARTOIS CHAMPION 26 December 2023 - 4:1 Ig: Soft 5, Weather: Overcast	SHIP FINAL - 1500m 4PM	PUKEKOHE
Section	Overall	L1200	L1000	L800	L600	L400	L200	LO
Section Times	1:30.13 [9] (0:08.92)	1:21.21 [8] (0:10.72)	1:10.49 [6] (0:10.77)	0:59.72 [1] (0:11.71)	0:48.01 [1] (0:11.90)	0:36.11 [1] (0:11.74)	0:24.37 [1] (0:11.67)	0:12.70 [4] (0:12.70)
Average Speed [km/h]	40.5	67.2	66.9	61.2	61.4	62.0	61.9	56.7
Top Speed [km/h]	64.6	69.1	69.4	64.3	62.6	64.3	64.0	59.3
Avg. Dist. to Rail [m]	7.9	1.9	0.8	0.9	2.1	3.9	2.9	1.7
Avg. Stride Freq. [Hz]	2.2	2.4	2.4	2.3	2.3	2.4	2.4	2.3
Avg. Stride Length [m]	5.2	7.6	7.8	7.4	7.3	7.3	7.3	6.9





Report Created: Tue 26 December 2023 14:27:19 GMT+11 (Note: Timing is based on positional data)

[] Ranking at each section and finish

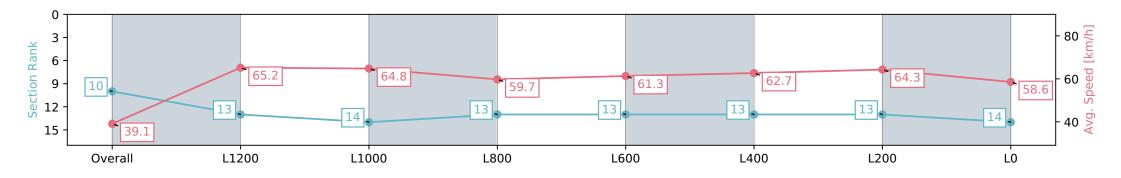
-:--- No data available at this section

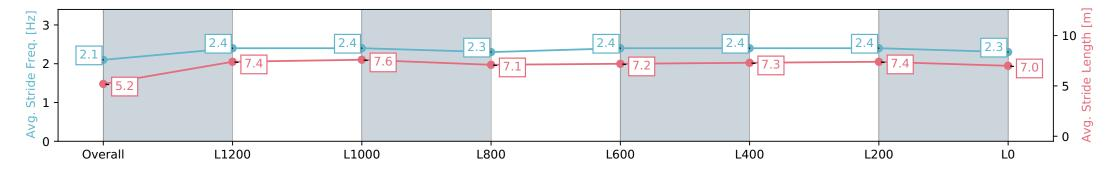
NA No data available



Page 13/18

Horse/Jockey Name Finish Rank Fastest Section Top Speed [km/h] (Section) Race State	ME LIBEREZ 10 0:09.18 (Overall) 67.4 (L1400) Finished			AUCKLAND THOROUGHBRED SINCE RACING 1874	Race 7: STEI	fessional ISHIP FINAL - 1500m 4PM t, Rail Position: True	PUKEKOHE	
Section	Overall	L1200	L1000	L800	L600	L400	L200	LO
Section Times	1:30.28 [10] (0:09.18)	1:21.10 [13] (0:11.08)	1:10.02 [14] (0:11.11)	0:58.91 [13] (0:12.00)	0:46.91 [13] (0:11.81)	0:35.10 [13] (0:11.60)	0:23.50 [13] (0:11.22)	0:12.28 [14] (0:12.28)
Average Speed [km/h]	39.1	65.2	64.8	59.7	61.3	62.7	64.3	58.6
Top Speed [km/h]	61.3	67.4	66.8	62.6	62.9	65.2	65.9	61.6
Avg. Dist. to Rail [m]	3.1	0.4	0.6	0.3	1.0	2.6	4.1	6.5
Avg. Stride Freq. [Hz]	2.1	2.4	2.4	2.3	2.4	2.4	2.4	2.3
Avg. Stride Length [m]	5.2	7.4	7.6	7.1	7.2	7.3	7.4	7.0





Report Created: Tue 26 December 2023 14:27:22 GMT+11 (Note: Timing is based on positional data)

[] Ranking at each section and finish

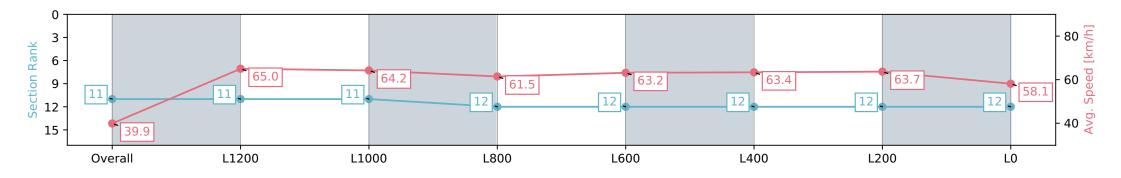
-:--- No data available at this section

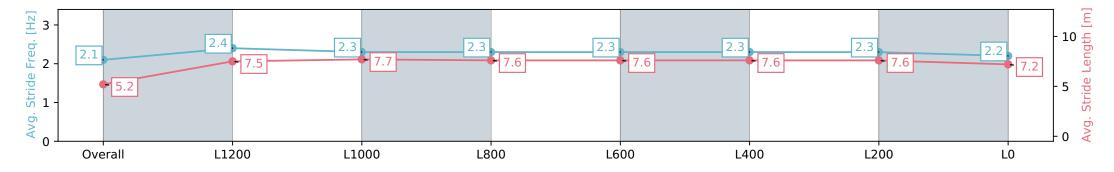
NA No data available



Page 14/18

Horse/Jockey Name Finish Rank Fastest Section Top Speed [km/h] (Section) Race State	MOERAKI 11 0:09.10 (Overall) n) 68.4 (L1400) Finished			AUCKLAND THOROUGHBRED SINCE RACING 1874	Race 7: STEI	fessional ISHIP FINAL - 1500m 4PM t, Rail Position: True	PUKEKOHE	
Section	Overall	L1200	L1000	L800	L600	L400	L200	LO
Section Times	1:30.30 [11] (0:09.10)	1:21.20 [11] (0:11.10)	1:10.10 [11] (0:11.17)	0:58.93 [12] (0:11.93)	0:47.00 [12] (0:11.67)	0:35.33 [12] (0:11.60)	0:23.73 [12] (0:11.30)	0:12.43 [12] (0:12.43)
Average Speed [km/h]	39.9	65.0	64.2	61.5	63.2	63.4	63.7	58.1
Top Speed [km/h]	60.5	68.4	66.4	62.7	64.6	67.0	66.5	60.4
Avg. Dist. to Rail [m]	10.8	1.8	1.6	2.7	4.3	5.8	9.0	11.4
Avg. Stride Freq. [Hz]	2.1	2.4	2.3	2.3	2.3	2.3	2.3	2.2
Avg. Stride Length [m]	5.2	7.5	7.7	7.6	7.6	7.6	7.6	7.2





Report Created: Tue 26 December 2023 14:27:25 GMT+11 (Note: Timing is based on positional data)

[] Ranking at each section and finish

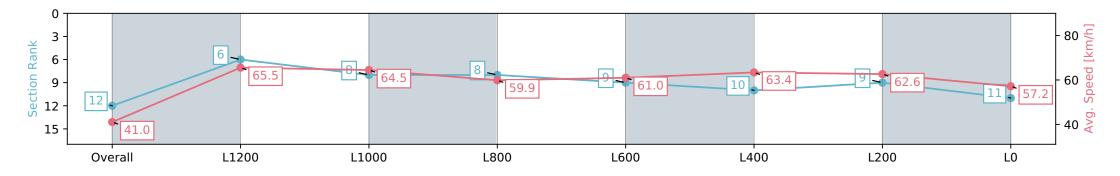
-:--- No data available at this section

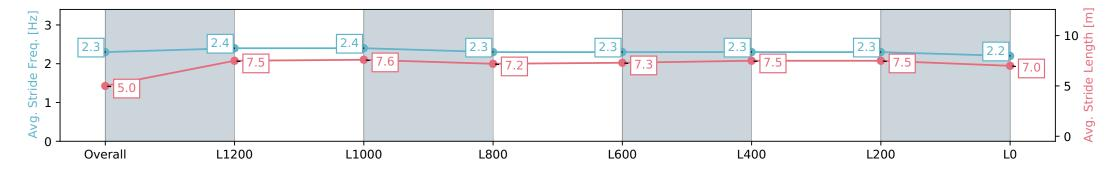
NA No data available



Page 15/18

Horse/Jockey Name Finish Rank Fastest Section Top Speed [km/h] (Section) Race State	BUTTERFIELD120:08.79 (Overall)67.7 (L1200)Finished			AUCKLAND THOROUGHBRED SINCE RACING 1874	THOROUGHBRED				
Section	Overall	L1200	L1000	L800	L600	L400	L200	L0	
Section Times	1:30.32 [12] (0:08.79)	1:21.53 [6] (0:10.99)	1:10.54 [8] (0:11.17)	0:59.37 [8] (0:12.06)	0:47.31 [9] (0:11.86)	0:35.45 [10] (0:11.38)	0:24.07 [9] (0:11.50)	0:12.56 [11] (0:12.56)	
Average Speed [km/h]	41.0	65.5	64.5	59.9	61.0	63.4	62.6	57.2	
Top Speed [km/h]	63.9	67.2	67.7	61.8	62.3	65.0	64.9	60.2	
Avg. Dist. to Rail [m]	0.9	0.6	0.6	0.9	1.0	0.5	0.7	0.7	
Avg. Stride Freq. [Hz]	2.3	2.4	2.4	2.3	2.3	2.3	2.3	2.2	
Avg. Stride Length [m]	5.0	7.5	7.6	7.2	7.3	7.5	7.5	7.0	





Report Created: Tue 26 December 2023 14:27:28 GMT+11 (Note: Timing is based on positional data)

[] Ranking at each section and finish

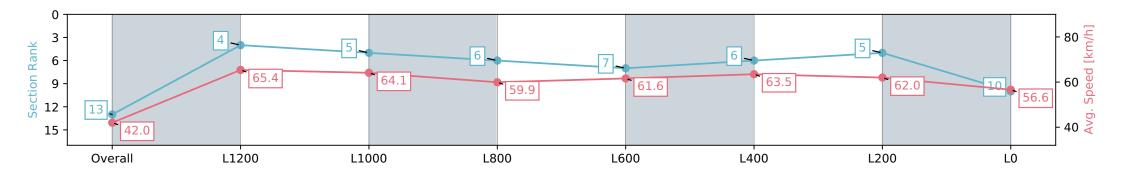
-:--- No data available at this section

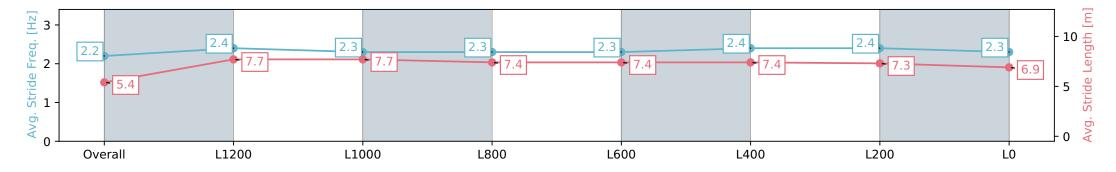
NA No data available



Page 16/18

Horse/Jockey Name Finish Rank Fastest Section Top Speed [km/h] (Section) Race State	LHASA 13 0:08.62 (Overall) n) 67.3 (L1200) Finished			AUCKLAND THOROUGHBRED SINCE RACING 1874	THOROUGHBRED				
Section	Overall	L1200	L1000	L800	L600	L400	L200	L0	
Section Times	1:30.40 [13] (0:08.62)	1:21.78 [4] (0:10.99)	1:10.79 [5] (0:11.25)	0:59.54 [6] (0:12.01)	0:47.53 [7] (0:11.76)	0:35.77 [6] (0:11.46)	0:24.31 [5] (0:11.56)	0:12.74 [10] (0:12.74)	
Average Speed [km/h]	42.0	65.4	64.1	59.9	61.6	63.5	62.0	56.6	
Top Speed [km/h]	63.2	67.2	67.3	62.6	63.6	65.3	65.0	59.4	
Avg. Dist. to Rail [m]	3.6	0.5	1.1	0.5	1.0	2.5	2.8	3.5	
Avg. Stride Freq. [Hz]	2.2	2.4	2.3	2.3	2.3	2.4	2.4	2.3	
Avg. Stride Length [m]	5.4	7.7	7.7	7.4	7.4	7.4	7.3	6.9	





Report Created: Tue 26 December 2023 14:27:31 GMT+11 (Note: Timing is based on positional data)

[] Ranking at each section and finish

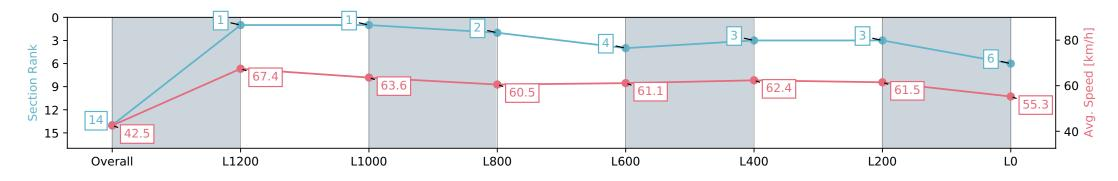
-:--- No data available at this section

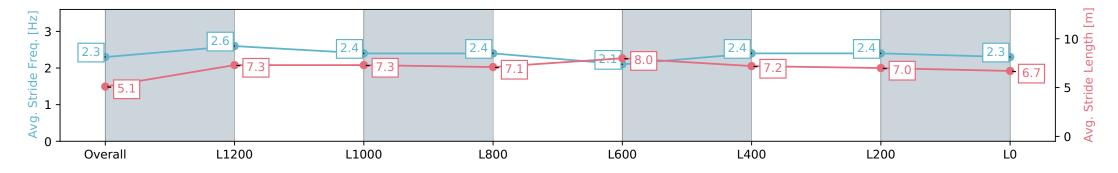
NA No data available



Page 17/18

Horse/Jockey Name Finish Rank Fastest Section Top Speed [km/h] (Section) Race State	GWEN'S DAUGHTER 14 0:08.49 (Overall)) 69.1 (L1400) Finished			AUCKLAND THOROUGHBRED SINCE RACING 1874	THOROUGHBRED				
Section	Overall	L1200	L1000	L800	L600	L400	L200	LO	
Section Times	1:30.55 [14] (0:08.49)	1:22.06 [1] (0:10.71)	1:11.35 [1] (0:11.31)	1:00.04 [2] (0:11.92)	0:48.12 [4] (0:11.84)	0:36.28 [3] (0:11.54)	0:24.74 [3] (0:11.73)	0:13.01 [6] (0:13.01)	
Average Speed [km/h]	42.5	67.4	63.6	60.5	61.1	62.4	61.5	55.3	
Top Speed [km/h]	65.2	69.1	65.9	62.8	61.9	64.5	64.5	58.2	
Avg. Dist. to Rail [m]	13.5	4.0	0.2	0.4	0.6	1.3	3.4	5.1	
Avg. Stride Freq. [Hz]	2.3	2.6	2.4	2.4	2.1	2.4	2.4	2.3	
Avg. Stride Length [m]	5.1	7.3	7.3	7.1	8.0	7.2	7.0	6.7	





Report Created: Tue 26 December 2023 14:27:35 GMT+11 (Note: Timing is based on positional data)

[] Ranking at each section and finish

-:--- No data available at this section

NA No data available



Page 18/18